
This file is available for free download at http://www.iluvmyrx7.com



www.iluvmyrx7.com

Parts Catalog

Mazda RX-7 U.S.A.



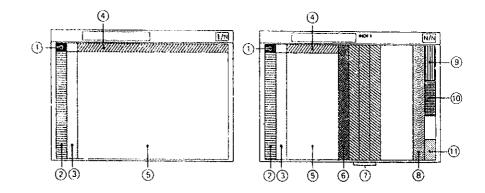
FD333 + -300001~310000

Apr. 95 (FINAL)



LAYOUT OF CONTENTS / DISPOSITION TYPOGRAPHIQUE DE CONTENU / DISPOSICION DEL CONTENIDO / ANORDNUNG DES INHALTS

- The following is a typical example of the layout of contents on Mazda microfiche parts catalog
- Voici un exemple typique de la disposition typographique de contenu dans les microfiches de catalogue des pièces de Mazda.
- El siguiente es un ejemplo típico de la disposición del contenido en una microficha del catálogo de repuestos de Mazda.
- Folgendes ist ein typisches Beispiel der Inhaltsanordnung des Mazda-Mikrofiche Teilekatalogs.



Remark: The items listed under 4 have been deleted from each fiche since Dec. '93

- 1 Layout of contents
 - · Disposition Typographique de Contenu
 - · Disposición del contenido
 - Anordnung des Inhalts
- · Pictorial Index
 - · Index par Schémas
 - Indice Gráfico
 - · Illustrierter Index

· Illustration & Text

- Ilustración y Texto

· Abbildung und Text

· Illustrations et Textes

- · Master Section No. Index
- · Index dos Numéros des Sections Totale
- · Indice del Número de la Sección Maéstra
- · Hauptabschnitssnummer-Index

· index des Numéros des

· Indice del N° de Pieza

- 4 Section No. Index for
 - · Index des Numéros des

 - für die Spatte

· Index: Alphabétique

· Alphabetischer Index

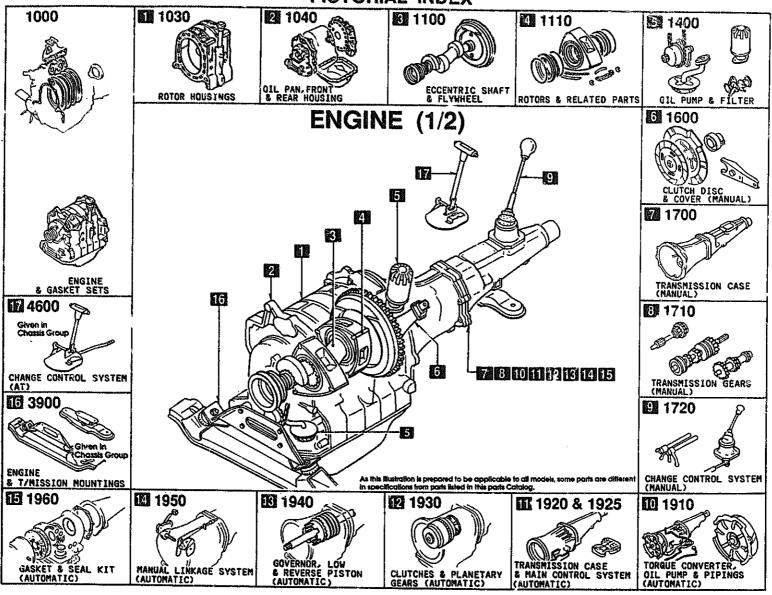
Indice Alfabético

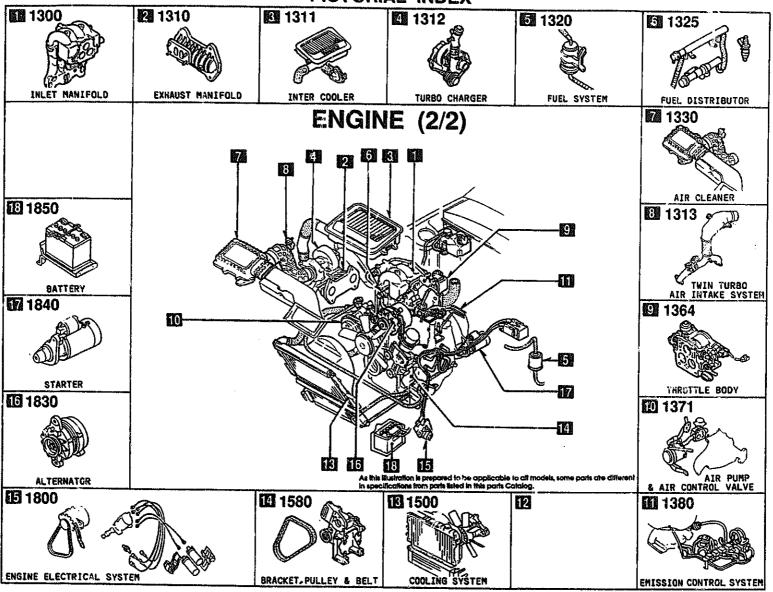
- · Alphabetical Index
 - · Model Identification
 - · Identification des Modèles
 - · Identificación del Modelo
 - · Modell-Kennzeichnung
- · Vehicle Identification

· Telle-Nr.-Index

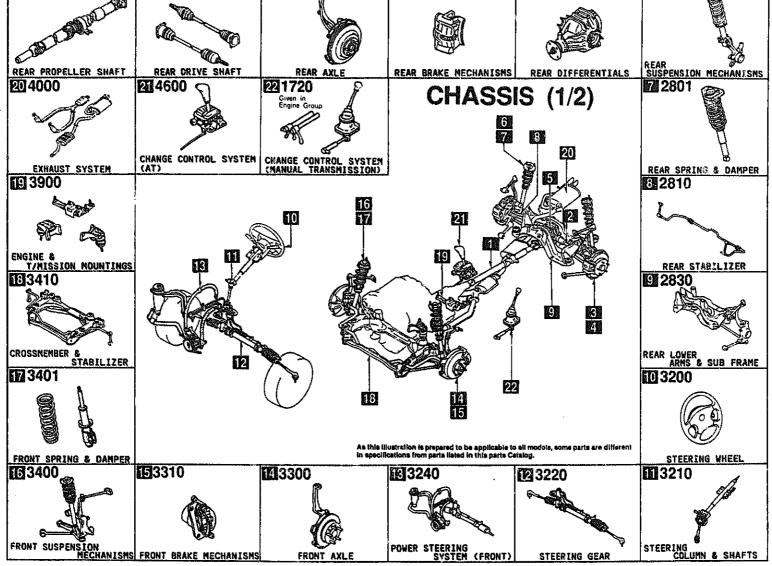
· Part No. Index

- · Système d'Identification de Véhicule
- · Sistema de Identification de Vehiculo
- · Fahrzeug-Identifikations-



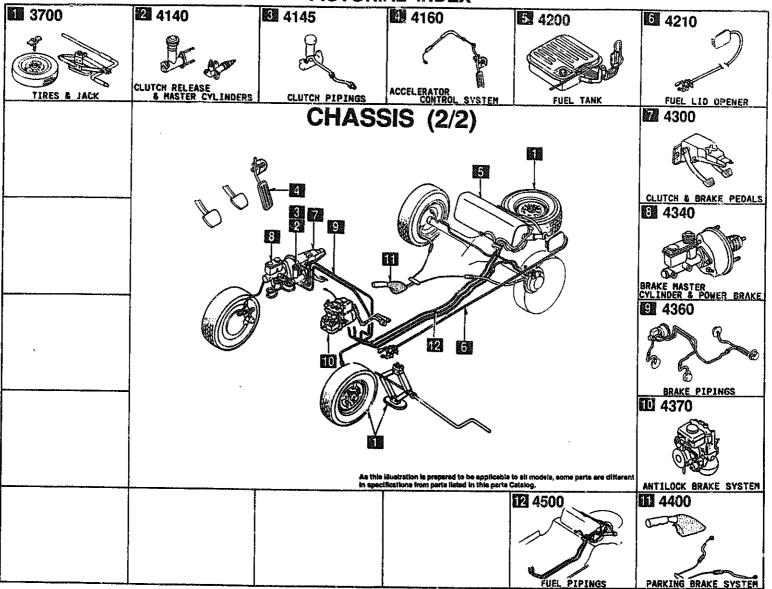


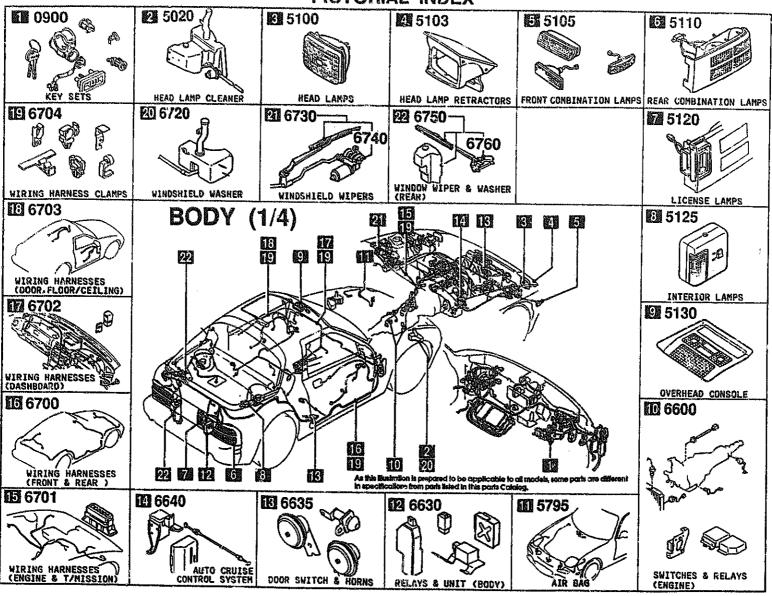
PICTORIAL INDEX 图2600 2610 5 2710 @ 2800 REAR AXLE REAR BRAKE MECHANISMS REAR DIFFERENTIALS 図 2801 CHASSIS (1/2) REAR STABILIZER 9 10 3200 18

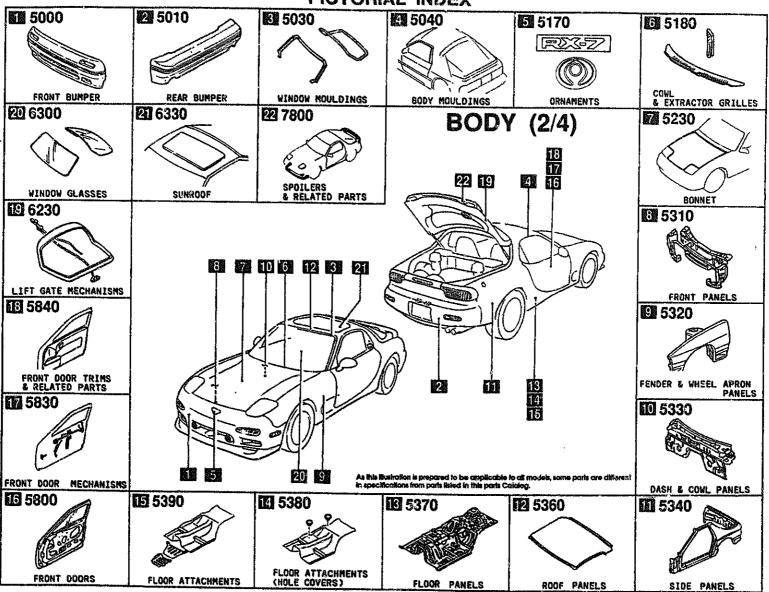


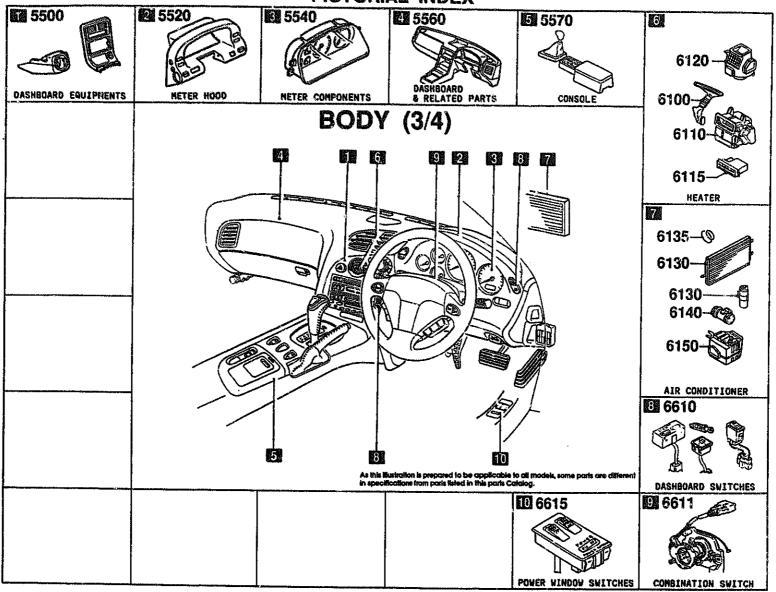
2505

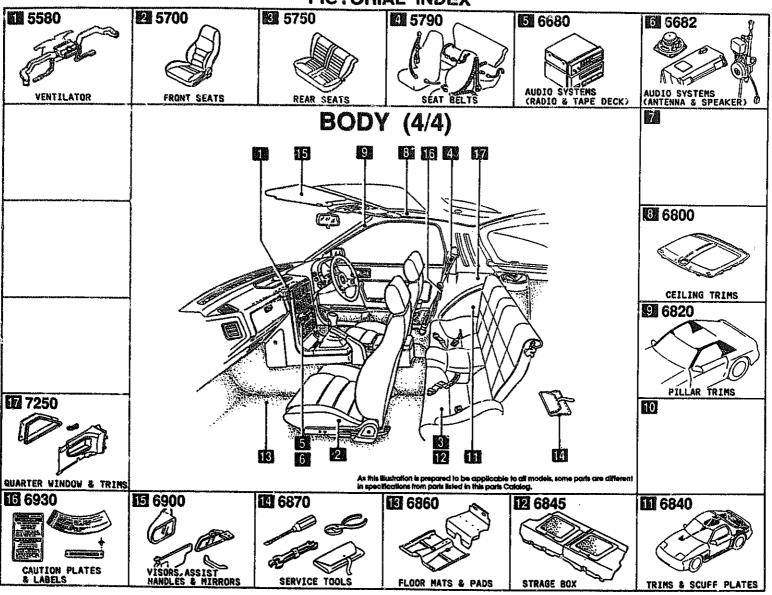
22550











SECTION NAME INDEX (ENGINE)

1.0.115	CEC NO	OPOTRON NAME	r		TION NAME INDEX (ENGINE)			T
	SEC.NO	SECTION NAME	LO NO	SEC.NO		LO.NO	SEC.NO	SECTION NAME
1-003	1000	ENGINE & GASKET SETS	1-F11	1940	GOVERNOR, LOW & REVERSE PISTON	1		
1-003	1030	ROTOR HOUSINGS	1-#11	1950	MANUAL LINKAGE SYSTEM (AUTOMAT]		
1-603	1040	OIL PAN, FRONT & REAR HOUSING			(c)	l		
1-J03	1100	ECCENTRIC SHAFT & FLYWHEEL	1-J11	1960	GASKET & SEAL KIT (AUTOMATIC)			
1-M03	1110	ROTORS & RELATED PARTS				İ		
1-004	1300	INLET MANIFOLD						
1-104	1310	EXHAUST MANIFOLD				ĺ		
1-E04	1311	INTER COOLER				ĺ		
1-F04	1312	TURBO CHARGER				ĺ		
1-604	1313	TWIN TURBO AIR INTAKE SYSTEM				1	İ	
1-104	1320	FUEL SYSTEM				İ		
1-K04	1325	FUEL DISTRIBUTOR						
1-404	1330	AIR CLEANER						
1-005	1364	THROTTLE BODY					i	
1-E05	1571	AIR PUMP & AIR CONTROL VALVE						
1-G05	1380	EMISSION CONTROL SYSTEM						
1-C06	1400	OIL PUMP & FILTER						
1-F06	1500	COOLING SYSTEM	-				ŀ	
1-806	1580	BRACKET, PULLEY & BELT	ļ					
1-C07	1600	CLUTCH DISC & COVER (MANUAL)						
1-E07	1700	TRANSMISSION CASE (MANUAL)	-					
1-107	1710	TRANSHISSION GEARS(HANUAL)		ļ		İ		
1-009	1720	CHANGE CONTROL SYSTEM (MANUAL)						
1-E08	1800	ENGINE ELECTRICAL SYSTEM						
1-H08	1830	ALTERNATOR						
1-J08	1840	STARTER (HT)		į				
1-L08	1840 A	STARTER (AT)						
1-N08	1850	BATTERY]	ĺ				
1-009	1910	TORQUE CONVERTER, OIL PUMP & PI PINGS (AUTOMATIC)						
1-409	1920	TRANSMISSION CASE & MAIN CONTR OL SYSTEM (AUTOMATIC)						į
1-109	1925	CONTROL VALVE (AUTOMATIC)	ļ					
1-J10	1930	CLUTCHES & PLANETARY GEARS (AU TOMATIC)						

CATLOG-NO= AUFA05-03

DATE: 1995-03

PAGE. 1

SECTION NAME INDEX (CHASSIS)

LO.NO	SEC.NO	SECTION NAME	LO.NO	SEC.NO	SECT	ION NAME	 L0.N0	SEC.NO	SECTION NAME
S-C03	2565	REAR PROPELLER SHAFT	S-E08	4600	CHANGE CONTR	ÖL SYSTEM	 		
2-003	2550	CEAR DRIVE SHAFT	İ	İ	(TA)		j		
S-E02	2600	REAR AXLE					1		
5-G03	2610	REAR BRAKE MECHANISHS		!			Ì		
5-703	2710	REAR DIFFERENTIALS							
S-N03	2800	REAR SUSPENSION MECHANISMS					l		
2-C04	2801	REAR SPRING & DAMPER							
2-004	2810	REAR STABILIZER							
5-E04	2830	REAR LOWER ARMS & SUB FRAME					ļ		
2-H04	3200	STEERING WHEEL							
2-104	3210	STEERING COLUMN & SHAFTS					•		
2-104	3550	STEERING GEAR							
2-L04	3240	POWER STEERING SYSTEM							
2-M04	3300	FRONT AXLE							
2-104	3310	FRONT BRAKE MECHANISMS							1
2-C05	3400	FRONT SUSPENSION MECHANISMS		Ì				i	
5-E02	3401	FRONT SPRING & DAMPER						İ	
2-F05	3410	CROSSMEMBER & STABILIZER							
2-605	3700	TIRES _ JACK						ļ	
5-C06	3900	ENGINE & T/MISSION MOUNTINGS		į			i		i i
2-D06	4000	EXHAUST SYSTEM		į					
S-606	4140	CLUTCH RELEASE & MASTER CYLIND ERS (MANUAL TRANSMISSION)	ŀ	į					
2-106	4145	CLUTCH PIPINGS (HANUAL TRANSMI SSION)							
S-106	4160	ACCELERATOR CONTROL SYSTEM	İ	1				1	:
5-K06	4200	FUEL TANK		}					
2-C07	4210	FUEL LID OPENER		ļ					
2-007	4300	CLUTCH & BRAKE PEDALS (MANUAL TRANSHISSION)		Ì					
2-F07	4306A	BRAKE PEDALS (AUTOMAT RANSM ISSION)							
2-667	4340	BRAKE MASTER CYLINDER & POWER BRAKE		ľ			j	ļ	;
2-107	4360	BRAKE PIPINGS		•			1	į	•
2-L07	4370	ANTILOCK BRAKE SYSTEM						ļ	
2-N07	4400	PARKING BRAKE SYSTEM					ŀ	į	
2-008	4500	FUEL PIPINGS	ŀ	- 1				ļ	
<u> </u>									

CATLOG-NO= AUFA05-03

DATE. 1995-03

PAGE. 2

SECTION NAME INDEX (B)	וואססו
------------------------	--------

LO.NO	SEC.NO	SECTION NAME	LO.NO	SEC. NO	TION NAME INDEX (BODY)			
S-C10	0900	KEY SETS	3-C03	5795	SECTION NAME	LO.NO	SEC. NO	SECTION NAME
2-E10	5000	FRONT BUMPER	3-D03	5800	FRONT DOORS	3-E08	6702	WIRING HARNESSES(DASHBOARD)
S-H10	5010	REAR BUNPER	3-G03	5830	FRONT DOOR MECHANISMS	3-G08	6703	WIRING HARNESSES(DDOR, FLOOR/CE
2-J10	5020	HEAD LAMP CLEANER	3-J03	5840	ERONT DOOR TRINS & RELATED PAR	3-468	6704	WIRING HARNESS CLAMPS
l	j	(SUN ROOF)			TS RELATED TAN	3-108	6720	WINDSHIELD WASHER
5-F10	5030	WINDOW MOULDINGS	3-C04	6300	HEATER	3-K0B	6730	WINDSHIELD WIPERS
5-M10	5040	BODA WONTDINGS	3-D04	6110	HEATER UNIT COMPONENTS	3-408	6740	WIPER MOTOR COMPONENTS(FRONT)
]2-N10	5100	HEAD LAMPS	3-E04	6115	HEATER CONTROLS COMPONENTS	3-N08	6750	WINDOW WIPER & WASHER (REAR)
5-011	5103	HEAD LAMP RETRACTORS	3-F04	6120	HEATER BLOWER COMPONENTS	3-609	6760	WINDOW WIPER HOTOR COMPONENTS
2-F11	5105	FRONT COMBINATION LAMPS	3-604	6130	AIR CONDITIONER (DENSO MAKE)	3-F09	6800	(REAR)
S-K11	5110	REAR COMBINATION LAMPS	3-104	6130A	AIR CONDITIONER	· I		CEILING TRIMS
5-015	5120	LICENSE LAMPS		0100	(MANA MAKE)	3-G09	6820	PILLAR TRIMS
2-E15	5125	INTERIOR LAMPS	3-M04	6135	O RING SET, PIPING	3-H09	6840	TRIMS & SCUFF PLATES
2-F12	5130	OVERHEAD CONSOLE	3-N04	6140	COMPRESSOR COMPONENTS (AIR CON DITIONER)	3-109	6845	STRAGE BOX
	5170	ORNAMENTS			(DENSO MÁKE)	3-M09	6860	FLOOR MATS & PADS
15-H15	5180	COWL & EXTRACTOR GRILLES	3-D05	6140A	COMPRESSOR COMPONENTS (AIR CON	3-D10	6870	SERVICE TOOLS
S-115	5230	BONNET			DITIONER) (Mana Make)	3-E10	6900	VISORS, ASSIST HANDLES & MIPROR
5-F15	5310	FRONT PANELS	3-F05	6150	COOLING UNIT (AIR CONDITIONER)	3-H10	6930	CAUTION PLATES & LABELS
S-W15		FENDER & WHEEL APRON PANELS	3-G05	6150A	COOLING UNIT (AIR CONDITIONER)	3~J10	7250	QUARTER WINDOW & TRIMS
2-D15	ì	DASH & COWL PANELS			(MANA MAKE)	3-L10	7800	SPOILERS & RELATED PARTS
S-E13	5340	SIDE PANELS	3-105	6230	LIFT GATE MECHANISMS			
2-113	5360	ROOF PANELS (W/O SUN ROOF)	3-L05	6300	WINDOW GLASSES	ł		
2-J13	5360 A	ROOF PANELS	3-M05	6338	SUNROOF	ļ	ŀ	
		(SUN ROOF)	3-F06	6600	SWITCHES & RELAYS (ENGINE)	i		
		FLOOR PANELS	3-106	6610	DASHBOARD SWITCHES			
2-H13	5380	FLOOR ATTACHMENTS (HOLE COVERS	3-K06	6611	COMBINATION SWITCH]		
2-614	5390	FLOOR ATTACHMENTS	3-L06	6615	POWER WINDOW SWITCHES	- 1	1	
2-C15		DASHBOARD EQUIPMENTS	3-H06	6630	RELAYS & UNIT (BODY)	ĺ		
2-D15		METER HOOD	3-C07	6635	DOOR SWITCH & HORNS			
2-E15	5540	METER COMPONENTS	3-007	6640	AUTO CRUISE CONTROL SYSTEM]	
2-G15	ŀ	DASHBOARD & RELATED PARTS	3-E07	6680	AUDIO SYSTEMS (RADIO & TAPE DE		İ	
2-K15		CONSOLE	3-G07	6682.	AUDIO SYSTEMS (ANTENNA & SPEAK	İ	İ	
2-N15	5580	VENTILATOR		-702.	ER)			
Z-C16			3-K07	6700	WIRING HARNESSES(FRONT & REAR			
2-416		CEAT 25.50	3-C08	6701	WIRING HARNESSES(ENGINE & T/MI SSION)			

CATLOG-NO= AUFA05-03

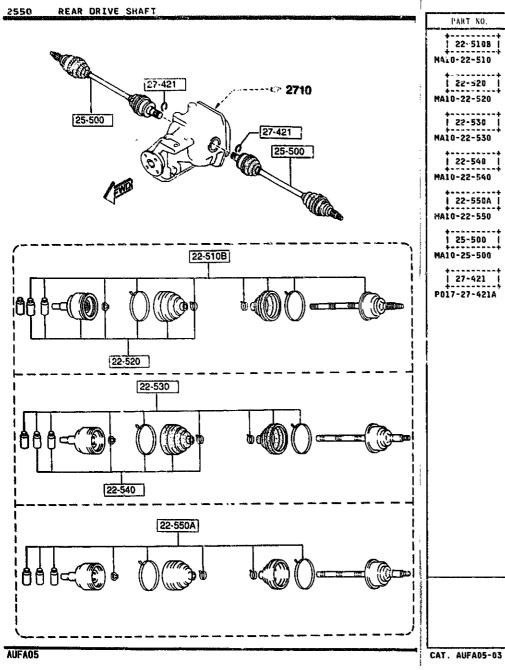
DATE. 1995-03

PAGE. 3

99971-1000	25-123
25-100A	

PART NO.	aty	MODEL/RESTRICTION	MODELZRESTRICTION	MODELZRESIRICTION	FROM-10
+	<u> </u>		400.12711.01011.1101	WOLLY BEST INTO LITTA	summall,
25-100A		SHAFT, PROPELLER			i
PF03-25-100		(MT)			
PF04-25-100	1	(AT)			
25-123		DOLT			
P011-25-123	4				
*					
25-124		NUT			1
1368-25-124	4				
] ;	
					-
					1
					ŀ
					ļ
				İ	
		L	<u> </u>	<u> </u>	J

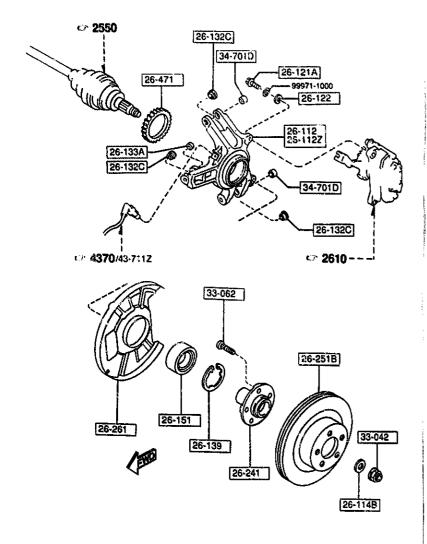
CAT. AUFA05-03



PART NO.	QTY	MODEL/RESTRICTION	MODEL/RESTRICTION	MODEL/RESTRICTION	FROM- 10
22-5108 MAIO-22-510	2	JOINT SET, OUTER			
22-520 MA10-22-520	2	JOINT SET, INNER			
1 22-530 NA10-22-530	2	BOOT SET,OUTER JOINT			
22-540 MA10-22-540	2	BOOT SET,INNER JOINT			
1 22-550A MA10-22-550	2	CLIP SET, DRIVE SHAFT			
1 25-500 MA10-25-500	2	SHAFT, DRIVE			
27-421 P017-27-421A	2	CLIP			

1995-03

2-D 3



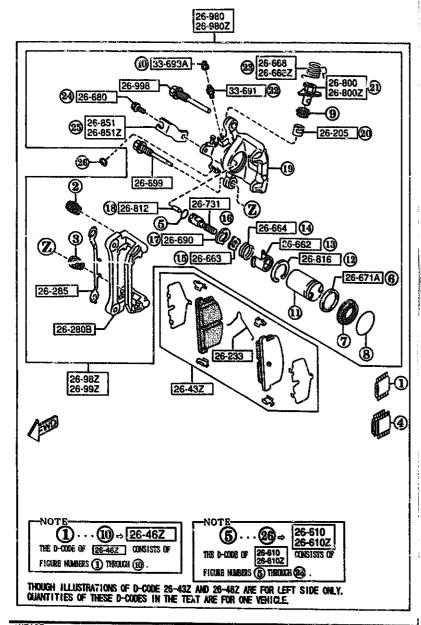
PART NO.	оту	MODEL/RESTRICTION	MODEL/RESTRICTION	HOTEL INTO THE COMMON	
26-112 FD01-26-112	<u>.</u>	HUBCR),SUPPORT	MODELARESTRICTION	MODEL/RESTRICTION	FROM-TO
26-112Z FD01-26-122		HUB(L),SUPPORT			
26-114B J001-26-114	2	WASHER, PLAIN			
26-121A FB01-26-121A	4	BOLT,REAR BRAKE	į		
26-122 F801-26-122	4	WASHER, PLAIN-REAR BR AKE			
26-132C FD01-26-132A	6	WASHER, SLEEVE-REAR B RAKE			
26-133A FD01-26-133B	2	SLEEVE			
J001-26-139A		RING, RETAINING			
J001-26-151	2				
26-241 FD04-26-241	2				
26-2510 FD01-26-25X	2				
26-261 FD01-26-261 26-471	2	COVER, DUST	ļ		
FD04-26-471	2	is. I			
LAG1-33-042B	2	i I			

CAT. AUFA05-03

< ₽ 2550	26-132C
26-471	34-701D 26-121A 99971-1000 26-122
26-133A	26-112 26-1127
26-132C	34-701D
GP 4370/43-711Z	26-132C
	33-062
	33-062 26-251B
26-261	26-251B 35-042
26-261	26 251B

PART NO.	GTY	MODEL/RESTRICTION	MODEL/RESTRICTION	WODEL/RESTRICTION	Fig04-TO
23-062 8455-33-062		BOLT, HUB			
34-701D FD01-34-701B	4	SLEEVE			
					:

CAT. AUFA05-03



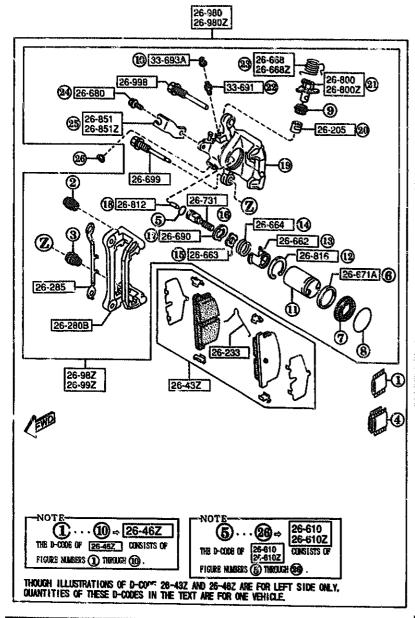
PART NO.	OTY	MODEL/RESTRICTION	MODEL/RESTRICTION	MODEL/RESTRICTION	FROM-TO
1 25-205 H001-26-263	ě	BEARING			
26-233 Fu01-26-233	2	SPRING'V',REAR BRAKE			
26-2808 FD01-26-281	2	SUPPORT, MOUNTING			
26-285 FD01-26-285A	2	PLATE, GUARD-CALIPER BRAKE			
1 26-43Z 1 ++ FDY1-26-43Z	1	PAD SET,RR CALIPER NON ASBESTOS			
26-46Z 26-46Z FDY1-26-46Z	1	SEAL & BOOT SET, CAL.			
26-610 26-61X	1	BODY & PISTON(R), CAL IPER			
FD01-26-71X	1	BGDY & PISTON(L),CAL IPER			
1 26-662 1 #462-26-662	2	COVER, CASE			
26-663 B462-26-663	2	WASHER, SPRING			
26-664 ! B462-26-664	2	SPRING	·		
1 26-668 FD01-26-668	1	SPRING(R),LEVER			
26-668Z FD01-26-669	1	SPRING(L),LEVER	,		
26-671A		SEAL, PISTON			

CAT. AUFA05-03

m4 .						
	PART NO.	017	MODEL/RESTRICTION	MODEL/RESTRICTION	MODELZRESTRICTION	FROM-TO
	CONT*D 3293-26-671	2				
	26-680 FA18-26-680	2	BOLT			
	1 26-690 B462-26-694	2	STOPPER, CALIPER-RR			
:	26-699 D01-26-699	2	PIN,LOCK			
1	1 26-731 FD01-26-731	2	SPINDLE, ADJUSTER		·	
	1 26-800 FD01-26-800	1	LEVER(R),OPERATING			
and displaying a room of the	26-800Z 26-810	1	LEVER(L),OPERATING			
Annual and particular and annual and annual	26-812 126-812	2	LINK, CONNECTING			
	26-816 26-816 0J25-26-816	2	RING, SNAP-RR CALIPER			
	26-851 FD01-26-851	1	BRACKET(R),CABLE			
	26-851Z FD63-26-861	1	BRACKET(L),CABLE			
	26-98Z FD01-26-98Z	1	CALIPER(R), PADLESS: R R			
	26-980 FD01-26-980A	1	CALIPER(R),RR BRAKE			
	26-980Z 26-990A	1	CALIPER(L),RR BRAKE			
1						
						i

26-980 26-96CZ
(B) 26-660 26-660 26-660 27-6-600 27-6-
THE D-CODE OF REGLES TO THE D-CODE OF REGLES OF THE D-CODE OF REGLES OF THE D-CODE OF REGLES OF THE D-CODE OF REGLES OF THE D-CODE OF REGLES OF THE D-CODE OF REGLES OF THE D-CODE OF REGLES OF THE TEXT ARE FOR LEFT SIDE ONLY.

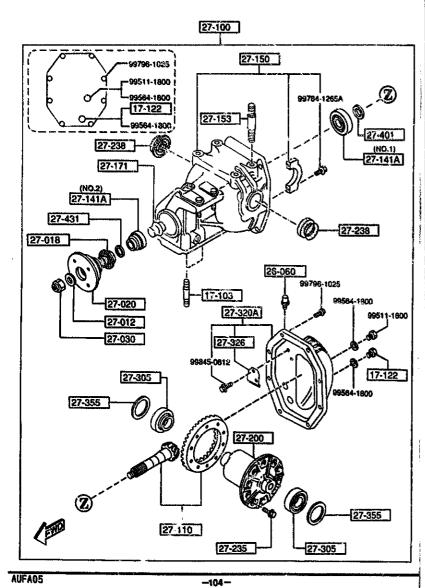
CAT. AUFA05-03



90	PART NO.	QTY	MODEL/RESTRICTION	MODEL/RESTRICTION	HENCY MEDTLE OF CON	Chak Ta
	i 26-992 FD01-26-992		CALIPERCLI, PADLESS-R		MODEL/RESTRICTION	FROM-TO
1 1 1 1 1 1 1 1 1 1 1 1 1 1 1 1 1 1 1 1	26-998 i FD01-26-998	2	PIN,GUIDE			
;	33-691 0233-33-691	2	SCREW, BLEEDER			
ì	33-693A 1316-33-693	z	CAP, BLEEDER SCREW			
1						
- ve - vesking-kanana (mekanana kanana						
1				;		
1 2 3 4 4	ş					
		!				
*						

AUFAQ5

CAT. AUFADS-03



PART NO.	QTY	MODEL/RESTRICTION	MODEL/RESTRICTION	MODEL/RESTRICTION	FROM-TO
17-103 R526-17-103	2	BOLT			
17-122 0810-17-121	1	PLUG, MAGNET			
26-060 26-060 0750-26-060	1	BREATHER			
27-012 0233-27-012	1	WASHER			
27-018 R001-27-165	1	SEAL, OIL			
27-020 P044-27-120B	ì	FLANGE, COMPANION			ļ
P345-27-120A		NUT, LOCK			
27-100 t R008-27-100C		DRIVING & DIFF.			
27-110 I		OEAR SET, FINAL			
PU61-27-110 P062-27-110		R=4.100 (MT) R=3.909 (AT)			
27-141A R001-27-210		BEARING,PINION (ILLUST. NO.1)			[
0604-27-220		(ILLUST. NO.2) CARRIER, DIFFERENTIAL			
R005-27-150		BOLT			
R003-27-153	4				<u> </u>

CAT. AUFA05-03

99796-1025 99511-1800 99564-1800 27-1238 27-141A 27-141A 27-141A 27-141A 27-141A 27-141A 27-141A 27-141A 27-141A 27-141A 27-141A 27-141A 27-141A 27-141A 27-141A 27-141A 27-141A 27-235 27-325	27-100
99584-1800 27-131 27-101 27-326 39864-1800 27-325 39864-1800 27-325 39864-1800 27-355	99796-1025
27-355 27-355 27-110 27-355 27-110 27-355 27-355 27-355 27-355 27-355 27-355 27-355 27-355 27-355 27-355 27-355 27-355 27-355 27-355 27-355	99784-1265A
27-238 (NO.1) (NO.2) (27-141A) (NO.2) (NO.2) (27-141A) (NO.2) (NO	07 mesa 1800 [27-153]
(NO.2) 27-141A 27-018 27-020 27-020 27-030 27-320A	(NO.1) [27-238]
27-018 27-018 27-020 27	(NO.2)
27-018 27-020 27-012 27-012 27-030 27-355 27-305 27-305 27-305 27-305 27-305 27-305 27-305 27-305 27-305	
27-020 27-020 27-012 27-030 27-326 27-355 27-355 27-355 27-355	1 (4)\(\) \(\) \(\) \(\) \(\) \(\) \(\) \
27-020 27-012 27-012 27-305 99845-0612 27-305 27-305 27-305 27-305 27-305 27-355 27-355	26-060
27-030 27-326 99845-0612 27-355 27-110 27-355 27-355	27-020 27-320A 99511-1800
99845-0612 27-305 27-355 27-110 17-122 17-122 17-122 17-355	27-030
27-355 27-110 27-355	99845/0612
27-200	99584-1800
27-110 27-110	27-200
27-110	
27-110	
<u>[27-235]</u> <u>[27-305]</u>	27-355
	27-235 27-305

-104-

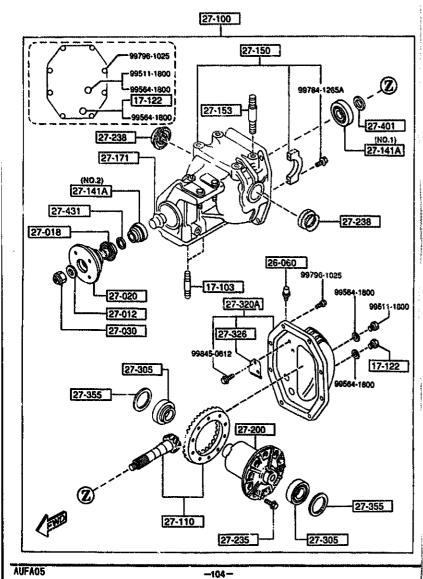
PART NO.	YTO	MODEL/RESTRICTION	MODEL/RESTRICTION	MODEL/RESIRICTION	FROM-TO
27-171 P304-27-171	1	PIECE, DISTANCE			
27-200 P099-27-200E	1	DIFFERENTIAL (MT)			
R008-27-200B		BOLT, RING GEAR			
8051-27-235 8051-27-236		D=10MM D-10.2MM			
27-238 P043-27-238	2	SEAL,OIL			
27-305 0118-27-350A	2	BEARING			
1 27-320A 1 R005-27-320	1	COVER, REAR			
1 27-326 M005-27-326A	1	PLATE, BAFFLE			
27-355 R001-27-355	2	SHIM, ADJUST T=5.5MM			
R001-27-356	2	T=5.75MM			
R001-27-357	2	T=5.6MM			
R001-27-358	2	T=5.65MM]		
R001-27-359	2	T=5.7MM			
R001-27-361	2	T=5.8MM			
R001-27-362	Z	T=5.85MM			
R001-27-363	2	T=5.9MM			
R001-27-364		T=5.95MM			<u> </u>

CAT. AUFA05-03

27-100
99796-1025
99511-1800 99584-1800 177-122
99564-1800, [27-153] [27-238] [NO.1)
27-141A
(NO.2) 27-141A
27-431 27-018 27-238
27-018 26-060 99798-1025
27-020 27-320A 99584-1800 99511-1800
<u>27-030</u> <u>27-326</u>
99845 0612 17-122
27-355
27-200
2 27.355
27-110 27-235 27-235
AUFA05 —104—

PART NO. QT	Y MODEL/RESTRICTION	MODEL/RESTRICTION	MODEL/RESTRICTION	FROM-TO
CONT'D	2	<u>.</u> 1		
R001-27-365	TP6MM			
R001-27-366	7=6.05MM			
R001-27-367	7=6.1MM		}	
R001-27-368	T=6.15HM			
R001-27-369	T=6.2MM			
R001-27-371	T=6.25MM	<u> </u>		
R001-27-372	T=6.3MM			
R001-27-375	T=6.35MM			
R001-27-574	T=6.4MM		!	
R001-27-375	T=6.5MM			
27-401	SPACER			
R001-27-401	T=3.47MM			
R001-27-402	T=3.08MM			
R001-27-403	T=3.11MM			
2001-27-404	Tu3.14MM			
R001-27-405	1 T=3.17MM			
R001-27-406	1 T=3.2MM			
R001-27-407	T#3.23MM			
R001-27-408	1 T=3.26MM			
R001-27-409	1 T=3.29MM			
R001-27-411	1 T=3.32MM			
R001-27-412	1 T=3.35MM			

CAT. AUFA05-03



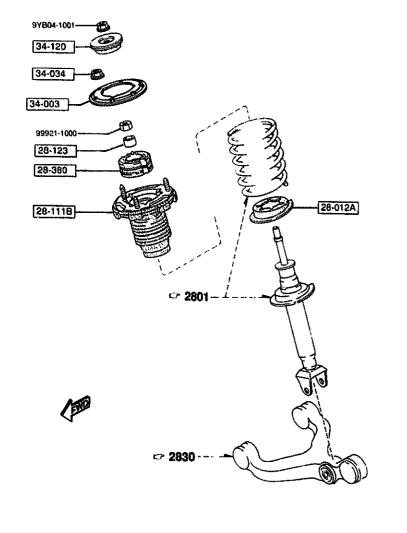
						
İ	PART NO.	OTY	NODEL/RESTRICTION	MODEL/RESTRICTION	MODELZRESTRICTION	FRUM-TO
l	COMT TD ROOL-27-413	1	T=3.38MM			
I	R001-27-414		T=3.41NM			
I		1				Ì
	RG01-27-415	1	T=3.44MM			
	1 27-431		SPACER			
	PA01-27-431	1				
		_				
The state of the s						
CONTRACTOR OF THE PARTY OF THE						
2000						
9						
			İ			
					1	
			1			
					<u> </u>	<u> </u>
						!

1995-03

and the second second

CAT. AUFA05-03

2-M 3

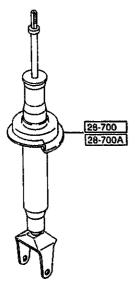


	11.10.20.20.20.20.20.20.20.20.20.20.20.20.20	MAIN A ADECEMENTAL	NOW A COURT OF LOT	MAINTENANCE CONTRACTOR	I
	PART NO. QTY	MODELZRESTRICTION	MODELZRESTRICTION	MODEL/RESTRICTION	FROM-TO
	28-012A	SHEET, RUBBER			
	FD01-28-012 2				
i	28-1118	STOPPER, BUMP			
	FD15-28-110A 2	!			
	+	 			
	28-123	SPACER			
	FD01-0" 123A 2				
	1 28-380	RUBBER, MOUNTING			
1	FD15-28-380A 2				ĺ
-	34-003	SHEET, FRT DAMPER			
-	FD01-34-003 2				
	34-034	NUT, FLANGE			
	* +				-4501
į	AN(H380-34-034A)				
Ì	*H380-34-034A 6				4501-
l	34-120	STOPPER	İ		}
l	FD01-34-120 2		į		
I					
ļ					
i					}
ļ					
1					
and the same					
1	4501 FD333*-30	3636		<u></u>	1
1	4307 1 2300 x 30				
-					
)	1				

ALFA05

CAT. AUFA05-03





PÄRT NO.	QTY	MODEL/RESTRICTION	MODEL/RESTRICTION	MODEL/RESTRICTION	FROM-TO
28-010A 28-011B	2	SPRING, COIL-REAR			
28-700		DAMPER, REAR			
FD15-28-700A	2	(NOR.SUSP)			
1 28-700A I		DAMPER(R),REAR			
FD16-28-700A	2	(IN SPITE OF (R),THI S PART IS APPLICABLE TO BOTH RHALH SIDE)			
		(HARD SUSP)			
		!			
			:		
					,
		ļ			
				<u> </u>	L



CAT. AUFA05-03

28-170B	
(a)	
all the same	28-101
	[28-101]
99940 1001	
28-102	1
28-155	99940-1001
99786-0820	A TO TO
	E 3
	ξ λ
	E 1
^	28-1808
	20-1808
	•
	39-037
	☞ 2830

-112-

•	PART NO.	QTY	MODEL/RESTRICTION	MODEL/RESTRICTION	MODEL/RESTRICTION	FROM-TO
	28-101 FD15-28-151A	1	S:ABILIZER,RR			
	28-102 FD15-28-156A	2	BUSH, STABILIZER-RR			
	28-155 FD01-28-155A	2	PLATE, STABILIZER-RR			
	28-1708 FD01-28-170B	1	LINK,CONTROL-STAB			
	28-1808 28-1808 FD01-28-1808	1	LINK, CONTROL			
	39-037 B001-39-037B	2	NUT			
1.						
adecides in						

CAT. AUFA05-03

2830 REAR LOWER ARMS & S	SUB FRAME
28-800 34-610 34-091 A	34-091 (28-890E) 39-730A 28-116
99958-1226	28-116 222 28-664
2710 34-222 28-240	34-473A 39-037 (NO.2) 28-42Y 28-457 28-230 28-458 28-458 28-458
28-8C0 28-8C0 28-8C0 (NO.1) 28-710 28-230 99574-3800	28-114A 34-222 2600/26-112Z- 28-116 28-114A Y) 28-461
28-500B 26-132C 28-312 39-037	26-250 9YA02-1006 28-460 28-300A 26-230 99574-3800
AUFA05	-114-

} .						
۱	PART NO.	QTY	MODEL/RESTRICTION	MODEL/RESTRICTION	MODEL/RESTRICTION	FROM- TO
	26-132C FDC1-26-132A	2	WASHER, SLEEVE-REAR B RAKE			
	26-230 FD01-26-220		BALL, PILLOW-RR LOWER ARM (ILLUST. NO.1)			
İ	FD01-26-230	2	(ILLUST. NO.2)			
	\$26-250 \$501-26-250	12	RUBBER, SEAL-RR LOWER ARM			
	28-114A FD01-28-114	4	BOLT			
	28-116 j FD01-28-116	8	BOLT			
	28-2A0 28-2A0 FD01-28-2A0B	2	ARM,UPPER-REAR			
	1 28-300A 1 FD01-28-300B	2	ARM, LOWER-REAR			
	28-312 28-312	2	BOLT'A',LINK			
	28-42Y FD01-28-42Y	2	BUSH, PILLOW BALL			
	1 28-450B FD01-28-450B	2	LINK, TOE CONTROL			
	28-457 FD01-28-457	2	BOLT			
	28-458 1 FD01-28-458	2	NUT			
	28-460 FD01-28-460	2	BUSHING, LOWER ARM			
				· · · · · · · · · · · · · · · · · · ·		
۱						

1995-83

2432

CAT. AUFA05-03

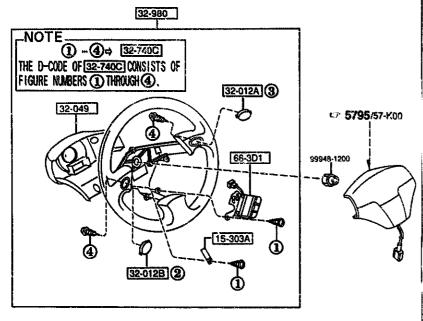
-114-

AUFA05

1

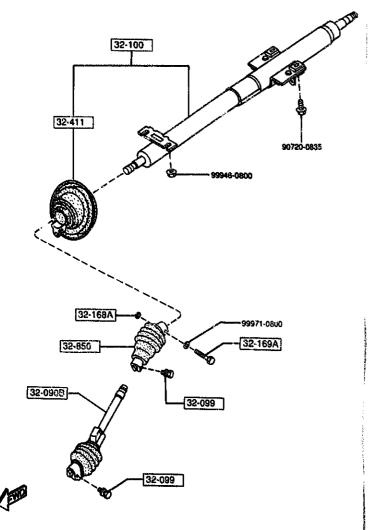
28-800 34-091 43-607 2 CLIP 0509-45-607 2 28-890E 39-730A	ODEL/RESTRICTION MODEL/RESTRICTION FROM-TO P.RR BRAKE PIPE
2710 34-222 38-300 28-450 34-222 28-116 34-222 28-500 34-222 28-500 28-500 28-450 28-4	
	1995-03





	TY MODEL/RESTRICTION	MODEL/RESTRICTION	MODEL/RESTRICTION	FROM-TO
15-303A	CLIP			
2667-15-303A	2			
1 32-012A	BUTTON(R),HORN			
FD01-32-81X	1			
4				
32-012B	BUTTON(L),HORN			Ì
F901-32-810	1			
32-049	COVER, WHEEL CORE			
FD01-32-049	1 (NOR.SUSP)			
FD03-32-049	1 (HARD SUSP)			
32-740C I	PARTS SET,ST. WHEEL			
FD01-32-750	1			
+	BACK CYCROTAIS INCC.			
32-980 +	BOSS, STEERING WHEEL			-390
A (FD01-32-980E)	•			-390
FD03-32-980D A (FD03-32-980E)	1			-390
FD01-32-980E	I (NOR.SUSP)			3903-
FD03-32-980E	1 (HARD SUSP)			3903-
††	SWITCH, AUTOCRUISE			
+	1 (NOR.SUSP)		}	
				<u> </u>
3903 FD333*-	300440			

CAT. AUFA05-03



ĺ			·			
CI.	PART NO.	UTY	MODEL/RESTRICTION	MODEL/RESTRICTION	MODEL/RESTRICTION	FROM-TO
	32-090B 501-32-090A	1	SHAFT;INTERMED.			
	32-099 32-099	2	BOLT, SHAFT			
	32-100 52-100 FD15-32-100	ı	SHAFT, ENGY. ABSOPBER			
	32-168A 5801-32-168	1	WASHER,STOP			
	32-169A 3001-32-169A	1	BOLT			
	1 32-411 FD15-32-411	1	COVER, DUST			
	32-850 7015-32-850	1	JOINT, STEERING			
- Parket (resident and resident						
- Andrews						

CAT. AUFA05-03

	32-110	
[32- <u>2805]</u>	[32-125] 32-035]	112
99921-1201 	32-192A 32-192B 32-192B	A08E
S 32-279	000 0	
8	32-133 32-123 (2) (2) (2) (3) (3) (3) (3) (4) (5) (6) (7) (7) (8) (9) (9) (1) (1) (1) (1) (1) (1) (1) (2) (3) (4) (5) (5) (6) (7) (7) (7) (7) (7) (7) (7) (7	
3	32-124 2-202A	
99780-1025	32-186C 32-11X	
NOTE	32-450 (NO.2) 32-120 (NO.2) 32-450 (NO.2) 32-450 (NO.2)	
FIGURE MANAGERS ① THROUGH (NOTE ③ · · · (13) ⇒ [3] THE D-COMB OF [32-180A] [1] FIGURE MANAGERS ③ THROUGH (S2-180A DUNISTS OF	
	O	<i>)</i>
AUFAOS		\

7 [PART NO.	OTY	MODEL/RESTRICTION	MODEL/RESTRICTION	NODEL/RESTRICTION	FROM-TO
Ì	+				MODELLY ISLANTING CO. VA.	1804-10
	\$32-11X FD01-32-11X	1	YOKE SET, SUPPORT-ST.			<u> </u>
	32-110		GEAR, STEERING	•		
	FD15-32-110A ANCFD15-32-110B	, 1				-4401
	FD15-32-110B	1				4401-
	\$ 32-112 FD01-32-112	1	COVER, DUST			
	32-119E 52-119E FD01-32-119	1	RACK.STEERING GEAR			-4401
	FD01-32-119A	1				4401-
757000000000000000000000000000000000000	1 32-120 FD01-32-120		HOUSING,GEAR			
	32-123 FD01-32-123	1	RUBBER, MOUNTING			-4401
	F110-32-123	1				4401-
	52-124 FD01-32-124	1	RUBBER, MOUNTING			
	32-1258		BOOT, RACK			
	FD01=32=125A	1	(FOR LEFT)			
į	FD02-32-125A	1	(FOR RIGHT)			
	32-132A FD01-32-132	2	WASHER			,
	\$2-133 FD01-32-133	2	PLATE,CLAMP			
	32-180A FD01-32-180	1	SEAL KIT,ST. GEAR			
	32-186C 52-186C FD01-32-186	1	CLIP KIT,ST. GEAR			
	4401 FD333*	-30	3310	<u>,</u>		ı
۱۱						

1995-03

2-1/2

CAT. AUFA05-03

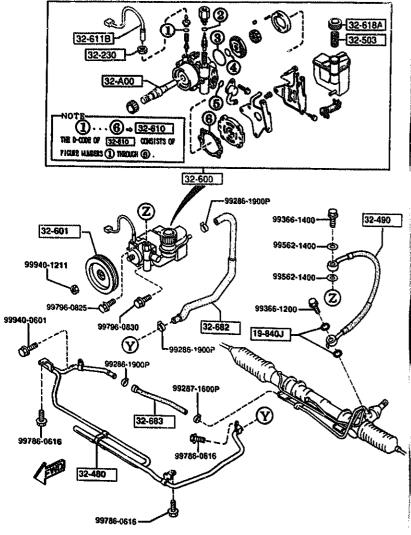
32-110
32-1258
32-280S 99921-1201 32-240A 32-380A 32-380A
32-119E 32-279
32:133
32-123 - 2 Z
32-124 32-202A 32-202A
99780-1025
32-186C (NO.1) (32-11X (NO.2) (32-480) (32-480
① · · · ⑤ ⇒ 32-120 THE D-0008 OF 32-120 CUNSISTS OF FIGURE MANSESS ① THROUGH ⑥. NOTE
3 (13 & 32-180A) THE D-CODE OF 32-180A CONSISTS OF FIGURE MARRIES (3) THROUGH (3).
O
AUFA05

					
PART NO.	QTY	MODEL/RESTRICTION	MODEL/RESTRICTION	MODEL/RESTRICTION	FROM-TO
32-292A FD01-32-202	1	STOPPER, RACK-ST. GEAR			
32-240A FD01-32-240		JOINT, BALL	į		-4401
FD01-32-240A		1			4401-
32-279 B455-32-279	2	SEAL, DUST-BALL JOINT			
32-280S	ì	JOINT SET. BALL			
\$32-380A FD15-32-380	Ì	VALVE,ST. GEAR			
32-450	i	PIPE, PRESSURE			
FD01-32-450	+ 1	(ILLUST. NO.1)			
FD02-32-450	1	(ILLUST. NO.2)			İ
32-480 FD02-32-480		PIPE,RETURN			
4401 FD33	3#-3(93310			
		•			

1995-03

2 - K / A

CAT. AUFA05-03



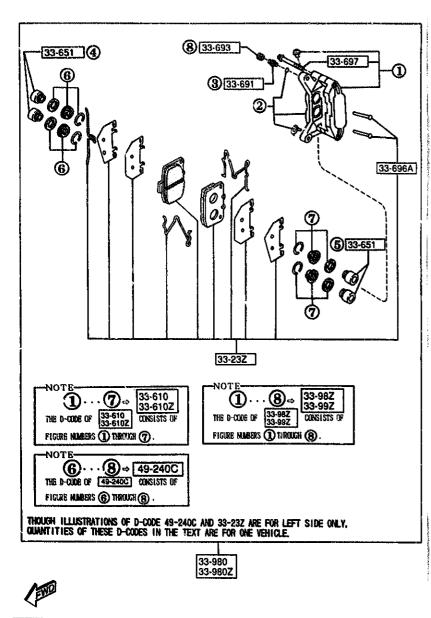
PART N	o. ory	MODEL/RESTRICTION	NODEL/RESTRICTION	MOBEL /RESTRICTION	FROM-TO
19-84 19-84 99541-014	+	RING, 'O'			
32-A0 4-32-6	+	SHAFT			
1 32-23 H380-32-2	+	SENSOR, STEERING PRES			
52-48 FD01-32-4	0	PIPE, RETURN			
32-49 FD01-32-4	0	HOSE, PRESSURE			
\$ 32-50 BR71-32-5	+	STRAINER			
32-60 32-60 5015-32-6	o į	PUMP, VANE			
32-60 FD01-32-6	1	PULLEY, VANE PUMP			
32-61 EA03-32-6	o į	SEAL KIT, VANE PUMP			
32-61 FD01-32-6	+	HARNESS			
32-61 6211-32-6	+	CAP, VANE PUMP TANK			
32-68 52-68 FD01-32-6	2	HOSE, RETURN			
32-68 32-68 FD01-32-6	+	CLAMP			
			٠		

CAT. AUFA05-03

3300 FRONT AXLE
99971-1200 4360 /43-86Y
→ 4370 /43-701Z
33-020 33-020 33-020Z
33-062 26-131 26-471 33-251A 33-251A 33-042 99831-0816
26-071
AUFA05 125-

		·			
PART NO.	qty	MODEL/RESTRICTION	MODEL/RESTRICTION	MODEL/RESTRICTION	FROM-10
26-071 GAZA-26-071	2	CAP, HUB			
26-131 GA5S-26-15X	2	BEARING & HUB			
26-137 FD01-24-137	2	WASHER, PLAIN-LOWER A			
26-471 GA5S-26-471	2	ROTOR, SENSOR-RR A.B.			
33-020 FD15-33-021	1	KNUCKLE(R),STEERING			
33-020Z FD15-33-031	1	KNUCKLE(L),STEERING			
33-042 LA01-33-042B	2	NUT			
J00Y-33-062	10	BOLT, HUB			
33-251A FD01-33-25X		PLATE, DISC			
33-261 FD01-33-261B	1	COVER(R),DUST			
33-261Z FD01-33-271B		COVER(L),DUST			
34-038 LA01-34-038		BOLT DAMPER-REAR			

CAT. AUFA05-03



Γ	PART NO.	OTY	MODEL/RESTRICTION	MODEL/RESTRICTION	MODEL/RESTRICTION	FR94-10
1	\$35-232 FD23-33-232	1	PAD SET.FRT CALIPER NON ASBESTOS			***************************************
	33-610 FD01-33-61XA	1	BODY & PISTON(R),CAL			
	33-6102 FD01-33-71XA	1	BODY 8 PISTON(L),CAL IPER			
	33-651 FB05-33-651A	8	PISTON, CALIPER-FRT	:		
	33-691 B001-33-691	2	SCREW, BLEEDER			
	33-693 FB05-33-693	2	CAP, RUBBER			
	33-696A FD01-33-696	4	PIN,PAD-FRONT BRAKE			
	33-697 FD01-33-697	6	BOLT, BRIDGE-FRT BRAK E			
	33-98Z FD13-33-98Z	1	CALIPER(R), PADLESS-F			
	33-980 FD13-33-980B	1	CALIPER(R), FRT BRAKE		:	
	33-980Z FD13-33-990B	1	CALIPER(L), FRT BRAKE			
	33-99Z FD13-35-99Z	1	CALIPER(L), PADLESS-F			
	49-2400 FB05-49-240	1	SEAL KIT, CALIPER-FRI			

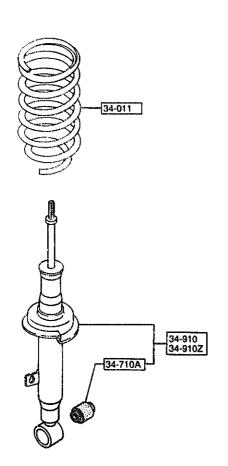
CAT. AUFA05-03

٩.		_	*****		TARREST TARREST	
	PART NO.	OTY	MODEL/RESTRICTION	MODEL/RESTRICTION	MODEL/RESTRICTION	FROM-TO
	26-132C FB01-26-132	2	WASHER, SLEEVE-REAR B RAKE			
	28-012A FD01-28-612	2	SHEET, RUBBER			
	28-116 FD01-28-116	4	BOLT			
	28-123 FD01-28-123A	2	SPACER			
	28-380 FD15-28-380A	2	RUBBER, MOUNTING			
1.0	34-003 FD01-34-003	2	SHEET, FRY DAMPER			
Contraction Segment Will as the Copies	34-034 34-034 H380-34-034 AN(H380-34-034A	6	NUT, FLANGE			-4501
	*H380-34-034A	6				4501-
	34-110 34-110 FD15-34-110A	2	BUMPER, BOUND	-		-3A15
	34-120 FD01-34-120	Ì	STOPPER			3A15-
	34-211 FD15-34-200	1	ARM(R), UPPER			
	34-2112 FD15-34-250	1	ARM(L),UPPER			
	34-213 FD01-34-213	2	BOOT, BALL JOINT-UP.A			
	34-222 8871-34-222	4	NUT			
	3A15 FD333* 4501 FD333*	- 301	059		10.00	
Waliand and Milderical Society Bell	4501 F0333*	-303	535			

1995-03

۱ ا				174-E-1-1-1-1-1-1-1-1-1-1-1-1-1-1-1-1-1-1-		
١,	PART NO.	QTY	MODEL/RESTRICTION	MODEL/RESTRICTION	MODEL STRICTION	FROM- TO
	1 34-310 FD15-34-300	1	ARM(R),LOWER			
A Company of the second of the	34-310Z FD15-34-350	1	ARM(L),LOWER			
and the obtains	34-313A H260-34-313	2	BOLT			
	34-420 501-34-420	4	TZULDA, TJOE			
	34-460 FD01-34-460B		BHSH, RUBBER-LWR ARN; (ILLUST. NO.1)			
	FD01-34-461		(ILLUST. NO.2)			
	FD01-34-471A		(ILLUST. NO.3)			
The second secon	34-470 501-34-478A		BUSHING, RUBBER-FRT			
district and 20 standards	34-473A FD01-34-473	4	PLATE, CAM			
	34-490A FD01-34-480A	4	BUSHING, RUBBER			
	34-701D FD01-34-701B	2	SLEEVE			
	1 34-711 FD01-34-711A	2	CAP			
	39-037 B001-39-037B	6	NUT			
			<u> </u>			

1995-03

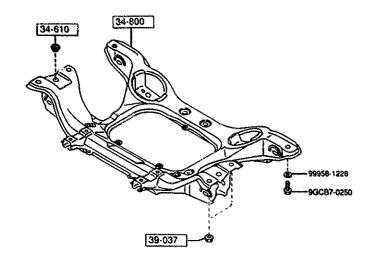


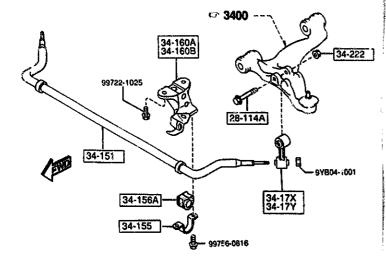
1	PART NO.	QTY	MODEL/RESTRICTION	MODEL/RESTRICTION	MODEL/RESTRICTION	FROM-TO
	1 34-011		SPRING, COIL-FRONT			
	FD01-34-011	2	((MT)>(W/G SUN-RF)) ((MT)>(GLASS SUN-RF)			
			CEMETS GERZZ ZGW-KES			
	FD17-56-011	2	(AT) ((MT)>(STEEL SUN-RF)			
-)			l L
i	34-710A		BUSHING, DAMPER-LOWER			
	FD01-34-710A	2				
	34-910		DAMPER(R),FRONT			
	FD15-34-700A	1	(NOR.SUSP)			
	FD16-34-700A	1	(HARD SUSP)			
	34-910Z I		DAMPER(L), FRONT			
i	FD15-34-900A	1	(.40R.SUSP)			1
	FD16-34-900A	1	(HARD SUSP)			
Jan						
Ι΄						
!						
1						
Ì						
i					,	
1						
	} 				<u> </u>	·
	1					



AUFA05 -131-

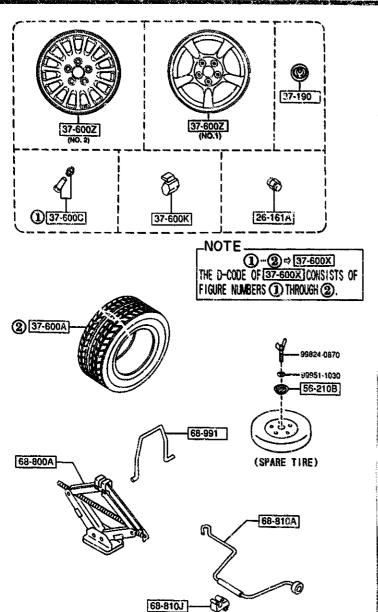
CAT. AUFA05-03





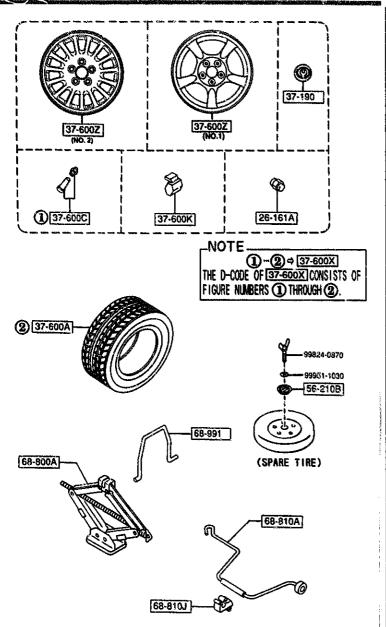
Ì,				***************************************		
ĺ	PART NO.	OTY	MODEL/RESTRICTION	MODEL/RESTRICTION	MODEL/RESTRICTION	FROM- TO
	28-116A FD01-28-114	S	BOLT			
	34-151 FD01-34-151A	1	STABILIZER, FRONT			
	34-155 34-155 FD01-34-155	2	PLATE, STABILIZER			
	34-156A FD01-54-156	2	RUBBER,STAB -FRT			
	34-160A FD01-34-160D		BRACKET,STABILIZER (FOR RIGHT)			
	34-160B FD91-34-180C		BRACKET,STABILIZER (FOR LEFT)			
	34-17X 54-17X FD01-34-17X	1	LINK(R),FRONT STABIL IZER			
and the second second	34-17Y FD01-34-19X	1	LINK(L),FRONT STABIL IZER			
	\$34-222 \$871-34-222	2	NUT			
	34-610 FD01-34-610A	2	RUBBER,MOUNTING			
	# 34-800 # 34-800 FD01-34-8000 AN(FD01-34-800H	1	MEMBER, CROSS			-3405
	FD01-34-800H	1				3A05-
	39-037 8001-39-037B	4	NUT	·		
	3A05 FD333*	-30	1921			
ļ						1

CAT. AUFA05-03



	PART NO.	014	MODEL/RESTRICTION	MODE: ZRESTRECTION	MODELZRESTRICTION	FROM-Ta
	26-161A 26-161A 8002-37-166	20	NUT,HUB Plated			
The second second second second	37-190 FD01-37-191B	4	CAP,CENTER			
4	37-600A		TIRE			
	90620-17636	1	T135/70D16 8S			
	90622-65726	4	225/50016 ((MT)>(NER.SUSP)>(GL ASS SUN-RE))			
	90623-25726	4	225/50R16 ((MT)>(NOR.SUSP)>(9/ 0 SUN-RF)) ((MT)>(NOR.SUSP)>(ST EEL SUN-RF))			
	90623-35726	4	225/50R16 (AT)			
	37-600C		VALVE,AIR			
	99636-04130	5	TR413			I
	37-600K 99655-90005	4	WEIGHT, DISC WHEEL-AL UMI 5G FOR 1-PIECE WHL			
	99655-90010	4	10G FOR 1-PIECE WHL			·
	99655-90015	4	15G FOR 1-PIECE WHL			
STATE SHAPE STATE	99655-90020	4	20G FOR 1-PIECE WHL			
N. N.	99655-90025	4	25G FOR 1-PIECE WHL			
1	99655-90030	4	30G FOR 1-PIECE WHL			
A Service	99655-90035	4	35G FOR 1-PIECE WHL			
1	99655-90040	4	400 FOR 1-PIECE WHL			
	99655-90045	4	45G FOR 1-PIECE WHL			
No.	99655-90050	4	566 FOR 1-PIECE WHL			
ONTERMEN			I		<u></u>	·

CAT. AUFA05-03



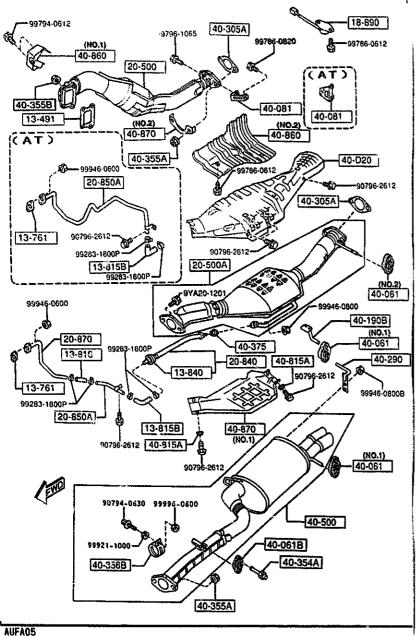
		,			
PART NO.	ury	MODEL/RESTRICTION	MODEL/RESTRICTION	MODEL/RESTRICTION	FROM-TO
CONT'D 99655-90055	4	55G FOR 1-PIECE WHL			
99655-90060	4	60G FOR 1-PIECE WHL			
37-600X 1		TIRE & AIR VALVE			
90692-55726	4	((MT)>(HARD SUSP))			
99650-28060		WHEEL, DISC-ALUMI. 8JJX16 P=114/0=50 (ILLUST. NO.1)			
	4	(MT)			
99650-58060	4	8JJX16 P=114/0=50 (ILLUST. NO.1) (AT)			
99651-94060	1	4TX16 P-114/0=40 (ILLUST. NO.2)			
56-210B		CLAMP, SPARE TIRE			
FBG1-56-971	1				
68-800A FD01-37-790A	1	JACK			
68-810A FD01-37-810	1	HANDLE, JACK	,		
68-810J FD01-56-171A	1	HGLDER, JACK HANDLE	·		
+ 68-991 +	1	WIRE			
					!
1					j

CAT. AUFA05-03

3900 ENG1	NE & T/MISSION MOUNT	#####################################	
	29-723A 39-065		C
	3500	39-710	39-065A 28-091 56-3C1
		091 3A1 56-3B1 9GGB0-0825	9GGB0-0830
	9GGB0-0825-		
	222		
99952-10	19	39-050	
AUFA05	9G4B0-0230—	99952-1030	

PAET NO.	OTY	MODEL/RESTRICTION	MODEL ZRESTRICT SON	MODEL ZRESTRICTION	FR0M-10
28-091		NUT			
FB01-20-091A	8				
34-222		TUM			
8871-34-222	ı				
39-040		RUBBER(R), ENGINE MT.			
FD01-39-040C	1				
39-050 1		RUBBER(L),ENGINE MT.			
FD01-39-050A	1				
39-065		BOLT			
FD01-39-065	2				
1 39-065A		BOLT			
FD01-39-066	1				1
39-710		FRAME, POWER PLANT			
FD01-39-710B AN(FD01-39-710C	1				-3A1
FD31-39-710C	,				3A14-
1 39-723A		STOPPER		1	1
FD01-39-723	1	STOLLER			
56-3A1		MEMBER'A',TUNNEL			
FD01-56-3A1	1	The rest of the second			
56-3B1		MEMBER'B', TUNNEL			
FD01-56-3B1	1				
56-3C1		MEMBER'C',TUNNEL			
FD01-56-3C1D	1				
3A14 FD333*	-30	1042			
CAT. AUFA05-03					1995-03

PART NO.	QTY	MODEL/RESTRICTION	MODELZRESTRICTION	MODEL/RESTRICTION	FROM-10
13-491 N3A1-13-491	ı	GASKET.JOINT PIPE			
1 13-761 N386-13-535		GASKET NON ASBESTOS			
13-8158		HOSE, AIR			
N3A1-13-815A N3A7-13-815		(TA)			
13-816 13-816 N3A1-13-816A		HOSE,AIR			
13-840 N3A2-13-840	1	VALVE, CHECK			
18-890 N3A1-18-890		SWITCH, THERMO			
20-500 20-500 H3A1-20-500		CONVERTER, CATALYST			
N3A2-20-500		(AT)			
20-500A †		CATALYST, THREE WAY			
#+ M3A2-20-600		(AT)			
20-840 120-8408 N3A2-20-8408		PIPE,AIR			:
20-850A N3A1-20-850A		PIPE,AIR			
N3C2-20-850	1	(AT)		;	
20-870 20-870 N3B7-20-870B		PIPE,AIR			
40-D28 40-D28 H3A1-40-D26F		INSULATOR, CONVERTER			
1001 40 020	•			Ĺ	

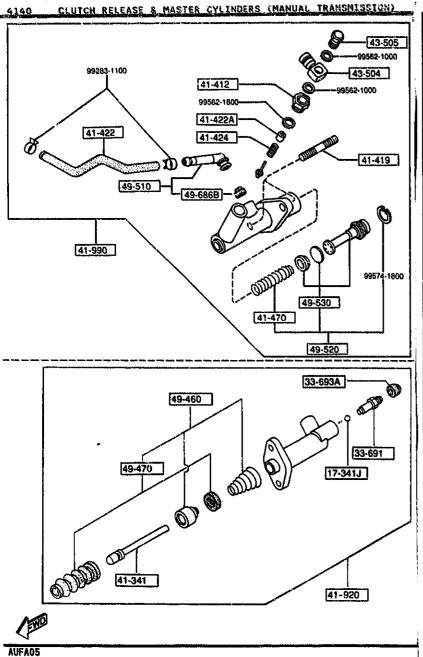


PART NO.	OTY	MODEL/RESTRICTION	MODEL/RESTRICTION	MODEL/RESTRICTION	FROM-TO
******			90.000.000.000.000.000	ORNOR STRUCTURE STRUCTURE	(1000)
40-061		HANGER, SILENCER			
	5	(ILLUST. NO.2)			-470
N3A1-40-061C A (N3A1-40-061D	, "				-4307
N3A1-40-061D	2	(ILLUST. NO.1)			4307-
1 40-061B		RUBBER, HANGER			
FE20-40-061	1				
49-081		BRACKET, HANGER			
N3A1-40-080A		(MT)			
N3A2-40-080		(TA)			

40-190B		BRACKET, HANGER			
N3A1-40-190	1				
40-290		HANGER			
N3A1-40-290	1				
40-305A		GASKET			
RF36-40-305	2	NON ASBESTOS			
*	-				
40-354A		BOLT			
N3A1-40-354	1				
40-355A		NUT	1		
JE11-40-355	4				ļ I
40-355B		NUT			
JE10-40-355	4	1			
†		DAND			
40-356B 1	1	BAND	+		
+	•				
1 40-375	_	GASKET			
N378-40-307	1				
40-500		SILENCER, MAIN			}
N3C1-40-100A	1	(MT)			
N3C2-40-100A		(AT)			<u> </u>
4307 FD333*	-30	2860			
1					
}					

Q
99794-0612 99796-1065 40-305A
99786-0612 (NO.1) 99786-0620 99786-0612
20-500 (CAT)
40-355B
(NO.2) 40-870 40-860
[40-355A] [40-D20]
99786-0612
82.87
13-761 90796-2612
99283-1600P 13-815B 20-500A
99283-1800P
99946-0600 99946-0800 (NO.2) 99946-0600
40-190B) (NO.1)
20-870 99283-1800P 40-375 40-061
13.840 20-840 40-815A1
13-761 99946-0800B
99283-1800P 20-850A
13-815B 40-870
90796-2612 40-815A (NO.1)
90796-2612
90794-0630 99996-0600
99921-1000-40-061B 40-356B
49-355A
AUFA05
nui nuu

PART NO.	QTY	MODEL/RESTRICTION	MODEL ADDRESS LATION	March American	Chan To
++			MODEL/RESTRICTION	MODEL/RESTRICTION	FROM- TO
40-815A		WASHER			
8545-40-815	S				
40-860		PROTECTOR, CONVERTER			
N3C1-40-860		(ILLUST. NO.1)			İ
N3A1-40-865A		(ILLUST. NO.2)			
*					
40-870		PROTECTOR			
N3A1-40-870B		(ILLUST. NO.1)			
N3A1-40-872	1	(ILLUST. NO.2)			
		ĺ			
					1
			II.		ļ



PART NO.	QTY	MODEL/RESTRICTION	MODEL/RESTRICTION	MODEL/RESTRICTION	FROM-TO
17-341J 99611-1500	1	BALL, STEEL			
33-691 0259-33-691	1	SCREW, BLEEDER	•		
33-693A 0259-33-693		CAP, BLEEDER SCREW			
41-341 H266-41-341	1	ROD, PUSH			
41-412 6091-41-412		BOLT, JOINT			
41-419 FD01-41-419	2	STUD, CLUTCH CYL.			
41-422 F100-41-421	1	HOSE , RESERVE			
41-422A } 0813-31-422D	1	PISTON,O.W.VALVE			
43:424 H005-41-424	1	SPRING,O.W.VALVE			
1 41-470 8312-41-470	1	SPRING			
41-920 FDC1-41-920	1	CYL.,CLUTCH RELEASE			,
41-990 F100-41-9908	1	CYL.,CLUTCH MASTER			
43-504 W023-43-504	1	JOINT, PIPE			
43-505 W023-43-505	1	BOLT, CONNECTOR			

4140	CLUTCH RELEASE & MASTER CYLINDES	s (MANUAL TRANSMISSION)
8	41-990	43-505 99562-1000 43-504 99562-1000 99574-1800 49-530
	49-460	33-693A 33-693 33-6931 17-341J

PART NO.	QTY	MODEL/RESTRICTION	MODEL/RESTRICTION	MODEL/RESTRICTION	FROM-TO
49-460 49-460		PARTS KIT, INNER			
49-470 H005-49-470	1	SEAL KIT			
49-510 W001-49-510	1	BUSH SET			
1 49-520 i B312-41-52Z	1	PARTS KIT, INNCLUTC			-
49-530 312-41-53Z	1	SEAL KIT			
1 49-686B 0839-49-666A		BUSH, ELBOW JOINT			
				:	
				; ;	
		1			

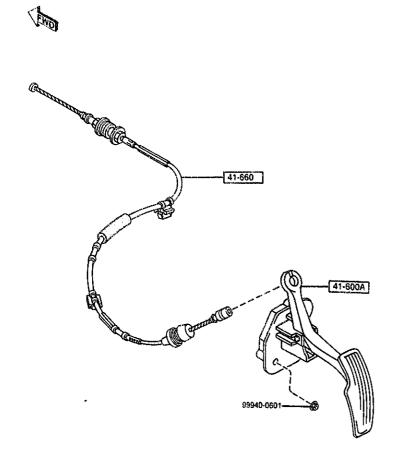
(NO.2) 41-360 45-510
45-390A 43-635A
99738-0816
99796-0616
(NO.1) 41.360
43-635A 4140
41-370
99796-0820
99796-0825
99796-0825

PART NO.	YTO	MODEL/RESTRICTION	MODEL/RESTRICTION	MODEL/RESTRICTION	FRGM-TO
41-360		HOLDER, CLUTCH			
FD03-41-370	1	(ILLUST. NO.1)			
F100~41-370	1	CILLUST, MO.2)			Ì
41-370 FD01-41-360A	1	PIPE,CLUTCH			
41-925 N315-16-921	1	SUPPORT, CLUTCH RELEA			
43-635A 0136-43-635	2	CLIP, FLEXIBLE HOSE			
45-398A HE01-45-540	1	HOSE, CLUTCH FLEXIBLE			
45-510 45-510 FD01-45-510D	1	PIPE,CLUTCH			
			!		
					ļ Ī
		ļ			
1					

1

AUFA05

CAT. AUFA05-03



		-				
	PART NO.	QTY	MODEL/RESTRICTION	MODEL/RESTRICTION	MODEL/RESTRICTION	FROM-TO
	41-600A FD01-41-600B	1	PEDAL, ACCEL.			
	41-660 5001-41-6608	1	CABLE, ACCEL.			
1						

CAT. AUFA05-03

4200 FUEL TANK
56-81X 42-321
99283-1100 42-544A
99283-1100
(L = 140MM) 93-5106 99283-1100 99283-1100 99283-1006 99283-100 99285-100 99285-100 99285-100 99285-100 99285-100 99285-100 99285-100 99285-100 99285-100 99285-100 99285-100 99285-100 99285-100 99285-100 992
42-710 99283 1000
42-545
99833-04108
99283-1000— 99833-04108 6 99786-0812
93-5106 42-985 13-350 42-250 42-710
9283-1000 9786-0612 99786-0612 99786-0612 42-462
42-289
42-2458
42-510 42-244
42-237
99282-5800H 99283-1900 42-240
42-410C
42-114
42-290 42-280
37A41-1003
42-420A 42-110 42-761 99833-0508 00000 5100U
42-523
42-791 (NO.1)
42-304 (NO.1
(NO.2) 42-791 (NO.2)
99910-0501
0906-0602
99351-06999 L=100MM
93-5106 99351-06999 L=140MM
UFA05

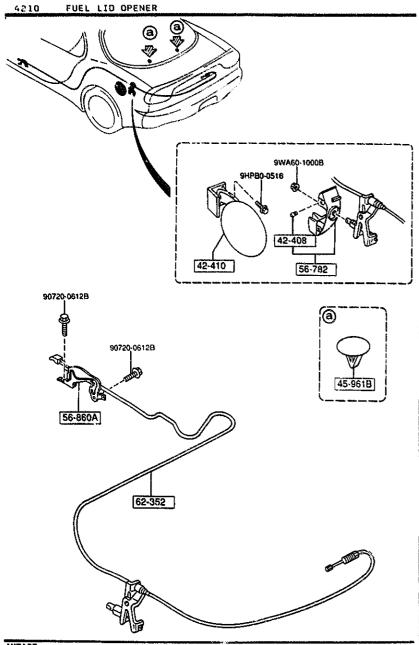
13-261	111	MODEL/RESTRICTION	MODEL/RESTRICTION	MODEL/RESTRICTION	FROM-TO
13-ZE1	- 1				CBOM 10
1017.14.201	ŀ	FILTER, FUEL PUMP			
JE17-13-ZE1	1	DENSO			i
					
13-ZE4		WASHER, LOCK-PUMP FIL			
FEH2-13-2E4	1	NIPPONDENSO (JAPAN)			
+ +	-				
13-ZE5		RING, 'O'-FUEL PUMP			
BP02-13-ZE5	1				
13-265		GASKET			
HG30-60-962	1				
+	- 1				
13-350	- 1	PUMP, FUEL			
M3A1-13-35Z	1				
13-350A	Ì	PUMP, FUEL-SUB			
N390-13-350	1				
42-045	Ī	GASKET, DRAIN PLUG			
0866-42-046	ı				
+					
1 42-046	- 1	PLUG, DRAIN			
B596-42-045	1	ļ			
42-110		TANK, FUEL			
FD15-42-110 A (FD15-42-110A)	1				-4525
	1				4505
FD17-42-110A A (FD17-42-110B)					-4525
*FD15-42-110A	1	(HT)			4525-
*FD17-42-110B	1	(AT)			4525-
42-114		GASKET, FILLER PIPE/T			
HG31-42-114	1	ANK			
1 42-210		ATRC 571150			
42-210 FD01-42-210A	1	PIPE, FILLER			
. nnt_46_616#	*				
42-237		PIPE, INNER			
FD01-42-237	1				
4525 FD333*-3	303	554			
					Ì
CAT. AUFA05-03					1993-03

2-K 6

PART NO.	OTY	MODEL/RESTRICTION	MODEL/RESTRICTION	MODEL/RESTRICTION	FROM-TO
1 42-240 FD01-42-24Z	1	COVER, DUST			
42-240A FD01-42-231A	1	HOSE, JOINT-FILLER PI PE			
42-243C 660-42-243	1	GASKET'A", REINFORCEM ENT			
42-244 FD01-42-244	1	GASKET'B',DUST COVER			
42-245B 42-245B H260-42-245A	2	BOLT, DUST COVER			
42-250 UE54-42-250	1	CAP, FILLER			
42-260J FD01-42-232	1	HOSE, BREATHER			
42-280 0061-42-270	1	VALVE,NON RETURN			
42-289 FD01-42-289	ı	WIRE, EARTH-FILLER PI PE			
1 42-290 FD17-42-11X		PIPE,FILLER NO.2			
HG30-42-11X	1	(MT)			-4104
FD17-42-11X	1	(MT)			4106-
42-298 FD01-42-298	1	PROTECTOR, FILLER HOS			
42-304		PAD, FUEL TANK			
B455-42-761	,	NISSHO (ILLUST. NO.1)			
FD01-42-762		RYODEN (ILLUST. NO.2)			
4106 FD333	f-30	1753			
CAT. AUFAG5-03					1995-03

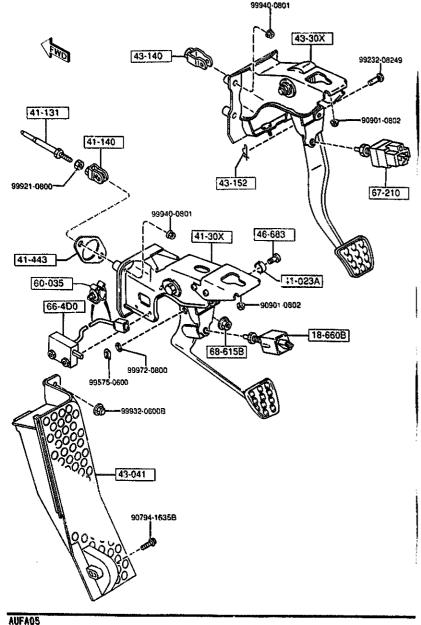
	7				
PART NO.	QTY.	MODEL/RESTRICTION	MODEL/RESTRICTION	MODEL/RESTRICTION	FROM-TO
42-321 FD01-42-541	1	SEPARATOR, LIQ. VAPOR			
42-410C FD01-42-710	1	BAND(R),TANK FIX.			
1 42-420A FD01-42-720	1	BAND(L),TANK FIX.			
42-462 BF67-42-252	1	GASKET, CAP			
42-510 FD01-42-510A	1	PIPE,FUEL			
42-523 FD01-42-767	1	PAD, FUEL TANK			
42-544A FD01-42-544	1	HOSE, FUEL-SEPARATOR			
42-545 FD01-42-545	1	HOSE, FUEL			
42-546A FD01-42-546	1	HOSE, FUEL-SEPARATOR			
J001-42-910A	2	VALVE, CHECK			
42-720 BC1M-42-980		VALVE, FUEL VAPOR.			
F801-42-980	2	(TA)			
42-761 FD01-42-761	2	PAD			
42-790A FD01-42-790	1	PROTECTOR, FUEL TANK			
				L	

4200 FUEL TANK	r				
56-81X \ 42-321	PART NO. QT	TY MODEL/RESTRICTION	MODEL/RESTRICTION	MODELZRESTRECTION	FROM TO
99283-1100 99833-0408—	1 42-791	PAD, FUEL TANK			
42·544A	B529-42-763	NISSHO 1 (ILLUST. NO.1)			
99233-1100 (L = 140MM) 93-5106	[MOLTEN 1 (ILLUST, NO.2)			
99283-1100 99833-0506 13-ZE5	*******	I (ILLUSI, NU.2)		İ	
42-710 99283-1000 99283-1000	42-792	PAD, FUEL TANK			
42-545	FD01-42-768	1			
99833-0410B (Y) 13-ZE4	42-985	GASKET, VAPOR VALVE			
99283-1000 99933-04108 49 99786-0612	FB01-42-985	2 (AT)			
93-5106 42-710	45-914	HOI DER, PIPE			
(L = 190MM) 99283-1000 99786-0612 99786-0612 42-462	FB01-45-914	NIFUKO			
42:289	1 56-149	SCREW, TAPPING-MUD GU			
(Z) = (Z)	B455-56-149	3 ARD		ļ	
45-014 Y (A2-240A) (A2-245B)	† 56-81X	FASTENER, DUCT PANEL			
42.210 42.244	+	2			
32-510 42-243C	++ 60-960A	GAUGE, FUEL TANK			
99282-5800H 99283-1900 42-240	+	1 (MT)			
	FD17-60-960	1 (AT)			
42-410C 42-260J	++ 93-5106	HOSE			
42-114	99351-06999	1			
42:280					
9YA4-1003	ļ				j l
42-420A 42-110 40-701 99833-050F					
42-523					
42-790A (NO.1) (42-792)					
42-298 42-304 (NO.1)					
(NO.2) 42-791 (NO.2)					
42:304					
142:701					
90906-0602		<u></u>			<u> </u>
99351-06999 L = 100MM 99351-06999 L = 140MM					ļ
93-5106					
AUFA05	CAT. AUFA05-03				1995-03

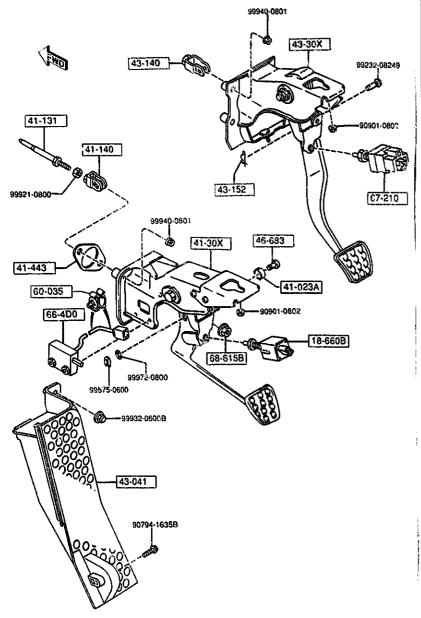


Γ	PART NO.	ary	MODEL/RESTRICT.ON	MODELZRESTRICTION	MODEL/RESTRICTION	FROM- FO
ŀ	1 42-408 0187-70-491	2	STOPPER,FILLER LID	AND THE PROPERTY OF THE PARTY O	SOURTHERE	\$104-10
	42-410 FD01-42-41X	1	LID.FUEL FILLER			
	45-961B H002-45-961	2	CAP			
	56-782 FD01-56-83XC	1	BRACKET,STOPPER			
	\$ 56-860A FD01-56-860C	1	LEVER, OPEMER			
	62-352 FD01-56-870A		CABLE, OPENER			
-						
l						

CAT. AUFA05-03



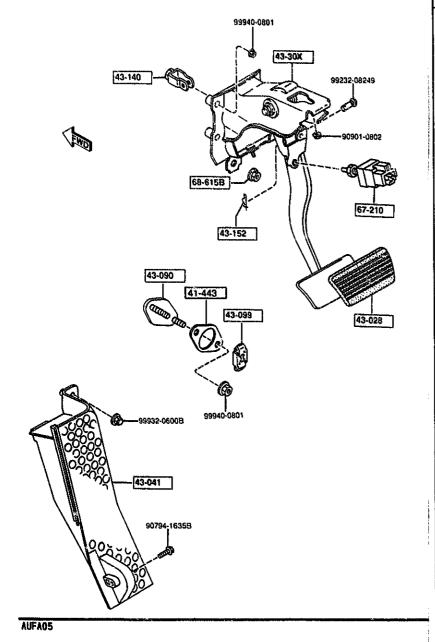
PART NO.	QTY	MODEL/RESTRICTION	MODEL/RESTRICTION	MODEL/RESTRICTION	FROM-TO
18-660B LA01-66-490A	1	SWITCH, CLUTCH			
41-023A (0727-41-023	1	BUSH			
41-131 0727-41-131		ROD, PUSH			
41-140 1 0305-41-140	1	FORK,CLUTCH			
41-30X FD01-41-30XA		PEDAL, CLUTCH			
H001-41-443	1	GASKET			
43-041 FD01-43-041	1	REST, FOOT			
43-140 HE01-43-140		FORK, BRAKE			
1 43-152 D001-43-152		PIN,SNAP			
43-30X FD01-43-30XA	1	PEDAL, BRAKE			
96-683 0187-46-683	1	PIN			
60-035 W201-60-035	2	CLIP,C.S.D. WIRE			
66-4D0 HF05-66-4D0	1	SWITCH,CLUTCH CUT			
67-210 BR70-66-490A	1	SWITCH,STOP-LAMP			



PART NO.	OTY	MODEL/RESTRICTION	MODEL/RESTRICTION	MODEL/RESTRICTION	FIGOM - TO
68-615B 	1	NUT,FLANGE-CAP			
					<u> </u>

CAT. AUFA05-03

THE PROPERTY OF THE PROPERTY O



PART NO.	QTY	MODEL/RESTRICTION	MODEL/RESTRICTION	MODEL/RESTRICTION	F80M-T0
41-443 H001-41-443	1	GASKET			
43-028 43-028 H261-43-028		PAD.PEDAL			
43-041 FD01-43-041	1	REST, FOOT			
1 43-090 HF23-43-090A	1	PLATE			
43-099 HF23-43-099	1	HOLDER, PLATE			
43-140 43-140 HE01-43-140	1	FORK, BRAKE			
43-152 0001-43-152	1	PIN, SNAP			
43-30X FD02-43-30XA	1	PEDAL, BRAKE			
67-210 BR70-66-490A	1	SWITCH,STOP-LAMP			
68-615B B100-68-615	1	NUT,FLANGE-CAP			
		1	<u> </u>		

CAT. AUFA05-03

99283-1500 99283-1500 99283-1500 99283-1500 (NO.1) 43-804 43-804 43-804 43-804 43-804 43-806 (NO.2) 43-443
43-740A 90901-0811 99283-1000 43-45X
43-55X 49-610 (NO.1) 99574-3400 49-674A 49-625 99562-1000 49-630
49-630 99868-0520 99562-1000 43-505 43-505

	QTY	MODEL/RESTRICTION	MCDEL/RESTRICTION	MODEL/RESTRICTION	FROM- TO
43-221 FD01-43-221A	1	SPACER			
43-443 FD01-43-443A		GASKET,VAC POWER AS SIST (ILLUST, NO.1)			
H001-43-443	1	NON ASBESTOS (ILLUST, ND.2)		r	
43-45X B603-43-45XA		PROTECTOR (AT)			
43-504 W023-43-504	2	JOINT,PIPE			
43-505 W023-43-505	2	BOLT, CONNECTOR			
43-540 FD04-43-540A	1	INDICATOR, LEVEL			
43-55X 43-55X *FDY1-43-55X	1	SET, TANK			
43-5525 B603-49-580	1	CAP SET,RESERVE TANK			
43-640 FD01-43-640B	1	HOSE, VACUUM			
43-676 H381-43-676	1	BOLT SET			
43-740A FD01-43-740B	1	BRACKET, CABLE			
43-800 FD04-43-800B	1	VACUUM POWER ASSIST			
43-804 B01C-43-954	1	NUT			

99283-1500 99283-1500 99283-1500 43-840C 99283-1500 43-800 43-800 (NO.1) 43-221 43-843 (NO.2)
90901-0911 90901-0911 90901-0911
43-552S 49-610 49-674A 49-674A 49-625 49-620 49-625 49-625 49-625 49-625 49-625

PART NO.	QTY	MODEL/RESTRICTION	MODEL/RESTRICTION	MODEL/RESTRICTION	FROM-TO
43-836		HOSE, VACUUM			
FD01-43-8368	1				
1 43-840C		PIPE, VACUUM			
FD01-43-849B	1				
43-990		CYL., TANDEM MASTER			j
GDY1-43-40ZB	ı				-3B
FD04-43-40Z	1				3801-
49-610		PARTS KIT, INN BRAKE			
B6Y4-43-41Z	1				
1 49-620		PISTON, PRIMARY			
B533-43-62Z	1				
++ 49-625		CUP, SECONDARY			
NA23-43-625	2				
++					
1 49-630 B604-43-63Z	1	PISTON, FLOATING			
+					
49-674A		RING, "O'-MASTER CYL.			i
NA23-43-515	2	SHINEI KOGYO (ILLUST. NO.1)			
99541-00603	1	NOK (ILLUST. NO.2)			
1 49-686B		BUSH, ELBOW JOINT			
F100-49-686	2				
	_				
					1
3B01 FD33	SX-3(1117			

CAT. AUFA05-03

4360	BRAKE PIPI	NGS				
(NO.1) (SOUTH NO.1) (NO.1) (SOUTH NO.1) (SOU	43-250 43-260 43-260 99786-0816G 99786-0816G	2-1000 43-694A (NO.1) 45-360/ 45-320 43-710 45-22 (NO.2) (NO.2)	43.81 (43.81 (26.9) (26.9) (45.454)	99778	99562-1000 43-694A 243-694A 36-0616 3-720A	(NO.2) 43-853 (NO.2) 43-853 (NO.2) 99786-0810 3-360 (NO.2) 45-36Z
<u> </u>	Ю	<u> </u>	<u>@</u>	@	Đ	E
45-920	45-921A	45-903G	45-964	43-635	45-919	45-914
				S		
AUFA05						

PART NO.	ατγ	MODEL/RESTRICTION	NODEL/RESTRICTION	MODEL/RESTRICTION	FROM-TO
26-922 0613-26-922	1	SHEET, TUBE			
43-250 FD04-43-250F	1	PIPE NO.1,BRAKE-A.B.			
43-260 FD04-43-260C	1	PIPE NO.2,BRAKE-A.B.			
1 43-360 FD04-43-360B	1	PIPE,BRAKE			
43-370 FD04-43-370B	1	PIPE, BRAKE			
43-63X 43-63X FD01-43-63XE A (FD01-43-63XF)	1	DUCT(R),AIR-BRAKE PI PE			-3A01
FD03-43-43XE A (FD03-43-63XF)	1				-3A01
FD01-43-63XF	1	(NOR.SUSP)			3A01-
FD03-43-65XF	1	(HARD SUSP)			3A01-
FD01-43-64XD A (FD01-43-64XE)	, 1	DUCT(L),AIR-BRAKE PI PE			~3A01
FD03-43-64XD A (FD03-43-64XE)	, 1				-3A01
FD01-43-64XE	1	(NOR.SUSP)			3A01-
FD03-43-64XE	1	(HARD SUSP)			3A01-
43-635 W023-43-635	8	CLIP, FLEXIBLE HOSE			
43-660A FD01-43-670B	1	PIPE(R),BRAKE-REAR			
43-660B 43-660B FD01-43-680B	1	PIPE(L),BRAKE REAR			
43-694A		BOLT, CONNECTOR			
3A01 FD333*	-30	0866			

4360 BRAKE PIPINGS
(NO.1) (NO.2) (N
90729-CS20— 3
(a) (b) (c) (d) (e) (f) (g) (45-920 4
AUFAOS

PART NO.	ury	MODEL/RESTRICTION	MODEL/RESTRICTION	MGOEL/RESTRICTION	FROM-TO
CONT'D 8001-43-694A	2		'		
43-710		PIPE(R), BRAKE-FRONT			
FD01-43-710A	1				
*		NIATAL A BRAKE CROUT			
43-720A		PIPE(L).BRAKE-FRONT			
FD01-43-720A	1				
43-610		HOSE,FLEXIBLE			
FD01-43-810A	5				
1 43-853		JOINT, PIPE			
F100-43-85X	1	(ILLUST, NO.1)			
3455-43-853	1	(ILLUST. NO.2)			
1 43-86X I		BRACKET, HOSE			!
FD01-43-86XB		(ILLUST, NO.1)			
FD01-43-87XA		(ILLUST. NO.2)			
+					ĺ
43-867		BRACKET, HOSE			
FD01-43-86YB FD01-43-87YA		(ILLUST. NO.1)			
**************************************	•	(ILLUST: NO.E)			
43-980		HOSE, FLEXIBLE			
FD01-43-980B	2				
45-250		PIPE, BRAKE-FRT			
FD01-45-33XC	1				
1 45-280		PIPE(R), BRAKE-FRONT			
FD01-45-280C	1	i i			
++					
45-320		PIPE(L), BRAKE-FRONT			
FD01-45-320D	1				
45-36Z		JOINT, FUEL PIPE			
FD01-45-36ZA	1				
45-360A		PIPE, BRAKE-REAR			1
FD01-45~36XA	1	(ILLUST. NO.1)			

4360 l	BRAKE PIP	INGS				
(NO.1) (B) (A) (A) (B) (A) (A) (B) (A) (A) (B) (A) (A) (A) (A) (A) (A) (A) (A) (A) (A	9956 43 250 43 260 45- 99786-0816G	2-1000 43-694A (NO.1) 45-360 43-710 45-22 (NO.2) 43-86X	(43.8) (25.4) (45.454)	9977	99562-1000 43-694A	(NO.2) 43-853 (NO.2) 43-853 43-853 (NO.2) 45-362 (NO.2) 45-362
<u>a</u>	Ъ	©	a	e	Ð	8
45-920	45-921A	45-903G	45-964	43-63E	45-919	45-914
				>		
AUFA05	······································		···			

CONT'S	оту	MODEL/RESTRICTION	MODEL/RESTRICTION	MODEL/RESTRICTION	FIGM-TO
FD01-45-360B	1	(ILLUST, NO.2)			
1 45-454 I		JOINT, PIPE			
D001-45-367	1	l '			
!					
1 45-9030		CLIP, PIPE			
B455-45-916	1				
45-914		HOLDER, PIPE			
FB01-45-914	2	NIFUKO			•
++	_				
45-919		CLIP, PIPE			
B001-45-919B	3				
45-920		BRACKET			
NA20-45-920B	2				
4+ 1 45-0314		NOT DED BIRE			
45-921A F100-45-92X	1	HOLDER, PIPE			
4					
45-964		HOLDER, PIPE-FRT BRAK			
F048-45-964B	1				
1 50-EA0 1		FASTENER			
EA01-50-EAG	2				
\$		BUT CLTD			
50-335 	4	NUT,CLIP			4511-
+					7511-
1 50-825C		NUT,CLIP			
FA01-50-054	4				-451
57-K95A		CLIP, AIR BAG			
FD14-57-K95	1				
		į			
				İ	
		i			
4511 FD333×-303537					
CAT. AUFA05-03					1995-03

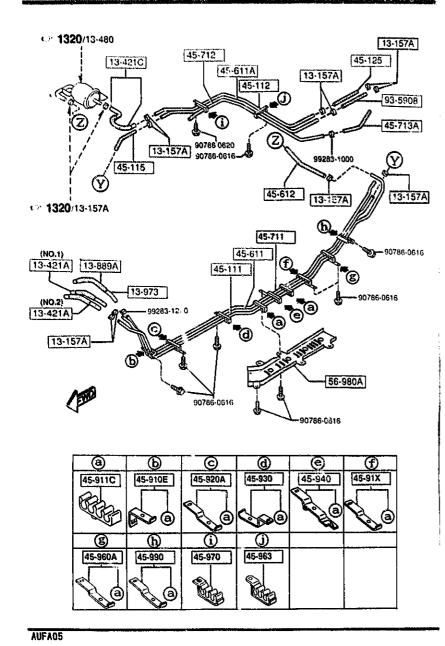
4370 ANTILUGA BRANE STSTEM		_
(NO.1) (NO.2)	r—43-7A9	-
43:505 99562:1000 (NO.1) 43:504 43:504	43.7A8 43.7A4	,
99562-1000	43-7A2	١
90806-2612	43-783A 43-783A	•
99786-0635 99786-0635		١
43-902A (3A)	783A 3994c-0801 99952-0800 01-1 43-320	
43-280		,
[43-780]	9G6C0-0816	
43-780	43-860C	
	43310	
<i></i>	□9GGC0-0825 [(REAR)	
(FRONT)		
9G6C0-0812	9G6C0-0816	
43-701Z 43-701Z	49-7:11	
90801-2816	43-711 43-711Z	
. As	43-708	
AUFA05		5

PART NO.	OTY	MODEL/RESTRICTION	MODEL/RESTRICTION	MODELZRESTRICTION	FROM-TO
43-270 43-270	1	PIPE NO.3,8RAKE-A.B.			
1 43-280 FD04-43-280D	1	PIPE NO.4, BRAKE-A.B.			
43-310 F004-43-3118	1	BRACKET NO 1,A.B.S.			
43-320 FD04-43-320D	1	BRACKET NO 2,A.B.S.			
1 43-504 FD04-43-504		JOINT, PIPE (ILLUST. NO.1)			
W023-43-504	2	(ILLUST. NO.2)			
43-505		BOLT, CONNECTOR			
FD04-43-505		(ILLUST. NO.1)			
W023-43-505 43-7A0 FD04-43-7A0D	1	HYDRAULIC UNIT,A 8 S			
1 43-7A2 NA23-43-7A2	1	RELAY, MOTOR-HYD. UNI			
43-7A3 NA23-43-7A3	1	RELAY, VALVE-HYD. UNI			
43-744 43-744 NA23-43-744	1	COVER'L', HYDRAULIC U			
1 43-7A6 I NA23-43-7A6	1	RUBBER, MOUNT-HYD. UN			-3A01
43-7A7 NA23-43-7A7	1	STUD, HEX-HYD, UNIT			
43-7A8 43-7A8 143-7A8	1	WASHER, HYD. UNIT			
3A01 FD333×-300888					

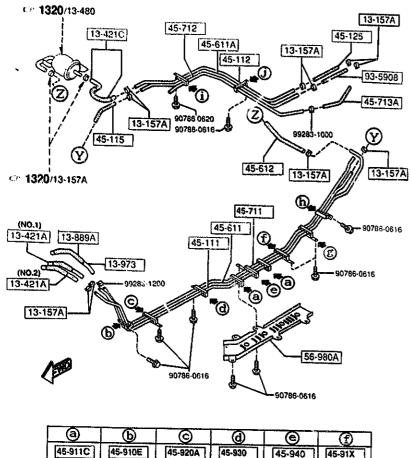
(NO.1) (43.505 (NO.1) (43.505 (NO.1) (NO.1) (NO.1) (NO.1) (NO.2) (NO.1) (NO.2)	4370 ANTILOCK BRAKE SYSTEM
43-860C 43-860C 43-860C 43-310 966C0-0812 966C0-0812 9966C0-0816 93-701 43-701Z 90801-2816	43-505 93562-1000 (NO.2) 43-504 99562-1000 43-7A2 43-7A3 99786-0635 43-7A3 43-7A3 99980-0801
9G6C0-0812 9G6C0-0816 43-701Z 90301-2816	43-860C 43-310 9GGC0-0825
AUFA05	9G6C0-0812 9G6C0-0816 9G6C0-0816 9G6C0-0816 43-701 43-711 43-7112

PART NO.	OTY	MODEL/RESTRICTION	MODEL/RESTRICTION	MODEL/RESTRICTION	FROM-1
1 43-7A9 FD04-43-7A9A	1	WIRE, EARTH-HYD. UNIT			
43-783A NA23-43-783	3	CASING, HYDRAULIC UNI			3A01-
43-701 FD05-43-70XB	1	SENSOR(R),FRT-A.B.S.			
43-701Z FD05-43-73XC	ı	SENSOR(L),FRT-A.B.S.			
43-708 63-708 F051-43-708A	2	BOLT,REAR SENSOR			Ş
43-711 FD04-43-71YC	1	SENSOR(R),RR A.B.S.			
43-711Z FD04-43-72YC	ı	SENSOR(L),RR-A.B.S.			
43-750A FD01-43-750C	1	HOLDER, P.B. VALVE			
43-780 FD04-43-780F	1	ANTILOCK BRAKE	:		
43-960C FD01-45-860E	1	INSULATOR, MASTER VAC			
43-900A FD04-43-9Z0	1	VALVE,P.B.			
43-902A NA17-43-902	2	RING*O*			
SAG1 FDSSS×	-300	888		- August - A	

	PART NO.	QTY	MODEL/RESTRICTION	MODEL/RESTRICTION	MODEL/RESTRICTION	FROM- PA
	44-010 1-44-0106	1	LEVER, PARKING BRAKE			
1	44-150 1-44-150	1	CABLE, PARKING-FRT			
	94-375 B-44-375A	2	CLIP, PARKING CABLE CHUOUHATSUJO			
+	44-3758 8-44-375	2	CLIP			
FDQ	44-410 1-44-410 D01-44-410A) 1	CABLE(R),RPARK.			- 3901
FD0	1-44-410A	1	CABLE(L),RPARK.			3901-
A (F	1-44-420A D01-44-420B	, 1 1				-3917 3913-
	66-840 1-66-450	1	SWITCH,PARKING LAMP		ŕ	
	3901 FD333* 3913 FD333*	-30(-30(1438 1537			



PART NO.	OTY	MODEL/RESTRICTION	MODEL/RESTRICTION	MODEL/RESTRICTION	FROMETO
1 13-157A 1 8574-13-157		CLIP			
13-421A		HOSE, FUEL MAIN			
N3A1-15-421	1	(ILLUST. NO.1)			
N3A2-13-421	1	(ILLUST, NO.2)			
13-421C N3A1-13-41D	1	HOSE, FUEL			
13-889A N3A2-13-889A	1	PROTECTOR			
13-973 N3A2-13-971A	1	HOSE, DRAIN			
45-111 FD01-45-111	1	PIPE, FUEL-MAIN			
45-112 FD01-45-112	1	PIPE, FUEL-MAIN			
45-115 FD01-45-1158	1	HOSE, FUEL-MAIN PIPE			
45-125 99359-0815	1	HOSE, FUEL			
45 - 11 FD01-45-611A	1	PIPE, FUEL-RETURN			
45-611A FD01-45-612	1	PIPE, FUEL-RETURN			
45-612 99359-0819	1	HOSE, FUEL			
45-711 FD01-45-711	1	PIPE, EVAPORATION			
					L



<u>a</u>	Ю	<u>©</u>	(1)	e	Ð
45-911C	45-910E	45-920A	45-930	45-940	45-91X
Real				62	الثار
		()	C/29	~ (3)@	18 9
				60	100 B
(g)	(b)	<u>(i)</u>	()		
45-960A	45-990	45-970	45-963		
\$ 6	67 Y				1
100					

PART NO.	OTY	MODEL/RESTRICTION	MODEL/RESTRICTION	MODEL/RESTRICTION	FROM-TO
45-712 FD01-45-712A	1	PIPE, EVAPORATOR			(100-1)
45-713A FD01-45-713	1	HOSE, FUEL			
1 45-91X FU01-45-95X	1	HOLDER'E', PIPE-FUEL			
45-910E 45-910E FD01-45-910A	1	HOLDER, PIPE			
45-911C FD01-45-911	9	CLIP,PIPE			
45-920A 45-920A FD01-45-920	1	HOLDER'B',PIPE			
45-930 FD01-45-930	1	HOLDER'C', PIPE			
45-940 45-940 FD01-45-940A	1	HOLDER,PIPE			
45-960A FD01-45-960	1	HOLDER'F',PIPE			
45-963 FD01-45-980	1	HOLDER'J',PIPE			
45-970 FD01-45-970	1	HOLDER'G',PIPE			
1 45-990 FD01-45-990	1	HOLDER'K',PIPE-FUEL			
56-980A 56-980A FD01-56-191A	1	PROTECTOR, PIPE			
1 93-5908 99359-0815M	1	HOSE			

46-	10X
46-058	46-040
46-AT1	64-340A
56-376 - • • · · · · · · · · · · · · · · · · ·	46-010
(500	46-083E 43-152
99952-0922	DA)

	T				T
PART NO.	OTY	MODEL/RESTRICTION	MODEL/RESTRICTION	MODEL/RESTRICTION	FROM- TO
43-152		PIN,SNAP			
FB02-43-152A	2				
1 46-AT1		TAB, CAUTION-CHANGE			1
FD02-46-AT1	1				
1 46-010		LEVER, SELECT			
FD02-46-100C	1				
+					
46-030		KNOB, CHANGE LEVER			
FD02-46-030	1				
46-040		SWITCH, OVER DRIVE CO			
FC07-46-040A	1				
46-058		SCREW, CHANGE LEVER K			
FD02-46-058	2	МОВ			
1 46-083E I		WASHER			
J001-46-051	1				
++					
46-10X		CHANGE COMPLETE			
FD02-46-10XE	1				
46-570A		ROD, SELECTOR-REAR			
FD02-46-570A	1				
56-376		NUT, SELF LOCK			
B001-56-376	4				
1 64-340A I		INDICATOR			İ
FD02-64-350D	1	!			
1					
					1

CAT. AUFA05-03