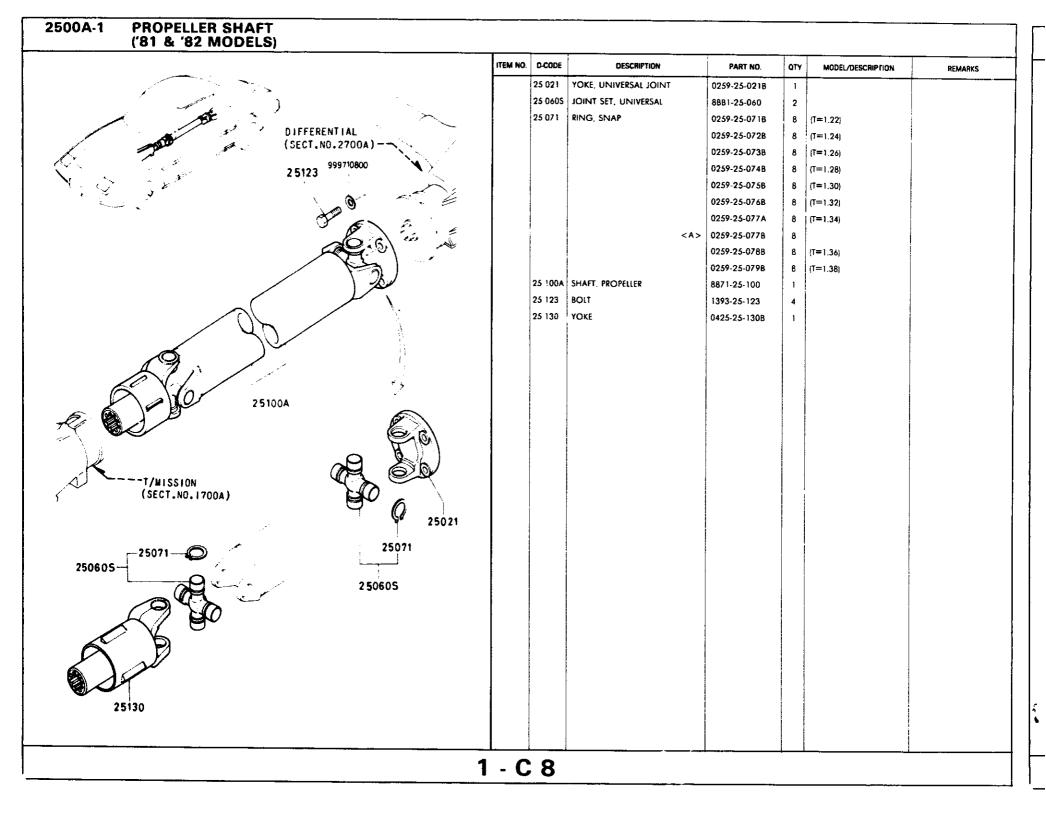
This file is available for free download at http://www.iluvmyrx7.com

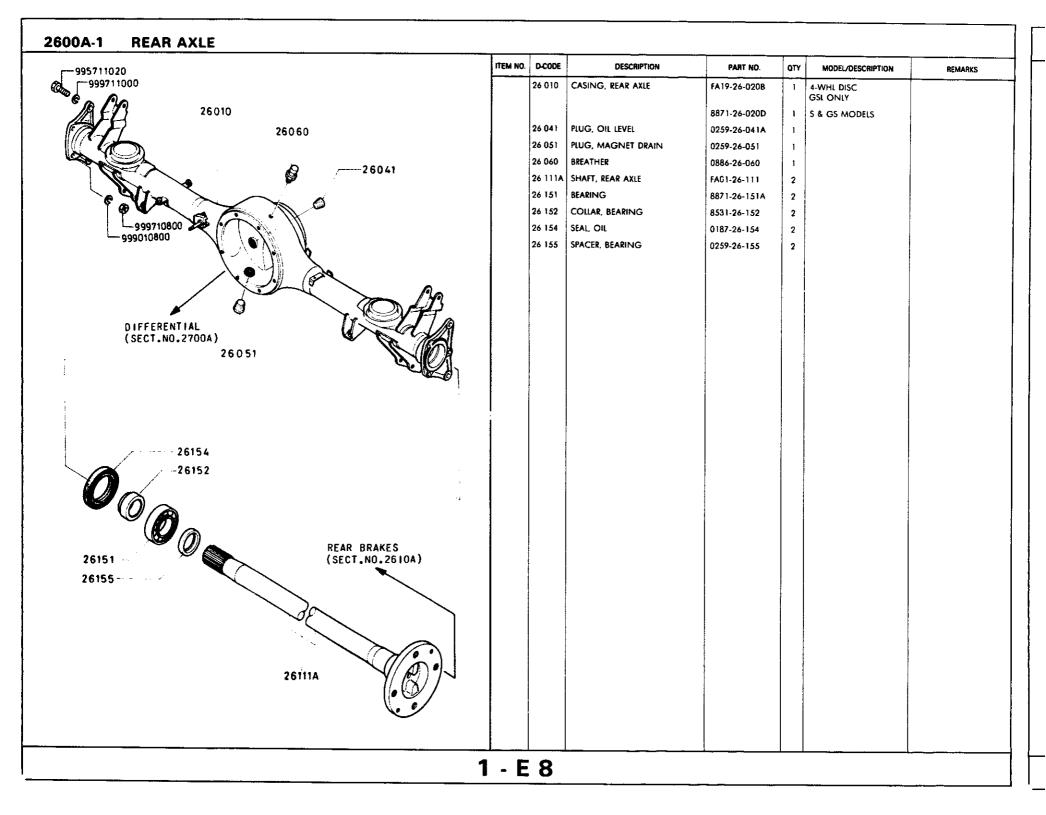


www.iluvmyrx7.com

- E 8 2600A - F 8 2610A - G 8 2610A - H 8 2700A - H 8 2700A - H 8 2700A - H 8 2800A - K 8 2810A - K 9 3410A - H 9 3700A - H 9	PROPELLER SHAFT (*81 & *82 MODELS) A PROPELLER SHAFT (*83 MODEL) REAR AXLE REAR BRAKES (DRUM BRAKE) (*5 & GS) A REAR BRAKES (DISC BRAKE) (GSL) DIFFERENTIAL REAR SUSPENSION STABILIZER STEERING WHEEL STEERING GEAR & COLUMN STEERING LINKAGE FRONT AXLE & BRAKES FRONT AXLE & BRAKES FRONT SUSPENSION CROSS MEMBER & STABILIZER TIRE & JACK ENGINE & TRANSMISSION MOUNTINGS	SECTION HAVE	STATING LOCATON SECT. NO.	SECRON MAKE
- D 8 2500A - E 8 2610A - F 8 2610A - F 8 2610A - F 8 2610A - H 8 2700A - H 8 2700A - H 8 2700A - H 8 2810A - K 9 3410A - H 9 3700A - K 9 4140A - K 9 4160A - K 9 4200A	(181 & 182 MODELS) A PROPELLER SHAFT (183 MODEL) REAR AXLE REAR BRAKES (DRUM BRAKE) (S & GS) A REAR BRAKES (DISC BRAKE) (GSL) DIFFERENTIAL REAR SUSPENSION STABILIZER STEERING WHEEL STEERING GEAR & COLUMN STEERING LINKAGE FRONT AXLE & BRAKES FRONT AXLE & BRAKES FRONT SUSPENSION CROSS MEMBER & STABILIZER TIRE & JACK ENGINE & TRANSMISSION MOUNTINGS			
- E 8 2600A - F 8 2610A - G 8 2610A - H 8 2700A - H 8 2700A - H 8 2700A - H 8 2800A - K 8 2810A - K 9 3410A - H 9 3700A - H 9	(*83 MODEL) REAR AXLE REAR BRAKES IDRUM BRAKE) (S & GS) A REAR BRAKES (DISC BRAKE) (GSL) DIFFERENTIAL REAR SUSPENSION STABILIZER STEERING WHEEL STEERING GEAR & COLUMN STEERING LINKAGE FRONT AXLE & BRAKES FRONT AXLE & BRAKES FRONT SUSPENSION CROSS MEMBER & STABILIZER TIRE & JACK ENGINE & TRANSMISSION MOUNTINGS			
- F B 2610A - G B 2610A - H B 2700A - J B 2800A - K B 2810A - K B 320A - N B 3210A - C 9 3300A - C 9 3400A - E 9 3410A - E 9 3400A - H 9 3900A - I 9 4000A - K 9 4140A - L 9 4160A - M 9 4200A	REAR AXLE REAR AXLE REAR BRAKES (DRUM BRAKE) IS & GS; A REAR BRAKES (DISC BRAKE; (GSL) DIFFERENTIAL REAR SUSPENSION STABILIZER STEERING WHEEL STEERING GEAR & COLUMN STEERING LINKAGE FRONT AXLE & BRAKES FRONT SUSPENSION CROSS MEMBER & STABILIZER THRE & JACK ENGINE & TRANSMISSION MOUNTINGS			
- G 8 2610A - H 8 2700A - J 8 2800A - K 8 2810A - K 8 2810A - K 8 2810A - K 8 3210A - N 8 3210A - N 8 3210A - N 8 3230A - O 9 3400A - E 9 3410A - F 9 3700A - H 9 3900A - H 9 3900A - H 9 4160A - K 9 4160A - M 9 4200A	IS & GS) IS & GS) IS & GS) IS EAR BRAKES (DISC BRAKE) IGSU) DIFFERENTIAL REAR SUSPENSION STABILIZER STEERING WHEEL STEERING GEAR & COLUMN STEERING LINKAGE FRONT AXLE & BRAKES FRONT AXLE & BRAKES FRONT SUSPENSION CROSS MEMBER & STABILIZER TIRE & JACK ENGINE & TRANSMISSION MOUNTINGS			
H B 2700A J B 2800A K B 2810A L B 3200A M B 3210A N B 3210A - C 9 3300A - D 9 3400A - E 9 3410A - F 9 3700A - H 9 3900A - I 9 4000A - K 9 4140A - L 9 4160A - M 9 4200A	A PEAR BRAKES (DISC BRAKE) (GSL) DIFFERENTIAL REAR SUSPENSION STABILIZER STEERING WHEEL STEERING GEAR & COLUMN STEERING LINKAGE FRONT AXLE & BRAKES FRONT AXLE & BRAKES FRONT SUSPENSION CROSS MEMBER & STABILIZER THRE & JACK ENGINE & TRANSMISSION MOUNTINGS			
- J 8 2800A - K 8 2810A - K 8 2810A - K 8 3210A - N 8 3210A - N 8 3210A - N 8 3230A - C 9 3300A - C 9 3300A - C 9 3400A - F 9 3700A - H 9 3900A - I 9 4000A - K 9 4140A - L 9 4160A - M 9 4200A	DIFFERENTIAL REAR SUSPENSION STABILIZER STEERING WHEEL STEERING GEAR & COLUMN STEERING LINKAGE FRONT AXLE & BRAKES FRONT AXLE & BRAKES FRONT SUSPENSION CROSS MEMBER & STABILIZER TIRE & JACK ENGINE & TRANSMISSION MOUNTINGS			
- J 8 2800A - K 8 2810A - K 8 2810A - K 8 3210A - N 8 3210A - N 8 3210A - N 8 3230A - C 9 3300A - C 9 3300A - C 9 3400A - F 9 3700A - H 9 3900A - I 9 4000A - K 9 4140A - L 9 4160A - M 9 4200A	REAR SUSPENSION STABILIZER STEERING WHEEL STEERING GEAR & COLUMN STEERING LINKAGE FRONT AXLE & BRAKES FRONT AXLE & BRAKES FRONT SUSPENSION CROSS MEMBER & STABILIZER TIRE & JACK ENGINE & TRANSMISSION MOUNTINGS			
- K 8 2810A - L 8 3200A - N 8 3210A - N 8 3230A - C 9 3300A - D 9 3400A - E 9 3410A - F 9 3700A - H 9 3900A - I 9 4000A - K 9 4140A - L 9 4160A - M 9 4200A	STABILIZER STEERING WHEEL STEERING GEAR & COLUMN STEERING LINKAGE FRONT AXLE & BRAKES FRONT SUSPENSION CROSS MEMBER & STABILIZER THRE & JACK ENGINE & TRANSMISSION MOUNTINGS			
- L B 3200A - M B 3210A - N B 3230A - C 9 3300A - C 9 3300A - C 9 3400A - E 9 3410A - F 9 3700A - H 9 3900A - H 9 3900A - L 9 4140A - L 9 4160A - M 9 4200A	STEERING WHEEL STEERING GEAR & COLUMN STEERING LINKAGE FRONT AXLE & BRAKES FRONT SUSPENSION CROSS MEMBER & STABILIZER TIRE & JACK ENGINE & TRANSMISSION MOUNTINGS			
- M 8 3210A - N 8 3230A - C 9 3300A - D 9 3400A - E 9 3410A - F 9 3700A - H 9 3900A - I 9 4000A - K 9 4140A - L 9 4160A - M 9 4200A	STEERING GEAR & COLUMN STEERING LINKAGE FRONT AXLE & BRAKES FRONT SUSPENSION CROSS MEMBER & STABILIZER TIRE & JACK ENGINE & TRANSMISSION MOUNTINGS			
- N 8 3230A - C 9 3300A - D 9 3400A - E 9 3410A - F 9 3700A - H 9 3700A - H 9 3900A - I 9 4000A - K 9 4140A - L 9 4160A - M 9 4200A	STEERING LINKAGE FRONT AXLE & BRAKES FRONT SUSPENSION CROSS MEMBER & STABILIZER TIRE & JACK ENGINE & TRANSMISSION MOUNTINGS			
- D 9 3400A - E 9 3410A - F 9 3700A - H 9 3700A - H 9 3900A - H 9 4000A - K 9 4140A - L 9 4160A - M 9 4200A	FRONT SUSPENSION CROSS MEMBER & STABILIZER TIRE & JACK ENGINE & TRANSMISSION MOUNTINGS			
- D 9 3400A - E 9 3410A - F 9 3700A - H 9 3700A - H 9 3900A - H 9 4000A - K 9 4140A - L 9 4160A - M 9 4200A	FRONT SUSPENSION CROSS MEMBER & STABILIZER TIRE & JACK ENGINE & TRANSMISSION MOUNTINGS			
- E 9 3410A - F 9 3700A - H 9 3900A - I 9 4000A - K 9 4140A - L 9 4160A - M 9 4200A	CROSS MEMBER & STABILIZER TIRE & JACK ENGINE & TRANSMISSION MOUNTINGS			
- F 9 3700A - H 9 3900A - I 9 4000A - K 9 4140A - L 9 4160A - M 9 4200A	TIRE & JACK ENGINE & TRANSMISSION MOUNTINGS			
- H 9 3900A - I 9 4000A - K 9 4140A - L 9 4160A - M 9 4200A	ENGINE & TRANSMISSION MOUNTINGS			
- 19 4000A - K 9 4140A - L 9 4160A - M 9 4200A	TRANSMISSION MOUNTINGS			
- K 9 4140A - L 9 4160A - M 9 4200A				
- L 9 4160A - M 9 4200A	EXHAUST SYSTEM			
M 9 4200A	CLUTCH RELEASE & MASTER CYLINDER			
	ACCELERATOR CONTROLS			
	FUEL TANK			
- N 9 4300A	CLUTCH & BRAKE			
C10 4340A	TANDEM MASTER CYLINDER & VACUUM POWER ASSIST SYSTEM			
- DIO 4360A	BRAKE PIPINGS (REAR DRUM BRAKE)			
E10 4360A	(S. GS) A BRAKE PIPINGS (REAR DISC BRAKE)			
- F10 4400A	IGSU PARKING BRAKE SYSTEM			
	FUEL PIPINGS			
•	CHANGE CONTROLS (AUTOMATIC)			
1				
	:			



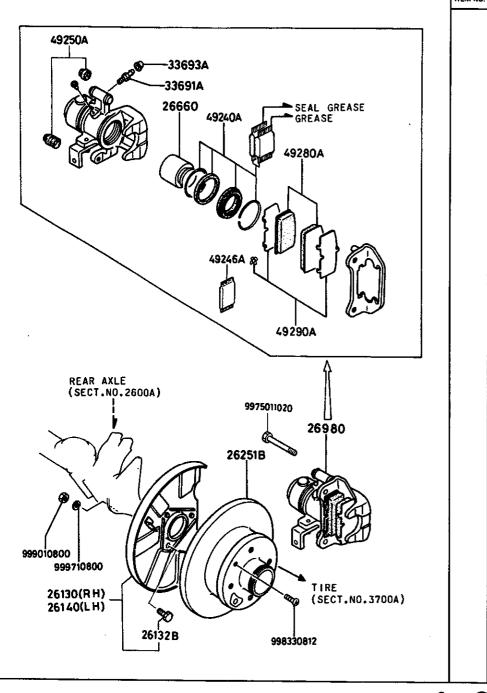
DAA-1 PROPELLER SHAFT ('83 MODEL)	ITEM NO.	D-CODE	DESCRIPTION	PART NO.	άτγ	MODEL/DESCRIPTION	REMARKS
			SHAFT, PROPELLER	M026-25-100	1		
		25 123	BOLT	1456-25-123	4		
		25 125	NUT	1456-25-125	4		
A DE NO							
	ľ						
25123							
999710800					İ		
25125							
1 Kal							
a har a							
DIFFERENTIAL (SECT.NO.2700A)							
6 Vilon	1						
25100							
(SECT.NO.1700A)							
(SCOT MU . TTUUR J							
				1			



2610A-1 REAR BRAKES (DRUM BRAKE) (S & GS)

ITEM NO.						
		DESCRIPTION	PART NO.	QTY	MODEL/DESCRIPTION	REMARKS
	26 132B		3728-26-132	8		
			FA01-26-251	2		
	26 280			1		
				1		
	1			2		
				2		
				4		
				2		
			FA01-26-341	2		
	1 1		1011-26-342	2		
	1 1		FA01-26-345	4		
			FA01-26-391	4		
	26 6 10A		FA01-26-610A	T		
			FA01-26-710A	1		
	;		9961-11-500	1		
	i		1175-26-615	2		
	26 630		FA01-26-630	11		
			FA01-26-640	1		
		BOOT SET	BB62-89-334	2		
	26 800	LEVER (R), OPERATING	FA01-26-800	1		
		LEVER (I.), OPERATING	FA01-26-810	I		
	26 808	LEVER (R), PAVVL	FA01-26-808	י		
		LEVER (L), PAVVL	FA01-26-818	1		
	26 832		FA01-26-832	11		
			GA02-26-832	1		
			0613-26-922	3		
	1		0259-33-691	2		
	33 693A	CAP, BLEEDER SCREW	0259-33-693	2		
					ļ	
					1	
1 - F	8					
		26 288 26 288C 26 310 26 315 26 341 26 342 26 345 26 391 26 610A 26 610J 26 610J 26 615 26 630 26 6815 26 800 26 808 26 832 26 922 33 691A	26 280 PLATE (R), BRAKE BACK PLATE (I), BRAKE BACK 26 288 PLUG, BACK PLATE 26 288 PLUG 26 310 SHOE, BRAKE 26 315 SPRING, BRAKE BACK 26 341 SPRING, RETURN-UPPER 26 342 SPRING, RETURN-LOWER 26 343 SPRING, RETURN-LOWER 26 344 SPRING, BRAKE SHOE 26 345 SPRING, BRAKE SHOE 26 346 SPRING, RETURN-LOWER 26 347 SPRING, RETURN-LOWER 26 348 SPRING, BRAKE SHOE 26 349 PIN, BRAKE SHOE 26 410 BALL, STEEL 26 610 BALL, STEEL 26 615 GASKET, WHEEL CYLINDER 26 616 BOOT SET 26 801 LEVER (R), OPERATING LEVER (I), OPERATING LEVER (Q), PAVVL 26 802 PIN (I) 26 803 LEVER (R), PAVVL 26 832 PIN (I) 26 832 PIN (I) 26 833 691A SCREW, BLEEDER 33 693A CAP, BLEEDER SCREW	26 280 PLATE (R), BRAKE BACK FA01-26-280 PLATE (L), BRAKE BACK FA01-26-290 26 288 PLUG 3445-26-288 26 288C PLUG 3445-26-288 26 315 SHOE, BRAKE FA01-26-382 26 315 SHOE, BRAKE FA01-26-382 26 315 SPRING, BRAKE BACK GA02-26-315 26 341 SPRING, RETURN-UPPER FA01-26-341 26 342 SPRING, RETURN-LOWER 1011-26-342 26 345 SPRING, RETURN-LOWER 1011-26-342 26 345 SPRING, RETURN-LOWER 1011-26-342 26 345 SPRING, RETURN-LOWER 1011-26-341 26 345 SPRING, RETURN-LOWER 1011-26-341 26 345 SPRING, RETURN-LOWER 1011-26-342 26 345 SPRING, RETURN-LOWER 101-26-345 26 400 CYLINDER (R), WHEEL FA01-26-610 26 415 BALL, STEEL 961-11-500 26 401 BALL, STEEL 961-11-500 26 615 BOOT SET B862-89-334 26 800 LEVER (R), OPERATING FA01-26-630 LEVER (L), OPERATING FA01	26 251 DRUM, BRAKE FA01-26-251 2 26 280 PLATE (R), BRAKE BACK FA01-26-280 1 26 288 PLUG, BACK PLATE 0710-26-288 2 26 310 SHOE, BRAKE FA01-26-382 4 26 315 SPRING, BRAKE BACK GA02-26-315 2 26 315 SPRING, RETURN-UPPER FA01-26-341 2 26 341 SPRING, RETURN-UPPER FA01-26-341 2 26 345 SPRING, RETURN-UPPER FA01-26-341 2 26 345 SPRING, RETURN-UWPER FA01-26-341 2 26 345 SPRING, RETURN-UWPER FA01-26-341 2 26 345 SPRING, RETURN-UWPER FA01-26-341 4 26 345 SPRING, REAKE SHOE FA01-26-345 4 26 610 RALL STEEL 9961-11-500 1 26 610 BALL, STEEL 9961-11-500 1 26 613 GOOT SET B862-89-334 2 26 613 BOOT SET B862-89-334 2 26 808 LEVER (I), OPERATING FA01-26-810 1 12 6 802 LE	26 251 DRUM. BRAKE FA01-26-251 2 26 280 PLATE (R). BRAKE BACK FA01-26-200 1 26 288 PLUG. BACK PLATE 0710-26-288 2 26 286 CRUG 3468-26-288 2 26 310 SHOE, BRAKE FA01-26-387 4 26 315 SPRING, BRAKE BACK GA02-26-315 2 26 341 SPRING, RETURN-UPPER FA01-26-341 2 26 343 SPRING, RETURN-UPPER FA01-26-341 2 26 344 SPRING, RETURN-UPPER FA01-26-341 2 26 345 SPRING, RETURN-UPPER FA01-26-341 2 26 345 SPRING, RETURN-UPPER FA01-26-342 2 26 435 SPRING, RETURN-UPPER FA01-26-342 2 26 410 RUL FA01-26-310 1 26 410 RUL FA01-26-310 1 26 410 BALL STEEL SPRINC FA01-26-410 1 26 610 BAUSTER (WHEL CYLINDER FA01-26-400 1 26 610 BAUSTER (WHEL CYLINDER FA01-26-810 1 LEVER (R), OPER

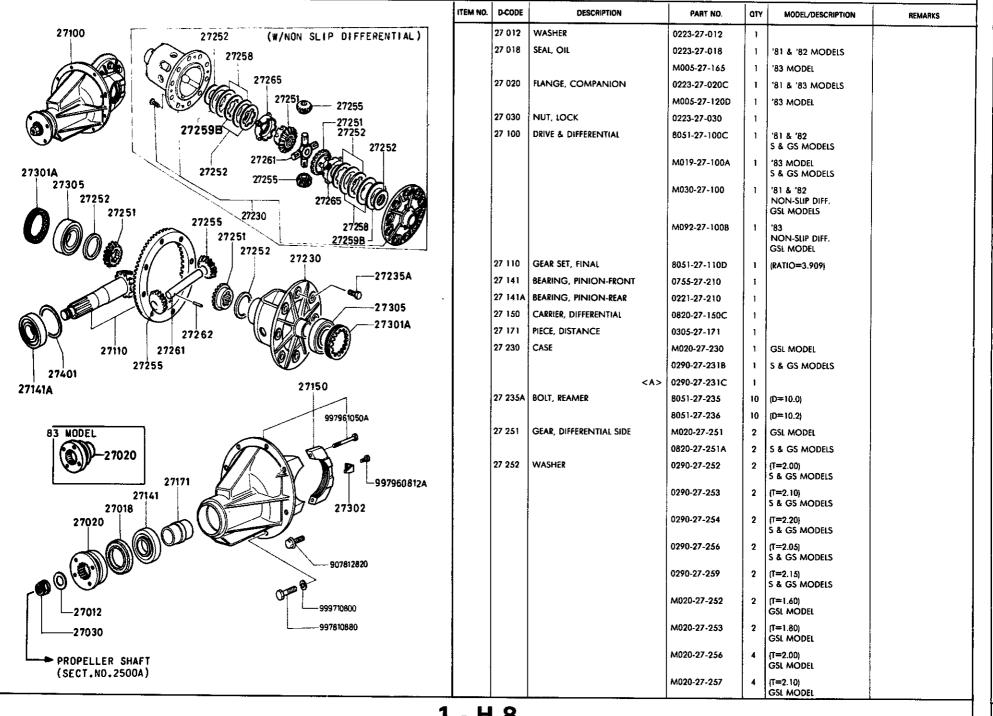
2610AA-1 REAR BRAKES (DISC BRAKE) (GSL)



NO.	D-CODE	DESCRIPTION	PART NO.	OTY	MODEL/DESCRIPTION	REMARKS
:	26 130	COVER, DUST (R)	FA18-26-130	1		·····
	26 132B	BOLT	3728-26-132	6		
	26 140	COVER, DUST (L)	FA18-26-140	1		
:	26 251B	PLATE, DISC	FA18-26-251	2		
:	26 6660	PISTON	FA18-26-660	2		
:	26 980	BRAKE (R), DISC	FA18-26-980A	1		
		BRAKE (L), DISC	FA18-26-990A	1		
:	33 691A	SCREW, BLEEDER	0233-33-691	2		
		CAP, BLEEDER SCREW	0259-33-693	2		
	49 240A	SEAL, KIT	FA18-49-240	1		
		GREASE	FA18-49-270	1		
		BOOT KIT	FA18-49-250	11		
		PAD, SUB SET	FA18-49-280A	11		
4	49 290A	ATTACHMENT-PAD	FA18-49-290	1		

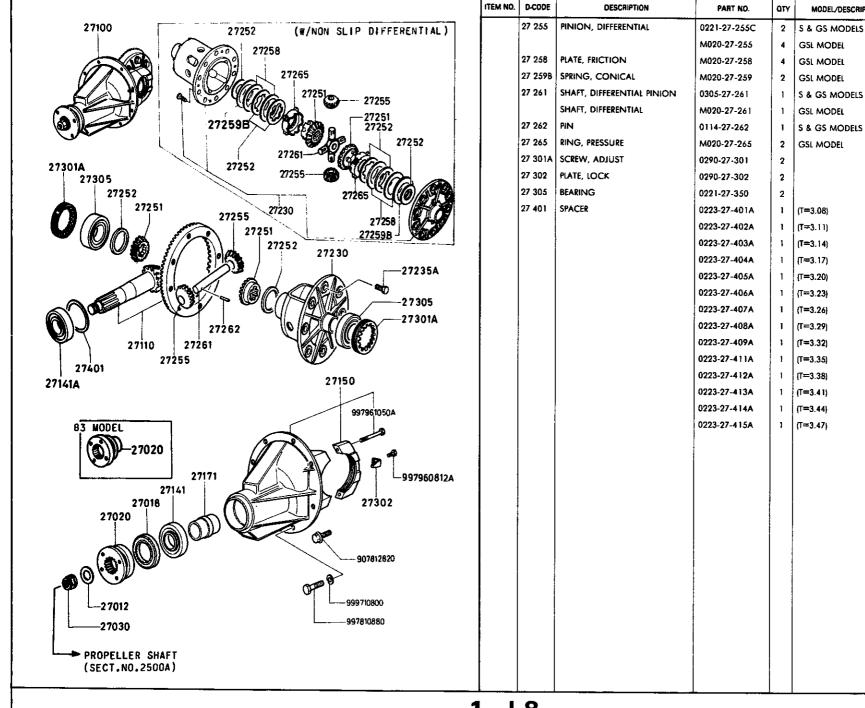
1 - G 8

2700A-1 DIFFERENTIAL



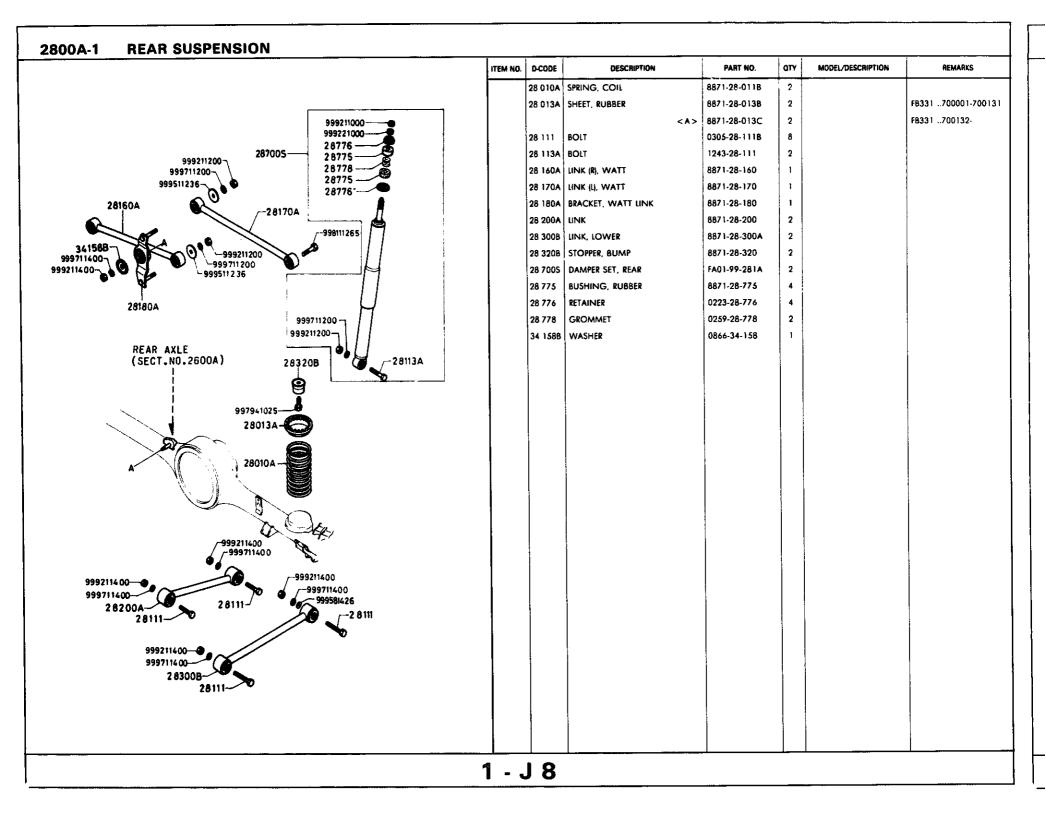
1 - H 8

2700A-2 DIFFERENTIAL



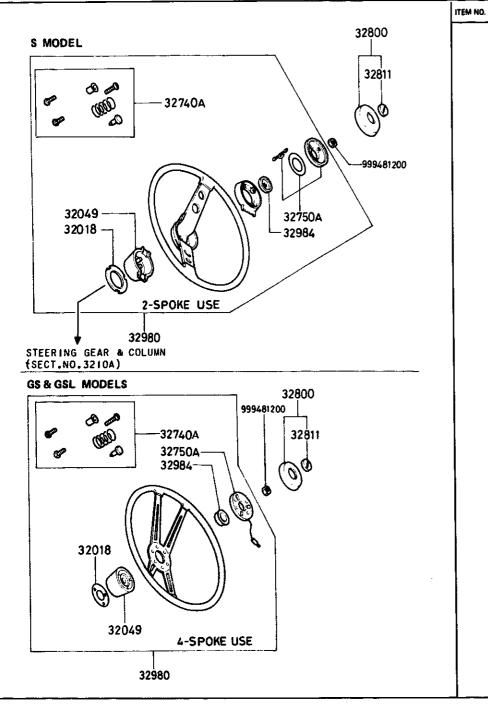
MODEL/DESCRIPTION

REMARKS



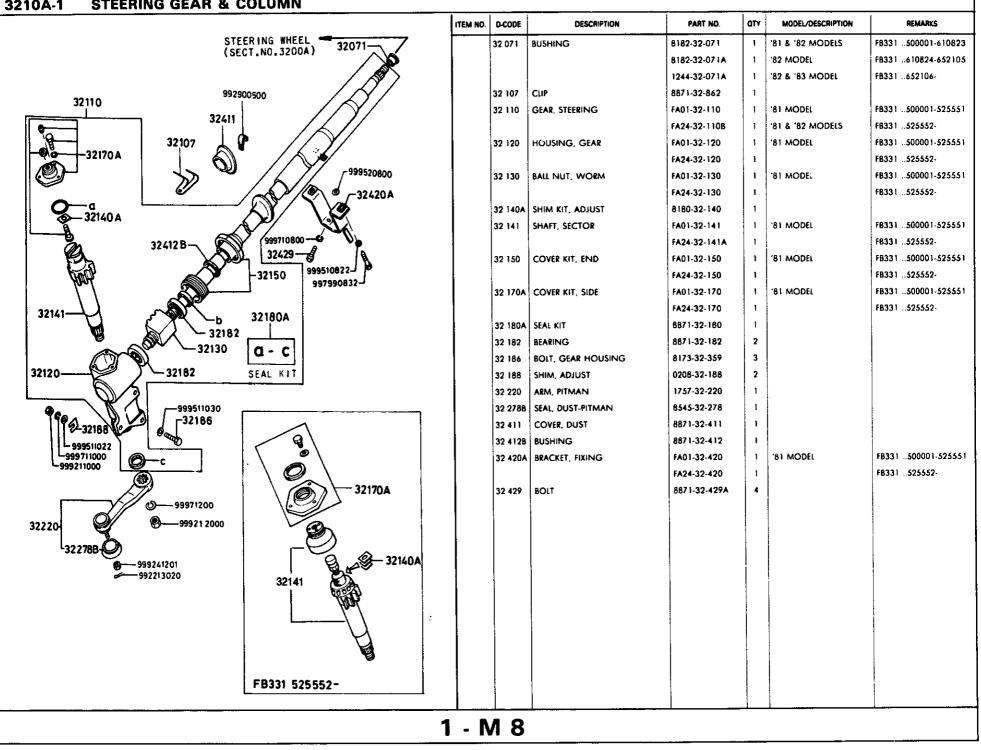
2810A-1 STABILIZER							
	ITEM NO.	D-CODE	DESCRIPTION	PART NO.	ατγ	MODEL/DESCRIPTION	REMARKS
		28 101	STABILIZER	8980-28-151	1	(16MM) (0.63 INCH) '81 MODEL THRU OCT. '80 PROD.	FB331500001-510972
				8871-28-151A	1	(18MM) (0.71 INCH) '81 & '82 MODELS	
				FA01-28-151	1	(15MM) (0.59 INCH) '83 MODEL	FB331501693-
	:	28 102	BUSHING, RUBBER	FA01-28-156	2	(FOR 15MM STABILIZER)	FB331501693-
				8871-28-156	2	181 & 182 MODELS	
					2	(FOR 17MM STABILIZER) 183 MODEL	
				8980-28-156		(FOR 16MM STABILIZER) '81 MODEL	FB331500001-510972
28101		28 120	BRACKET, CONTROL LINK	FA01-28-120A	2	'81 MODEL	FB331507335-510972
				FA01-28-120B	2	'81 MODEL	FB331510973+ FB331500001-507334
998591018 A 997801020 9980308145		28 155	BRACKET, STABILIZER SUPPORT	6871-28-120B FA01-28-155	2	BT MODEL	FB331501693-
999601020 99980308145 9999401001 - 28776A		20 133	BRACKET, STABILIZER SOFTORT	8871-28-155	2	'81 MODEL	FB331500001-510972
28775A		28 157	SPACER, STABILIZER	8871-28-157	2		
28120				0710-28-775	8		
28102-00-28776A		28 776A	RETAINER, STABILIZER	0710-28-776	8		
28155 28157 999711000 997801040 REAR AXLE (SECT.NO.2600A) 999010800 999020800 999020800							
	-	0					

3200A-1 STEERING WHEEL

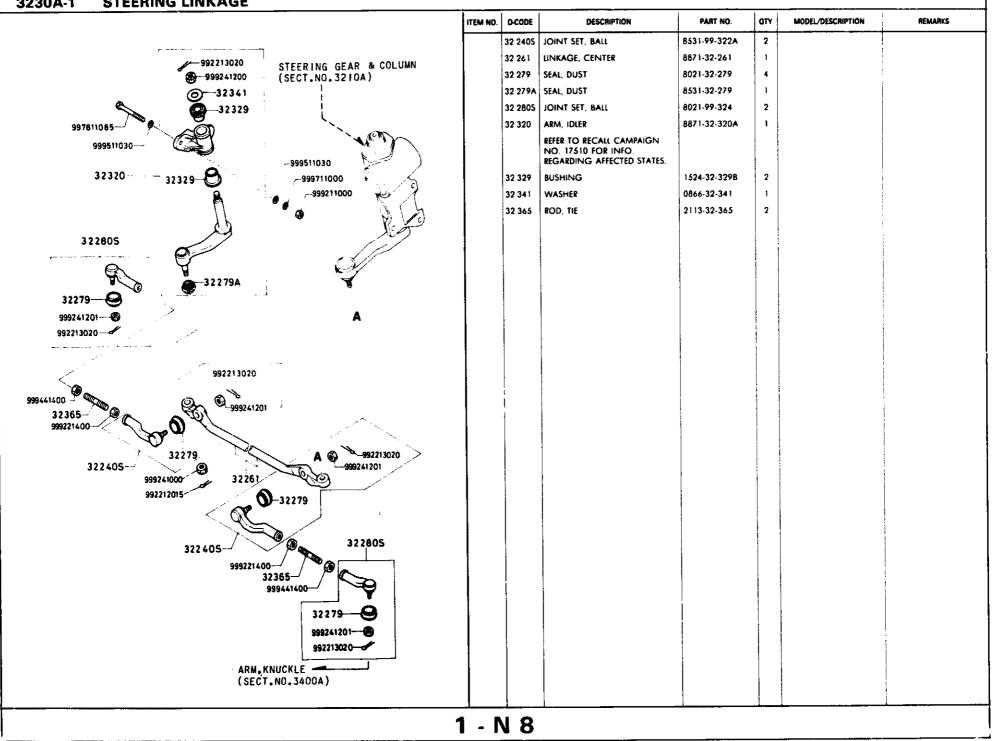


BLACK 32 740A SET-SCREW 32 750A SET-HORN 32 800 CAP, HORN BLACK 32 811 32 980 BOSS, STEERIN BLACK	Image: Simple interval int	D-0	ODE	DESCRIPTION	PART NO.	άτγ	MODEL/DESCRIPTION	REMARKS
BLACK 32 740A SET-SCREW 32 750A SET-HORN 32 800 CAP, HORN BLACK 32 811 32 980 BOSS, STEERIN BLACK	ER. WHEEL CORE 8532-32-049 1 [2-SPOKE USE] S. MODEL NACK 00 1 [4-SPOKE USE] GS & GSL MODELS 00 1 [4-SPOKE USE] GS & GSL MODELS 00 1 [2-SPOKE USE] GS & GSL MODELS 00 1 [2-SPOKE USE] GS & GSL MODELS 00 1 [2-SPOKE USE] S. MODEL 8871-32-740B 1 [2-SPOKE USE] GS & GSL MODELS 10RN 8532-32-750 1 [2-SPOKE USE] S. MODEL 8871-32-750 1 [2-SPOKE USE] S. MODELS [3-SPOKE USE] S. MODELS HORN 8531-32-800 1 [2-SPOKE USE] S. MODELS BLACK 01 [3-SPOKE USE] S. MODELS [3-SPOKE USE] S. MODELS BLACK 01 [3-SPOKE USE] S. STANDARD [4-SPOKE USE] S. STANDARD BLACK 00 [3-SPOKE, LEATHER] GS & GSL MODELS [3-SPOKELS] STANDARD BLACK 00 [3-SPOKE, URETHANE] S. MODEL [3-SPOKE, URETHANE] S. MODEL BLACK 00 [2-SPOKE, URETHANE] S. MODEL [3-SPOKE, URETHANE] S. MODEL BLACK 00 [2-SPOKE, USE] S. MODEL [3-SPOKE] S. MODEL BLACK 00 [32 (018	TERMINAL	8532-32-018	1		
BLACK 32 740A SET-SCREW 32 750A SET-HORN 32 800 CAP, HORN BLACK 32 811 32 980 BOSS, STEERIN BLACK	ILACK 00 I S MODEL 8871-32-049C 1 [4-SPOKE USE] GS & GSL MODELS 00 I [2-SPOKE USE] S MODEL 8532-32-7400 1 [2-SPOKE USE] S MODEL 8871-32-7408 1 [4-SPOKE USE] S MODEL 8871-32-750 1 [4-SPOKE USE] S MODEL HORN 6532-32-750 1 [2-SPOKE USE] S MODEL 8871-32-750 1 [4-SPOKE USE] GS & GSL MODELS HORN 8531-32-800 1 [2-SPOKE USE] GS & GSL MODELS BLACK 01 I Image: Second Se				UA47-32-018	1		
32 740A SET-SCREW 32 750A SET-HORN 32 800 CAP, HORN BLACK 32 811 BLACK BLACK BLACK BLACK BLACK BLACK	8871-32-049C 1 [4-SPOKE USE] GS & GSL MODELS 00 1 [2-SPOKE USE] S MODEL 8871-32-740B 1 [2-SPOKE USE] S MODELS HORN 8532-32-750 1 [2-SPOKE USE] GS & GSL MODELS HORN 8532-32-750 1 [2-SPOKE USE] GS & GSL MODELS HORN 8531-32-800 1 [2-SPOKE USE] GS & GSL MODELS BLACK 01 1 BLACK 00 1 <td>32</td> <td>049</td> <td>COVER, WHEEL CORE</td> <td>8532-32-049</td> <td>1</td> <td></td> <td></td>	32	049	COVER, WHEEL CORE	8532-32-049	1		
32 750A SET-HORN 32 800 CAP, HORN BLACK 32 811 BLACK 32 980 BOSS, STEERIN BLACK BLACK BLACK	OO GS & GSL MODELS 00 I (2-SPOKE USE) S MODEL 8871-32-7408 I (4-SPOKE USE) GS & GSL MODELS 8071-32-7408 I (4-SPOKE USE) GS & GSL MODELS 8071-32-750 I (4-SPOKE USE) S MODEL 8871-32-750 I (4-SPOKE USE) GS & GSL MODELS HORN 8531-32-800 I (2-SPOKE USE) GS & GSL MODELS HORN 8531-32-800 I (2-SPOKE USE) GS & GSL MODELS BLACK 01 I (4-SPOKE USE) GS & GSL MODELS BLACK 01 I I BLACK 01 I I BLACK 00 I I I <td></td> <td></td> <td>BLACK</td> <td>00</td> <td>1</td> <td></td> <td></td>			BLACK	00	1		
32 750A SET-HORN 32 800 CAP, HORN BLACK 32 811 BLACK 32 980 BOSS, STEERIN BLACK BLACK BLACK	ACREW 8532-32-740 1 [2-SPOKE USE] S MODEL 8871-32-7408 1 [4-SPOKE USE] GS & GSL MODELS HORN 8532-32-750 1 [2-SPOKE USE] S MODEL 8871-32-750 1 [2-SPOKE USE] S MODEL HORN 8531-32-800 1 [2-SPOKE USE] GS & GSL MODELS BLACK 01 1 BLACK 01 1 S, STEERING WHEEL 8180-32-9808 1 [4-SPOKE, URETHINE] GS & GSL MODELS BLACK 00 1 [5 S GSL MODELS BLACK 00 1 [4-SPOKE, URETHINE] GS & GSL MODELS BLACK 00 1 [2-SPOKE, URETHINE] GS & GSL MODELS BLACK 00 1 [2-SPOKE, URETHINE] S MODEL BLACK 00 1 [2-SPOKE, URETHINE] S MODEL BLACK 00 1 [2-SPOKE, URETHINE] S MODEL BLACK 00 1	ļ			8871-32-049C	1		
32 750A SET-HORN 32 800 CAP, HORN BLACK 32 811 BLACK 32 980 BOSS, STEERIN BLACK BLACK BLACK	B871-32-740B I [4-SPOKE USE] GS & GSL MODELS HORN B532-32-750 I [2-SPOKE USE] S MODEL B871-32-750 I [2-SPOKE USE] GS & GSL MODELS HORN B531-32-800 I [2-SPOKE USE] GS & GSL MODELS HORN B531-32-800 I [2-SPOKE USE] GS & GSL MODELS BLACK 01 I [4-SPOKE USE] GS & GSL MODELS BLACK 01 I [4-SPOKE USE] GS & GSL MODELS BLACK 01 I [4-SPOKE USE] GS & GSL MODELS BLACK 00 I [4-SPOKE, URETHINE] GS & GSL MODELS BLACK 00 I [4-SPOKE, LEATHER] GS & GSL MODELS BLACK 00 I [4-SPOKE, LEATHER] GS & GSL MODELS BLACK 00 I [2-SPOKE, URETHANE] S MODEL BLACK 00 I [2-SPOKE USE] S MODEL	1			00			
32 800 CAP, HORN BLACK 32 811 EMBLEM 32 980 BOSS, STEERIN BLACK BLACK BLACK	HORN 8532-32-750 1 [2-SPOKE USE] S MODEL 8871-32-750 1 (4-SPOKE USE) GS & GSL MODELS HORN 8531-32-800 1 [2-SPOKE USE] GS & GSL MODELS BLACK 01 1 [2-SPOKE USE] S MODEL BLACK 01 1 [4-SPOKE USE] GS & GSL MODELS BLACK 01 1 [4-SPOKE USE] GS & GSL MODELS BLACK 01 1 [4-SPOKE, URETHINE] GS & GSL MODELS BLACK 01 1 [4-SPOKE, URETHINE] GS & GSL MODELS BLACK 00 1 [4-SPOKE, LEATHER] GS & GSL MODELS BLACK 00 1 [4-SPOKE, LEATHER] GS & GSL MODELS BLACK 00 1 [2-SPOKE, URETHINE] GS & GSL MODELS BLACK 00 1 [2-SPOKE, URETHANE] S MODEL BLACK 00 1 [2-SPOKE, URETHANE] S MODEL BLACK 00 1 [2-SPOKE, USE] S MODEL BLACK 00 1 [2-SPOKE, USE] S MODEL BLACK 00 1 [2-SPOKE USE] S MODEL BLACK 00 1 [2-SPOKE USE] S MODEL	32	740A	SET-SCREW	8532-32-740	1		
32 800 CAP, HORN BLACK 32 811 EMBLEM 32 980 BOSS, STEERIN BLACK BLACK BLACK	B871-32-750 1 (4-SPOKE USE) GS & GSL MODELS HORN B531-32-800 1 (2-SPOKE USE) S MODEL BLACK 01 (4-SPOKE USE) GS & GSL MODELS BLACK 01 (4-SPOKE USE) GS & GSL MODELS BLACK 01 (4-SPOKE USE) GS & GSL MODELS BLACK 01 (4-SPOKE, URETHINE) GS & GSL MODELS BLACK 00 (4-SPOKE, URETHANE) S MODEL BLACK 00 (2-SPOKE, USE) S MODEL BLACK 00 (2-SPOKE USE) S MODEL BLACK 00 (2-SPOKE USE) S MODEL BLACK 00 (2				8871-32-7408	1		
BLACK 32 B11 EMBLEM 32 980 BOSS, STEERIN BLACK BLACK BLACK	HORN 8531-32-800 1 [2-SPOKE USE] S MODEL BLACK 01	32	750A	SET-HORN	8532-32-750	1		
BLACK BLACK 32 811 EMBLEM 32 980 BOSS, STEERIN BLACK BLACK	BLACK 01 S MODEL BLACK 01 I S, STEERING WHEEL 8180-32-980B 1 BLACK 00 I GS & S12-32-980 1 I CUP 8532-32-984 1 I BLACK 00 I I <t< td=""><td></td><td></td><td></td><td>8871-32-750</td><td>1</td><td></td><td></td></t<>				8871-32-750	1		
BLACK 32 811 EMBLEM 32 980 BOSS, STEERIN BLACK BLACK BLACK	8871-32-800 1 (4-SPOKE USE) GS & GSL MODELS BLACK 01 1 LEM 8531-32-811 1 S, STEERING WHEEL 8180-32-980B 1 (4-SPOKE, URETHINE) GS & GSL MODELS BLACK 00 1 BLACK 00 <td>32</td> <td>800</td> <td>CAP, HORN</td> <td>8531-32-800</td> <td>1</td> <td></td> <td></td>	32	800	CAP, HORN	8531-32-800	1		
32 B11 EMBLEM 32 980 BOSS, STEERIN BLACK BLACK BLACK	BLACK 01 I JEM 8531-32-811 1 JEM 8531-32-811 1 S, STEERING WHEEL 8180-32-980B 1 (4-SPOKE, URETHINE) GS & GSL MODELS BLACK 00 I GUP 8532-32-984 1 I BLACK 00 I I BLACK 00 I I BLACK 00 I I BLACK 00 I I BLACK 00 <			BLÄČK	01			
32 811 EMBLEM 32 980 BOSS, STEERIN BLACK BLACK BLACK	LEM 8531-32-811 1 S, STEERING WHEEL 8180-32-980B 1 (4-SPOKE, URETHNE) GS & GSL MODELS STANDARD BLACK 00					1		
32 980 BOSS, STEERIN BLACK BLACK BLACK	S. STEERING WHEEL 8180-32-980B 1 (4-SPOKE, URETHINE) GS & GSL MODELS STANDARD BLACK 00	1			-			
BLACK BLACK BLACK	BLACK O0 GS & GSL MODELS STANDARD BLACK 00 1 [4-SPOKE, LEATHER] GS & GSL MODELS OPTIONAL BLACK 00 2 BLACK 00 1 [2-SPOKE, URETHANE] S MODEL BLACK 00 2 BLACK 00 1 [2-SPOKE, URETHANE] S MODEL BLACK 00 2 BLACK 00 3 GS & S32-32-984 1 (2-SPOKE USE) S MODEL BLACK 00 3 BLACK 00 3 GS & GS1 MODEL 3 3 BLACK 00 3 3 BLACK 00 3 3							
BLACK BLACK	8344-32-980B 1 [4-SPOKE, LEATHER] GS & GSL MODELS OPTIONAL BLACK 00 1 8349-32-980 1 (2-SPOKE, URETHANE) S MODEL 00 2 BLACK 00 1 CUP 8532-32-984 1 (2-SPOKE USE) S MODEL 5 MODEL 8871-32-984 1 (4-SPOKE USE)	32	980	BOSS, STEERING WHEEL	8180-32-980B	1	GS & GSL MODELS	
BLACK	BLACK O0 GS & GSL MODELS OPTIONAL BLACK 00 1 (2-SPOKE, URETHANE) S MODEL BLACK 00 2 2 CUP 8532-32-984 1 (2-SPOKE USE) S MODEL 8871-32-984 1 (4-SPOKE USE)			BLACK	00			
BLACK	8349-32-980 1 (2-SPOKE, URETHANE) S MODEL BLACK 00 1 (2-SPOKE USE) S MODEL CUP 8532-32-984 1 (2-SPOKE USE) S MODEL 8871-32-984 1 (4-SPOKE USE)				8344-32-9808	1	GS & GSL MODELS	
	BLACK 00 S MODEL CUP 8532-32-984 1 (2-SPOKE USE) S MODEL 8871-32-984 1 (4-SPOKE USE)			BLACK	00			
	CUP 8532-32-984 1 (2-SPOKE USE) S MODEL 8871-32-984 1 (4-SPOKE USE)				8349-32-980	1		
	S MODEL 8871-32-984 1 (4-SPOKE USE)			BLACK	00			
32 984 SET, CUP		32	984	SET, CUP	8532-32-984	1	S MODEL	
					8871-32-984	1		

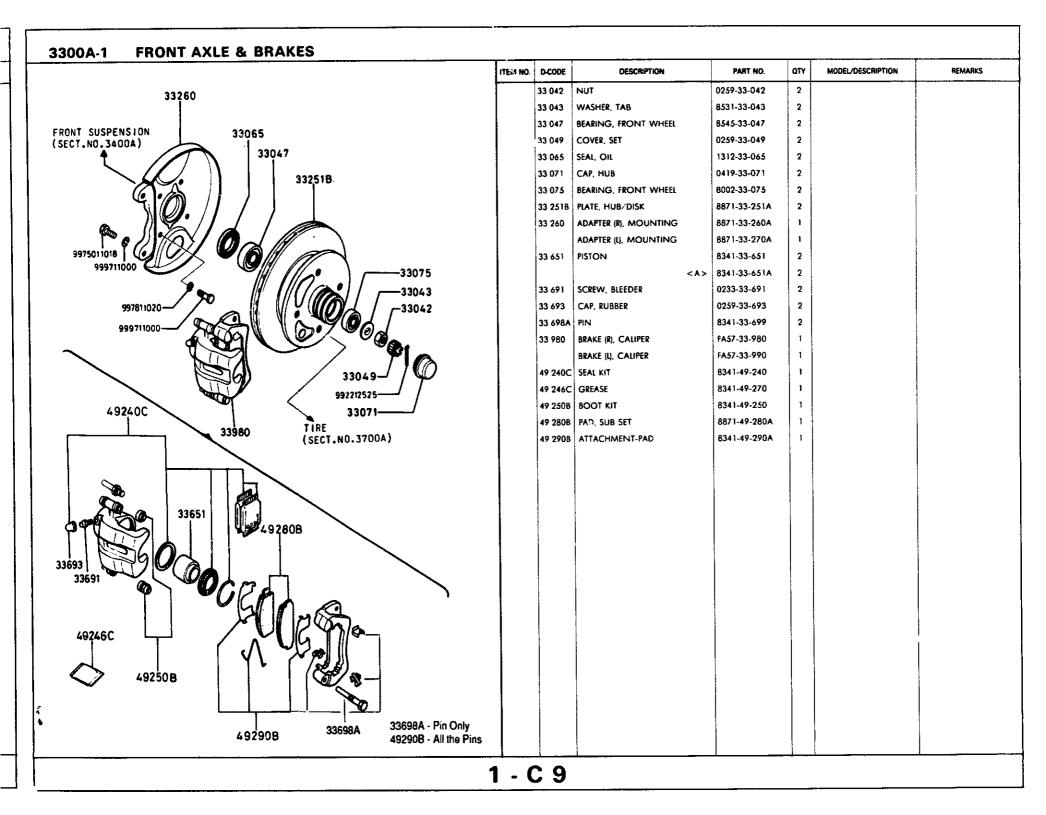
3210A-1 **STEERING GEAR & COLUMN**



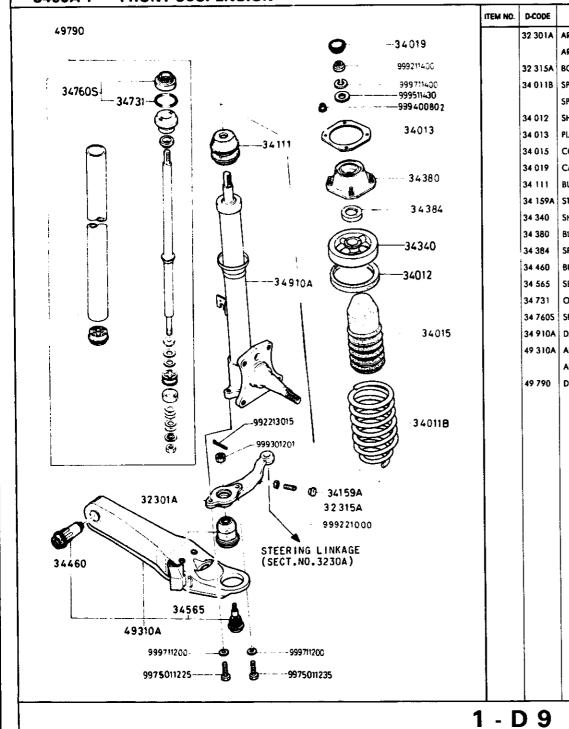
STEERING LINKAGE 3230A-1



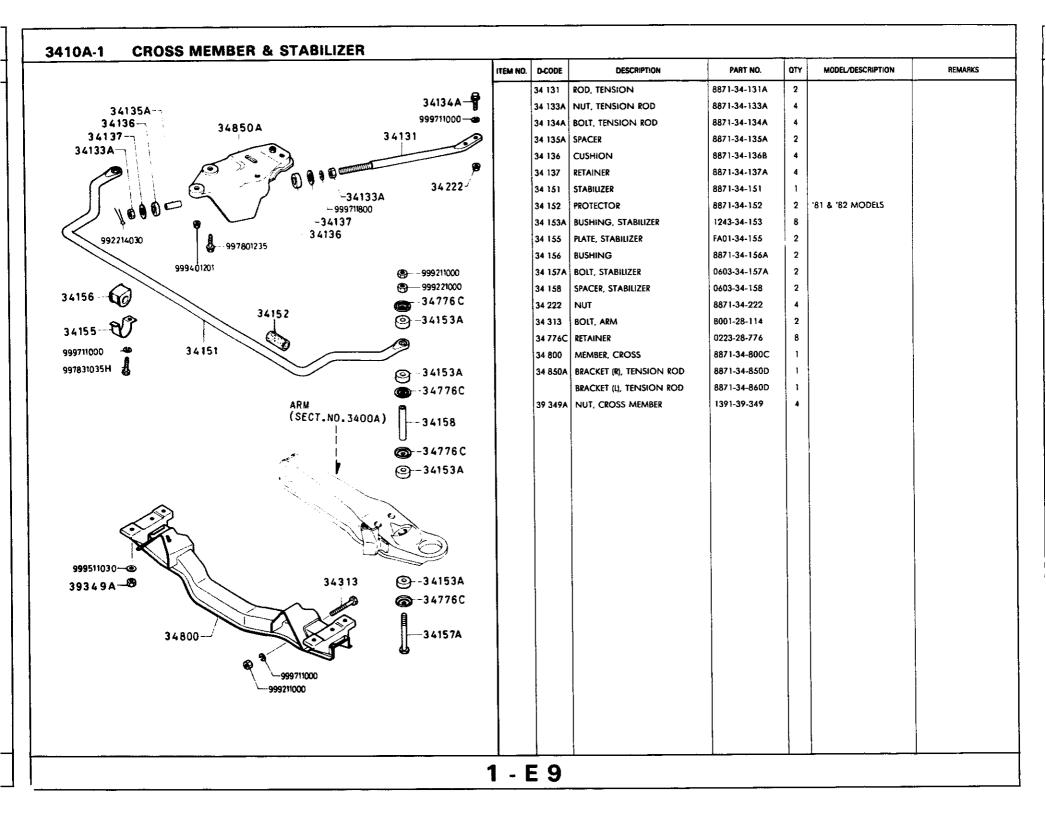
Mill Milling M				SEC	SECTION INDEX - CHASSIS							
C4 3200. HOMULE SWATT C4 3200. HORULE SWATT C4 3200. HAR ANDEL C4 3200. HAR ANDEL C4 3200. HAR ANDEL C5 3200. HAR ANDEL C6 3200. HAR ANTE C5 G 310. HAR ANTE C5 G 310. HAR ANTE C6 3200. HAR SUSPENSION C7 3200. HAR SUSPENSION C7 3200. STEERING WHARE C7 3200. STEERING WHARE C7 3200. FONT ANLE & BRAISS C7 3200. HONT ANLE & BRAISS C7 3200. HONT SUSPHSION C7 3200. HONT SUSPHSION C8 3200. HONT SUSPHSION C9 4200. HONT SUSPHSION C9 HONT		HEET. HO.		STARTING	·····		STAITING	SECT. NO.	SECTION NAME			
0.1 2000 HOPENEE SHATT 1 20100 HER ANDEL 1 20100 HER ANEL 1 20100 HER ANEL 1 20100 HER ANSDEL 1 20100 HER ANSDEL <td></td> <td>2500A</td> <td></td> <td></td> <td></td> <td>and an and the second /td> <td></td> <td></td> <td></td>		2500A				and an and the second						
4 2000 FAR ANE 1 8 2000 FAR ANE 1 9 2000 FAR ANES 1 9 2000 FAR ANES 1 9 2000 FAR ANES 1 19 2000 FAR SUBTINION 1 10 10000 FARASUBTINICA<	D8	2500AA	PROPELLER SHAFT									
15 4 GS 764 0740 764 0740 764 0740 8 2004 07478ENTIAL 764 0740 764 0740 18 2004 17478ENTIAL 764 0740 764 0740 18 2004 17478ENTIAL 764 0740 764 0740 18 2004 17478ENTIAL 764 0740 774 0740 18 2004 17478ENTIAL 774 0740 774 0740 18 2004 17478ENTIAL 774 0740 774 0740 19 2004 17404 17418 774 0740 774 0740 19 2004 17404 17418 774 0740 774 0740 19 2004 17404 17404 18404 774 0740 774 0740 19 2004 17404 19405 1951500 1000 774 0740 774 0740 19 2004 17404 19405 1951500 774 0740 774 0740 19 2004 1740 19405 1951500 774 07400 774 0740 19 2004 1740 19405 1951500 774 07400 774 07400 19 2004 1740 19405 1951500 774 07400 774 07400 19 2004 1740 19405 1951500 774 07400 774 07400 19 2004 1740 19405 1951500 774 07400 774 07400 19 2004 1740 19405 19405 194000 774000000 1940000 77400000000	E 8	2600A										
G a 2×10.4 FX-R BAKES [DISC BAKE] 18 200.0 OFFFEENTIAL 18 200.1 STEENING WINEEL 19 200.1 STEENING WINEEL 10 200.1 FEENING WINEEL 10.1 STEENING WINEEL STEENING WINEEL 10.2 200.1 FEENING WINEEL 10.3 STEENING WINEEL STEENING WINEEL 10.4 FEONIN SUSFENSION STEENING WINEEL 10.3 FEONIN SUSFENSION STEENING WINEEL 11.4 200.1 FEONIN SUSFENSION 11.5 210.0 FEONIN SUSFENSION 11.6 200.0 FEONIN SUSFENSION 11.7 200.0 FEONIN SUSFENSION 11.8 200.0 FEONIN SUSFEN 11.9 200.0 FEONINS SUSFEN 11.9 200.0 FEONINS SUSFEN 11.9 200.0 FEONINS SUSFEN	• F 8	2610A										
14 2000 IDFFEENTIAL 14 2000 EAP SUGPENSION 15 2010 STEERING WHEEL 18 2010 STEERING GEAR & COLUMN 18 2010 STEERING GEAR & COLUMN 19 2000 FEENTIAL 10 3000 FEONT ALE & BRAKES 10 3000 FEONT ALE & BRAKES 10 3000 FEONT ALE & BRAKES 10 2000 FEONT ALE & BRAKES 10 ADOA FEONT SUPFINION 11 146.0 FONT SUPFINION 12 2000 FEONT ALE & BRAKES 13 1400 FEONT ALE & BRAKES 1400 FEONT ALE & BRAKES FEONT ALE & BRAKES 141 1400 FEONT ALE & BRAKES 142 1400 FEONT ALE & BRAKES 143 1400 FEONT ALE & STEEN 144 1400 FEONT ALE & BRAKES 1400	GI	2610AA	REAR BRAKES (DISC BRAKE)									
14.8 29104 STABILIZER 14.9 29004 STEERING WHEEL 14.9 29004 STEERING WHEEL 14.9 29004 STEERING WHEEL 14.9 29004 STEERING WHEEL 14.9 29004 FEERING UNAKAGE 14.9 20004 FEERING UNAKAGE 14.9 CUTCH ELIASE & MASTEE CUNDER 14.9 CUTCH ELIASE & MASTEE CUNDER 14.9 CUTCH ALBARE CUTCH ELIASE & 14.9 CUTCH ALBARE STSTEM 14.9 ACUTCH MASTER CUTCH ELIASE & 14.9 CUTCH ALBARE STSTEM 14.9 CUTCH ALBARE STSTEM 14.9 CUTCH ALBARE STSTEM 14.9 CUTCH ALBARE STSTEM 14.90	- н 8	2700A										
1.1.1.1.1.1.1.1.1.1.1.1.1.1.1.1.1.1.1.	- J 8	2800A	REAR SUSPENSION									
MB 3210A STEERING GEAR & COLUMN NB 3230A STEERING UNKAGE V 300A FRONT AKE & BRAKES 109 3400A FRONT SUSFENSION 129 400A FRANST SYSTEM 129 4100A CACIEBATOF CONTROLS 129 4100A CACIEBATOF CONTROLS 129 4100A FRANST SYSTEM 129 4100A CACIEBATOF CONTROLS 129 4100A CACIEBATOF CONTROLS 129 4100A RARKE PINONOS (REAR DIAU MERE) 120 4300A FRANST SYSTEM 120 4300A RARKE PINONOS (REAR DIAU MERE) 1300A GUAT TANE RARKE PINONOS (REAR DIAU MERE) 1400A RARKE PINONOS (REAR DIAU MERE)<	- K 8	2810A	STABILIZER									
10 3210A STEERING GEAR & COLUMN 10 320A STEERING UNKAGE 10 340A FRONT AKE & BRAKES 10 340A FRONT SUSFENSION 110 CROSS MEMBER & STABILIZER 129 310A CROSS MEMBER & STABILIZER 129 310A CROSS MEMBER & STABILIZER 129 310A TRE & LACK 130DA FRENTSON MOUNTINGS 149 400A ELMANST SYSTEM 149 400A CUUTCH RELASE & 149 400A FUEL TANK 149 400A FUEL TANK 140 ARKE PINNOS (REAR DUM BAKE) 150 430A SRAKE PINNOS (REAR DUM BAKE) 160 HARKING BAKE PINNOS 170 430A FUEL TANK	- 1 8	:	STEERING WHEEL									
NB 3220A STEERING LINKAGE 129 3200A FRONT ALLE & BRAKES 129 3400A FRONT SUSPRISION 129 3410A CROSS MEMBER & STABILIZER 129 3100A FRONT ALLE & BACK 149 3000A FROINE & LACK 149 3000A Envalues 140 CLUTCH RELASE & MANUNTINGS 149 4000A Extraver System 149 4100A CLUTCH RELASE & MANUNTINGS 149 4100A ACCELEBATOR CONTROLS 149 4100A CLUTCH & BRAKE 149 4100A ACLEL TANK 149 4100A CLUTCH & BRAKE 149 4100A ACLELEATOR CONTROLS 149 4100A CLUTCH & BRAKE 149 4100A ACLELEATOR CONTROLS 149 4300A BRAKE PIPHOS (REAR DRUM BRAKE) 150 4300A BRAKE PIPHOS (REAR DRUM BRAKE) 150 4300A BRAKE PIPHOS (REAR DRUM BRAKE) 1510 4300A BRAKE PIPHOS (REAR DISC BRAKE) 1510 4300A FREL PIPH			STEERING GEAR & COLUMN				P					
0 34004 FRONT SUSFENSION 129 34104 CROSS MEMBER & STABILIZER 149 37004 TIRE & JACK 149 37004 ENGINE & TRANSMISSION MOUNTINGS 149 40004 ERHAUST SYSTEM 149 41004 CLUTCH BEIEASE & MASTEE CYUNDER 149 41004 ACCELERATOR CONTROIS 149 43004 FUEL TANK 149 43004 FUEL TANK 159 43004 FUEL TANK 150 FUEL TANK 150 Stabact SySTEM 150 43004 FUEL TANK 150 Stabact SySTEM 150 FUEL TANK 150 Stabact SySTEM 150 Stabact SySTEM <t< td=""><td></td><td>1 j</td><td></td><td></td><td></td><td></td><td></td><td></td><td></td></t<>		1 j										
0 34004 FRONT SUSFENSION 129 34104 CROSS MEMBER & STABILIZER 149 37004 TIRE & JACK 149 37004 ENGINE & TRANSMISSION MOUNTINGS 149 40004 ERHAUST SYSTEM 149 41004 CLUTCH BEIEASE & MASTEE CYUNDER 149 41004 ACCELERATOR CONTROIS 149 43004 FUEL TANK 149 43004 FUEL TANK 159 43004 FUEL TANK 150 FUEL TANK 150 Stabact SySTEM 150 43004 FUEL TANK 150 Stabact SySTEM 150 FUEL TANK 150 Stabact SySTEM 150 Stabact SySTEM <t< td=""><td>- (9</td><td>3300A</td><td>FRONT AXLE & BRAKES</td><td></td><td></td><td></td><td></td><td></td><td></td></t<>	- (9	3300A	FRONT AXLE & BRAKES									
E9 340A CROSS MEMBER & STABILIZER F9 3700A TIRE & JACK H9 390A ENGINE & TEANSMISSION MOUNTINGS 19 400A ENGINE & TEANSMISSION MOUNTINGS 19 400A CLUTCH RELASE & MASTER CYUNDER 19 4160A ACCELERATOR CONTROIS 19 4160A ACCELERATOR CONTROIS 19 4160A ACCELERATOR CONTROIS 19 4160A ACCELERATOR CONTROIS 19 4160A CLUTCH & BRAKE 10 4300A CLUTCH & BRAKE 10 4300A CLUTCH & BRAKE 10 4300A BRAKE PIPINGS (REAR DIUM BRAKE) 15. GSU 110 4300A BRAKE PIPINGS (REAR DIUS BRAKE) (GSU 110 4300A PARKING BRAKE SYSTEM 110 4300A PARKING BRAKE SYSTEM 110 4300A FUEL PIPINGS		1										
F9 3700A TIRE & JACK H9 3900A ENGINE & TRANSMISSION MOUNTINGS 19 4000A EXHAUST SYSTEM 19 4160A ACCELERATOR CONTROLS 19 4160A ACCELERATOR CONTROLS 19 4160A ACCELERATOR CONTROLS 19 4160A ACCELERATOR CONTROLS 19 4160A ACCULTCH & BRAKE 10 4160A ACCULTCH & BRAKE 110 4300A CLUTCH & BRAKE 110 4300A CLUTCH & BRAKE 110 4300A BRAKE PININGS (REAR DRUM BRAKE) (GSU 110 4300A BRAKE PININGS (REAR DRUM BRAKE) (GSU 110 4300A BRAKE PININGS (REAR DRUM BRAKE) (GSU 110 4300A BRAKE PININGS (REAR DISC BRAKE) (GSU 110 4300A PARKING BRAKE SYSTEM 110 4300A PUEL PININGS (REAR DISC BRAKE) 1110 4300A PUEL PININGS (REAR DISC BRAKE) <td></td> <td></td> <td></td> <td></td> <td></td> <td></td> <td></td> <td></td> <td></td>												
H 9 9900A ENGINE & TRANSMISSION MOUNTINGS 19 4000A EXHAUST SYSTEM 19 4100A CLUTCH RELASE & MASTER CUINDER 19 4100A ACCELERATOR CONTROIS 19 4100A ACCELERATOR CONTROIS 19 4100A CLUTCH & BRAKE 19 4100A CLUTCH RELASE & MASTER CYUNDER 19 4100A CLUTCH & BRAKE 19 4100A CLUTCH & BRAKE 19 4300A CLUTCH & BRAKE 10 4300A TANDEM MASTER CYUNDER & VACUUM FOWER ASSIST SYSTEM 101 4360A BRAKE PIPINGS (REAR DRUM BRAKE) (SS) 190 4300A DRAKE PIPINGS (REAR DISC BRAKE) (SS) 190 4400A PARKING BRAKE SYSTEM 190 4400A PARKING BRAKE SYSTEM 190 4400A PARKING BRAKE SYSTEM												
19 4000A EHALUST SYSTEM 19 4000A EHALUST SYSTEM 19 4140A CLUTCH RELEASE & MASTER CYUNDER MASTER CYUNDER 19 4160A ACCELERATOR CONTROLS 19 4160A ACCELERATOR CONTROLS 19 4160A CLUTCH & BRAKE 19 4160A ACCELERATOR CONTROLS 19 4160A CLUTCH & BRAKE 19 4300A TANDEM MASTER CYUNDER & 101 4360A BRAKE PIPINGS (REAR DRUM BRAKE) (S. GS) 110 4360A BRAKE PIPINGS (REAR DISC BRAKE) (GSU 111 4400A PARKING BRAKE SYSTEM		1										
4 140A CLUTCH RELEASE & MASTER CYLINDER 1.9 4160A ACCELERATOR CONTROIS 1.9 4160A ACCELERATOR CONTROIS 1.9 4300A FUEL TANK 1.9 4300A CLUTCH & BRAKE 1.9 4300A CLUTCH & BRAKE 1.9 4300A TANDEM MASTER CYLINDER & VACUUM POWER ASSIST SYSTEM 1.00 4340A TANDEM MASTER CYLINDER & VACUUM POWER ASSIST SYSTEM 1.01 4360A BRAKE PIPINGS (REAR DRUM BRAKE) (GSL) 1.60 1360A BRAKE PIPINGS (REAR DISC BRAKE) (GSL) 1.610 4360A PARKING BRAKE SYSTEM - FI0 4400A PARKING BRAKE SYSTEM - G10 4500A FUEL PIPINGS												
MASTER CYLINDER 1901 ACCELERATOR CONTROIS M9 42004 FUEL TANK CIUTCH & BRAKE CIUTCH & BRAKE CIUTCH & BRAKE VACUUM POWER ASSIST SYSTEM J3000 J3000 TANDEM MASTER CYLINDER & VACUUM POWER ASSIST SYSTEM J100 J360A BRAKE PIPINGS (REAR DISC BRAKE) (GSU J101 J360A BRAKE PIPINGS (REAR DISC BRAKE) (GSU J101 J360A BRAKE PIPINGS (REAR DISC BRAKE) (GSU J101 J4000 PARKING BRAKE SYSTEM J101 J4500A J102 J103 J104 J105	• 1 9	4000A	EXHAUST SYSTEM									
. M 9 4200A fuel tank . N 9 4300A CluTCH & BRAKE . C10 4340A TANDEM MASTER CYLINDER & vacuum POWER ASSIST SYSTEM . C10 4360A BRAKE PIPINGS (REAR DRUM BRAKE) . 610 4360A BRAKE PIPINGS (REAR DISC BRAKE) . 610 4360A BRAKE PIPINGS (REAR DISC BRAKE) . 610 4360A BRAKE PIPINGS (REAR DISC BRAKE) . 610 4360A BRAKE SYSTEM . 610 4500A FUEL TANK	- K 9	4140A										
- N 9 4300A ClutCH & BRAKE - C10 4340A TANDEM MASTER CYLINDER & VACUUM POWER ASSIST SYSTEM - D10 4360A BRAKE PIPINGS (REAR DRUM BRAKE) (S. GS) - E10 4360A BRAKE PIPINGS (REAR DISC BRAKE) (GSU) - F10 4400A PARKING BRAKE SYSTEM - G10 4500A FUEL PIPINGS	· L 9	4160A	ACCELERATOR CONTROLS									
- C10 4340A TANDEM MASTER CYLINDER & VACUUM POWER ASSIST SYSTEM - D10 4360A BRAKE PIPINGS (REAR DRUM BRAKE) (S. GS) - E10 4360AA BRAKE PIPINGS (REAR DISC BRAKE) (GSU - F10 4400A PARKING BRAKE SYSTEM - G10 4500A FUEL PIPINGS	- M 9	4200A	FUEL TANK									
VACUUM POWER ASSIST SYSTEM BRAKE PIPINGS (REAR DRUM BRAKE) (S. GS) VACUUM POWER ASSIST SYSTEM	- N 9	4300A	CLUTCH & BRAKE									
· D10 4360A BRAKE PIPINGS (REAR DRUM BRAKE) · E10 4360A BRAKE PIPINGS (REAR DISC BRAKE) · E10 4360A BRAKE PIPINGS (REAR DISC BRAKE) · E10 4400A PARKING BRAKE SYSTEM · G10 4500A FUEL PIPINGS	- C10	4340A										
- E10 4360Aa BRAKE PIPINGS (REAR DISC BRAKE) (GSU - F10 4400A PARKING BRAKE SYSTEM - G10 4500A FUEL PIPINGS	- D10	4360A	BRAKE PIPINGS (REAR DRUM BRAKE)									
IGSU IGSU - FI0 4400A PARKING BRAKE SYSTEM - G10 4500A	- E10	4360AA										
- GIO 4500A FUEL PIPINGS			(GSU)									
		1					1					
	- 1 10	40UUA										
			l						<u> </u>			

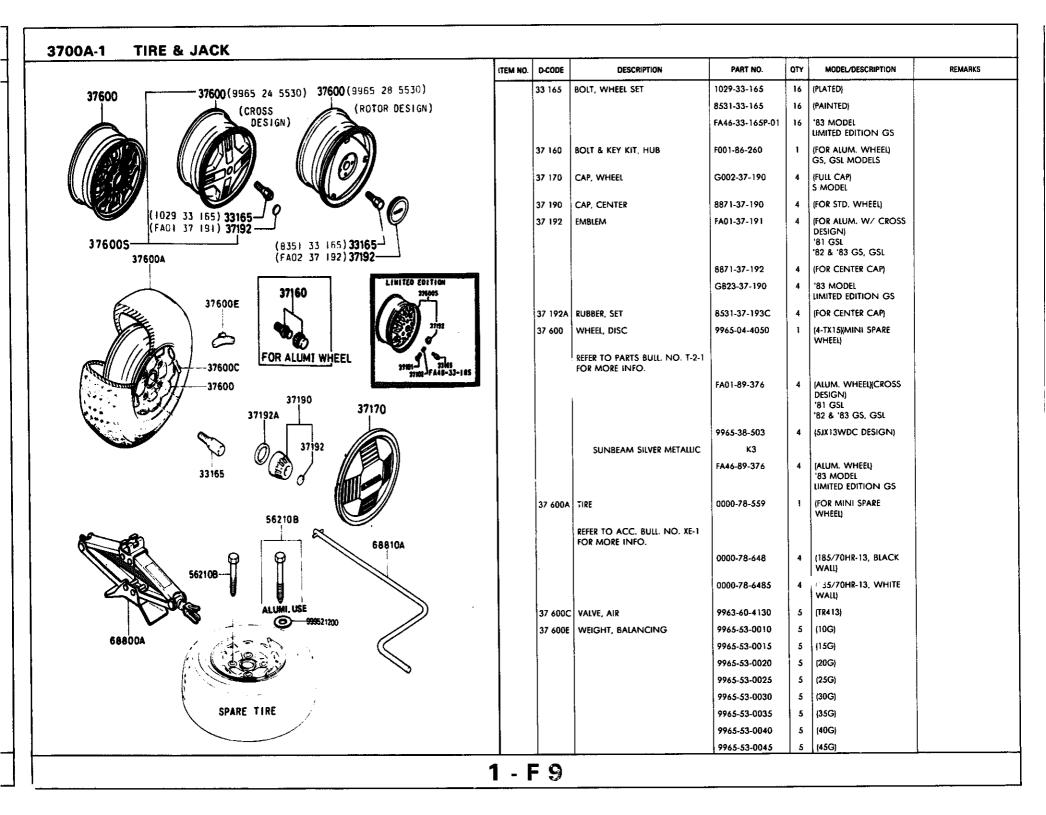


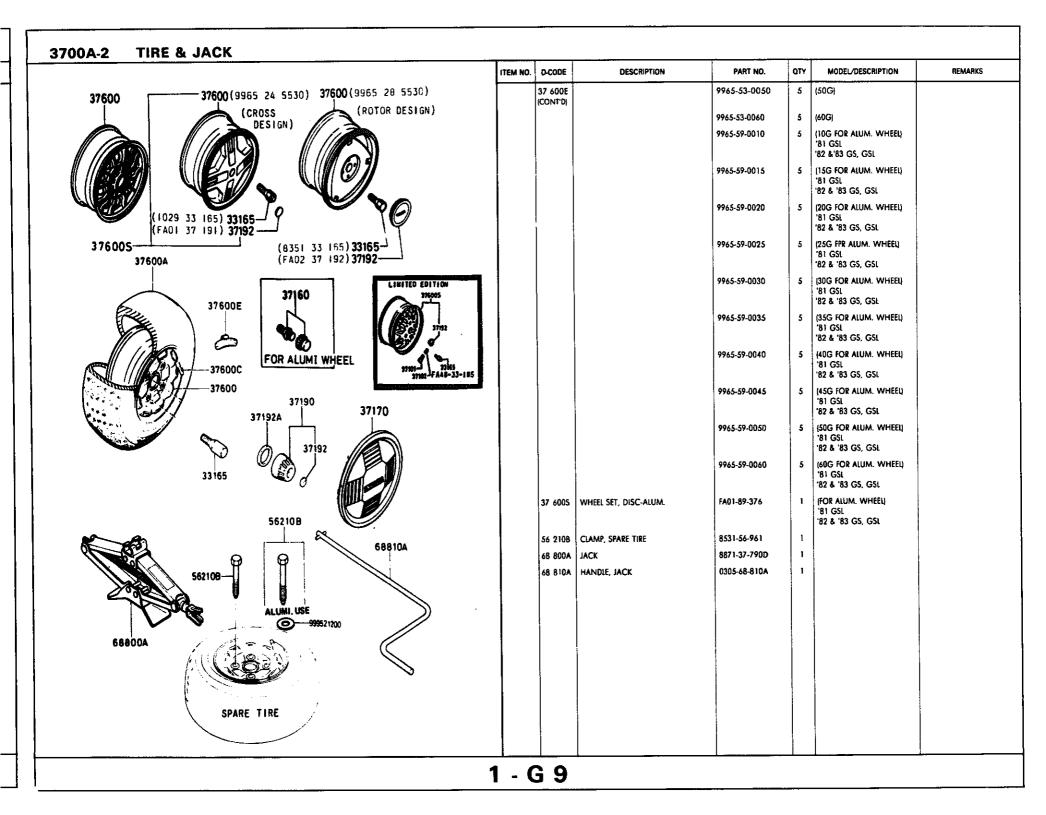
3400A-1 FRONT SUSPENSION

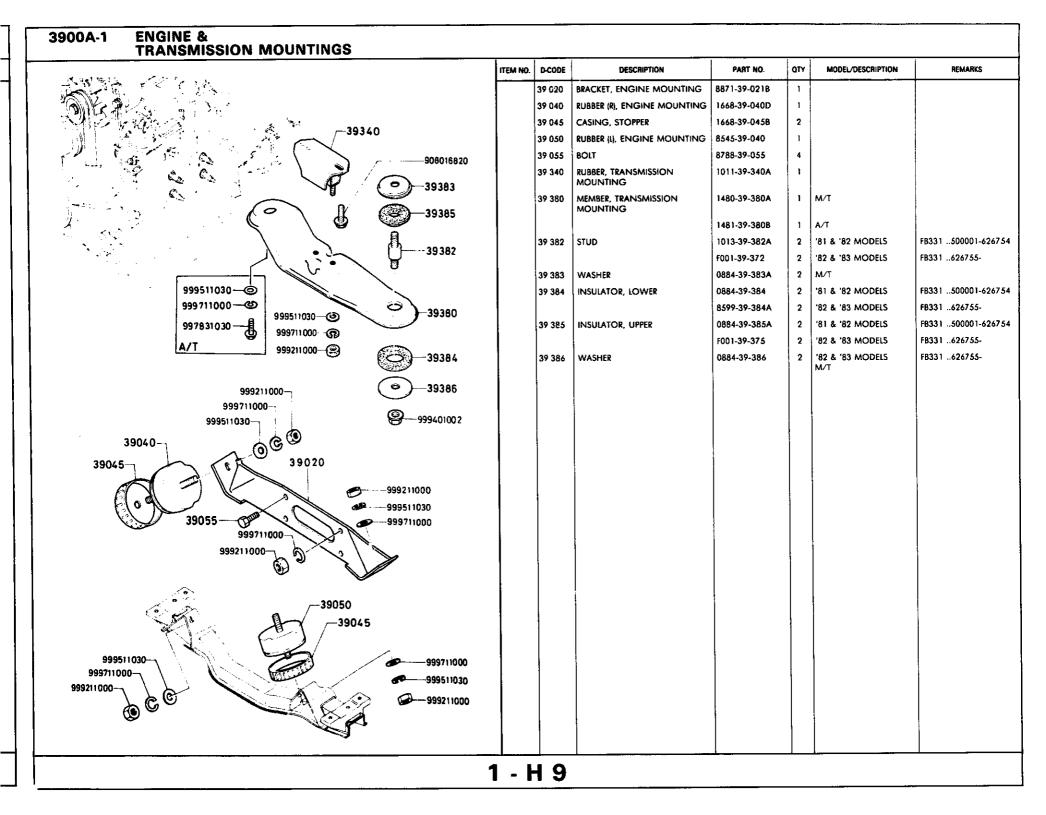


tem NO.	D-CODE	DESCRIPTION	PART NO.	QTY	MODEL/DESCRIPTION	REMARKS
	32 301A	ARM (R), KNUCKLE	8871-32-301C	1		
		ARM (L), KNUCKLE	8871-32-311C	1		
	32 315A	BOLT, STOPPER	0603-32-315	2		
	34 01 1B	SPRING (R), COIL	F001-34-011A	1		
		SPRING (L), COIL	FA01-34-011A	1		
	34 012	SHEET, RUBBER	FA01-34-012	2		
	34 013	PLATE, ADJUST	1011-34-013	2		
	34 015	COVER, DUST	FA01-34-015	2		
	34 019	CAP, DAMPER	1011-34-019	2		
	34 111	BUMPER, BOUND	8871-34-111A	2		
	34 159A	STOPPER, STEERING	1243-34-159	2		
	34 340	SHEET, SPRING-UPPER	FA01-34-340A	2	:	
	34 380	BLOCK, MOUNTING	FA01-34-390A	2		
	34 384	SPACER	FA01-34-384	2		
	34 460	BUSHING, ARM	8173-34-460B	2		
	34 565	SEAL, DUST	8531-34-565	2		
	34 731	O-RING	8171-34-731	2		
	34 7605	SEAL SET, DAMPER	8171-34-970	2		
	34 910A	DAMPER	FA01-34-910B	2		
	49 310A	ARM & BALL JOINT (R)	8871-49-310	1		
		ARM & BALL JOINT (L)	8871-49-320	1		
	49 790	DAMPER, SUB SET-FRONT	FA01-49-790	2		
		1				
		1				
	1					
	1					

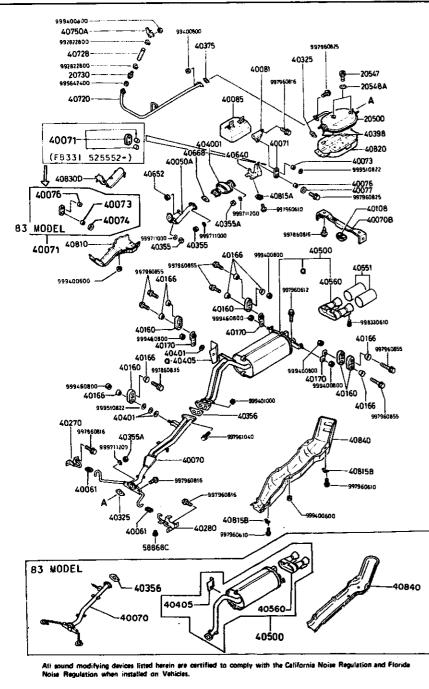








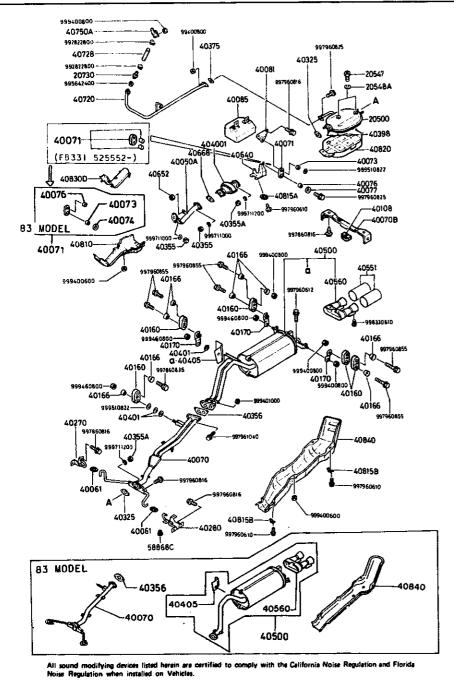
4000A-1 EXHAUST SYSTEM



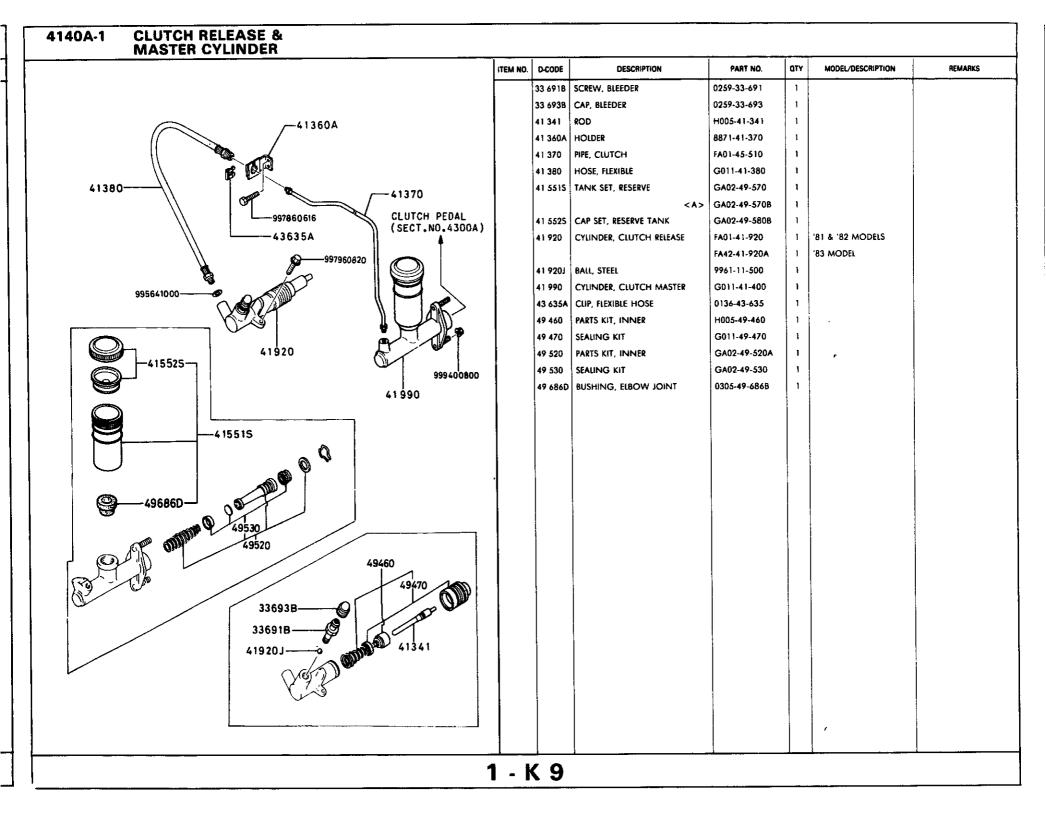
TEM NO.	D-CODE	DESCRIPTION	PART NO.	ατγ	MODEL/DESCRIPTION	REMARKS
	20 500	CONVERTER, CATALYTIC	N231-40-300	1	'81 & '82 MODELS	
				1	'83 MODEL	
	20 547	PLUG	1480-40-318A	2		
	20 548A	WASHER, LOCK	8021-20-548	2		
	20 7 30	VALVE, CHECK	N201-20-730	1	'81 & '82 MODELS	
	40 050A	PIPE, EXHAUST-FRONT	N201-40-310A	1		
	40 061	HANGER, SILENCER	1114-40-061	2		
	40 070	PIPE	1480-40-200	1	'81 & '82 MODELS	
			N231-40-200	1	'83 MODEL	
	40 070B	BRACKET	8871-40-010	1		
	40 071	PLATE	1480-40-070	1	'81 & '82 MODELS	
			N225-40-070B	1	'83 MODEL	
	40 073	SPACER	1480-40-073	1		
	40 074	SPACER	N225-40-074	1	'83 MODEL	
	40 076	SPACER	1480-40-076	1	'81 MODEL	FB331500001-525551
			N225-40-076B	1	'83 MODEL	
	40 077	WASHER, PLAIN	1480-40-077	1		
	40 081	BRACKET	1480-40-080B	1		
	40 085	INSULATOR	1480-40-085A	1		
	40 108	RUBBER, STOP	1114-40-1088	1		
	40 160	HANGER, SILENCER	1114-40-160	5		
	40 166	WASHER	0820-40-166	9		
	40 170	PLATE	8871-40-180	3		
	40 270	ноок	1480-40-270	1		
	40 280	ноок	1480-40-280A	1		
	40 325	GASKET	1480-40-325	2		
	40 355	NUT, FLANGE	8134-40-355	4		
	40 355A	NUT	8118-40-355	4		
	40 356	GASKET	1480-40-356	1	'81 & '82 MODELS	
			8182-40-356	1	'83 MODEL	
	40 375	GASKET	1480-40-375	1		
	40 398	STUD	N326-40-353	4		
	40 4001	CONVERTER, MONOLITH	N201-40-400	1	81 & 82 MODELS	
			N231-40-400	1	'83 MODEL	
	40 401	INSULATOR	8871-40-401	3		
	40 405	INSULATOR	8871-40-405A	1		
	40 500	SILENCER, MAIN	1480-40-500	1	'81 & '82 MODELS	
			N231-40-500	1	'83 MODEL	
	40 551	COVER	8871-40-551	2	1	
	40 560	FUNNEL	8871-40-560	1		

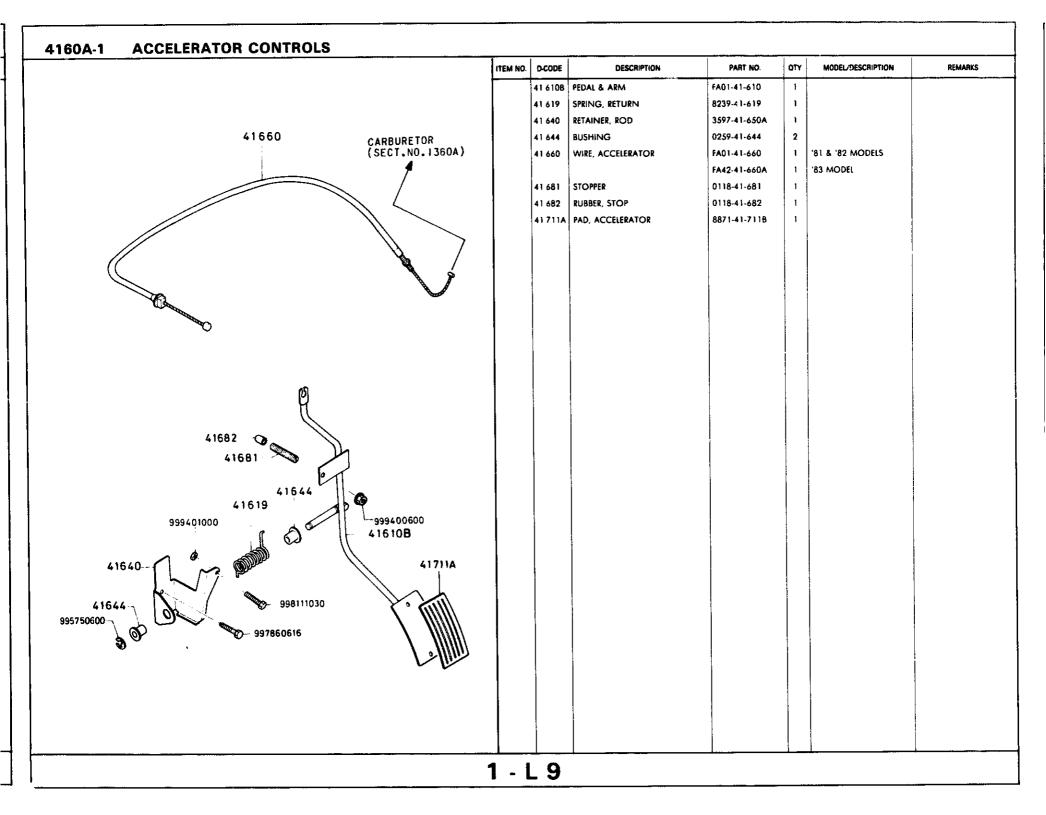
1 - | 9

4000A-2 EXHAUST SYSTEM

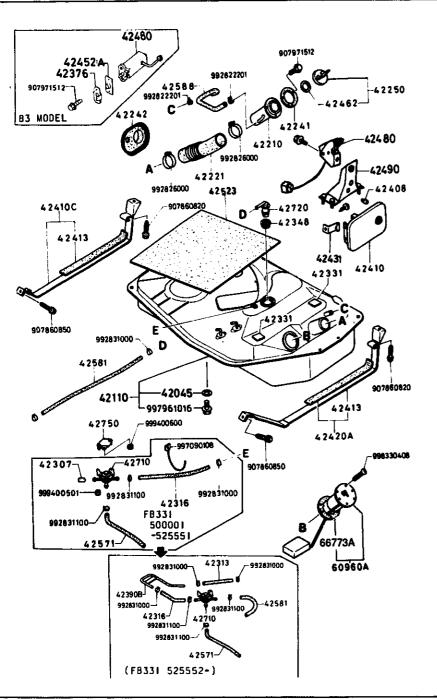


EM NO.	D-CODE	DESCRIPTION	PART NO.	QTY	MODEL/DESCRIPTION	REMARKS
	40 640	BRACKET	1480-40-640A	1		
	40 652	GUIDE	1480-40-652	1	'81 MODEL	
	40 668	GASKET	1480-13-621	1		
	40 720	PIPE, AIR	N201-40-740A	1		
	40 728	HOSE, AIR	1480-40-728	1		
	40 750A	PIPE, PRE-AIR	1480-40-750	1		
	40 8 10	PROTECTOR NO. 1	N201-40-811	1	'81 & '82 MODELS	
			N231-40-810	1	'83 MODEL	
	40 815A	WASHER	1480-40-815	2		
	40 81 <i>5</i> 8	GUARD, PROTECTOR	8545-40-815	4		
	40 820	PROTECTOR NO. 2	1480-40-820	1		
	40 830D	PROTECTOR, UPPER	N201-40-830	1		
	40 840	PROTECTOR NO. 4	1480-40-841A	1	'81 & '82 MODELS	
	1		N229-40-841	1	'83 MODEL	
	58 868C	PLUG, SERVICE COVER	0559-58-868	1		
		REFER TO RECALL CAMPAIGN NOS. 23702/2370C FOR EMISSION CONTROL INFO.				
				ļ		
				Í		
	1					
				1		



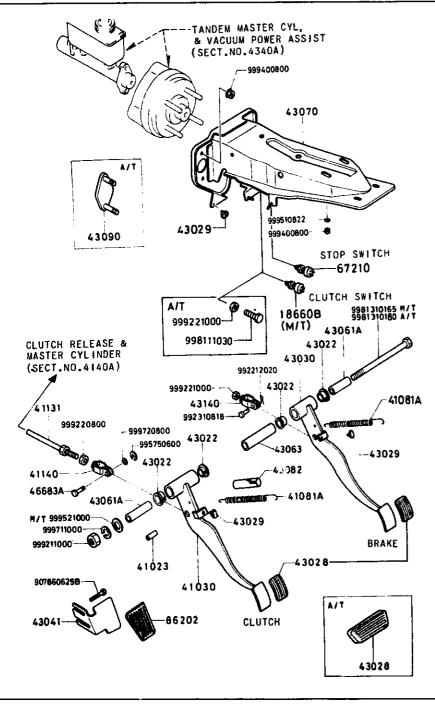






ITEM NO.	D-CODE	DESCRIPTION	PART NO.	ΩΤΥ	MODEL/DESCRIPTION	REMARKS
	42 045	GASKET, DRAIN PLUG	0866-42-046	1	'83 MODEL	
	42 1 10	TANK, FUEL	FA01-42-110A	1	'81 MODEL	FB331500001-525551
		REFER TO PARTS BULL NO. T-2-4 FOR MORE INFO.				
		<c></c>	FA01-42-110B	1	'81 & '82 MODELS	FB331525552-
	1		FA42-42-110	1	'83 MODEL	
	42 210	PIPE, FILLER	8871-42-210C	1		
	42 221	HOSE, FILLER	8344-42-241	1		
	42 24 1	GASKET, FILLER PIPE	0866-42-366B	1		
	42 242	RUBBER, SEAL	8871-42-242A	1		
	42 250	CAP, FILLER	8871-42-250B	1		
	42 307	CAP	0223-42-307	1	'81 MODEL	FB331500001-525551
	42 3 1 3	TUBE, VENT	9935-10-6999		BULK QTY.	
	42 316	HOSE, VENT	9935-10-6999		BULK QTY.	
	42 331	SHEET	8531-42-761	2		
	42 348	GROMMET	3870-42-725	1	'81 MODEL	fB331500001-52555
	42 376	PLATE, LOCK	H043-42-451A	1	'83 MODEL	
	42 390B	PIPE, BREATHER	8562-42-530	1		F8331525552-
	42 408	STOPPER, FILLER LID	UA64-42-459	2	'81 MODEL	FB331500001-500062
			0187-70-491	2		FB331500063-
	42 4 10	LID, FUEL FILLER	8871-42-410A	1	181 & 182 MODELS	
			FA54-42-410	1	'83 MODEL	
	42 4 10C	BAND (R), TANK FIXTURE	8871-42-7108	1		
	42 413	SHEET	8871-42-745	2		
	42 420A	BAND (L), TANK FIXTURE	8871-42-720A	1		
	42 431	SPRING LIFT, LID	FA01-42-431B	1		
	42 452A	GROMMET	H043-42-452B	1	'83 MODEL	
	42 462	GASKET, CAP	8871-42-365	1		
	42 480	OPENER, FILLER LID	FA01-42-480	1	181 & 182 MODELS	
			F023-42-470B	1	'83 MODEL	
	42 490	BRACKET, OPENER	FA01-42-490	1	'81 & '82 MODELS	
	42 523	PAD, FUEL TANK	8871-72-761	1		
	42 571	HOSE, VENT	887 1-42-57 1B	1		
	42 581	HOSE, BREATHER	FA01-42-581	1	181 MODEL	FB331500001-52555
			F001-42-581A	1		FB331525552-
	42 588	HOSE, VENT	8344-42-245	1		
	42 7 10	VALVE, CHECK	8341-42-910A	1		
	42 720	VALVE, FUEL VAPORIZER	3870-42-720A	1	'81 MODEL	FB331500001-52555
	42 7 50	BRACKET, CHECK VALVE	8871-42-920	1		
	60 960A	GAUGE, FUEL TANK	FA01-60-960A	1		
l I	66 773A	GAUGE, GASKET	8871-60-962A	1		

4300A-1 CLUTCH & BRAKE

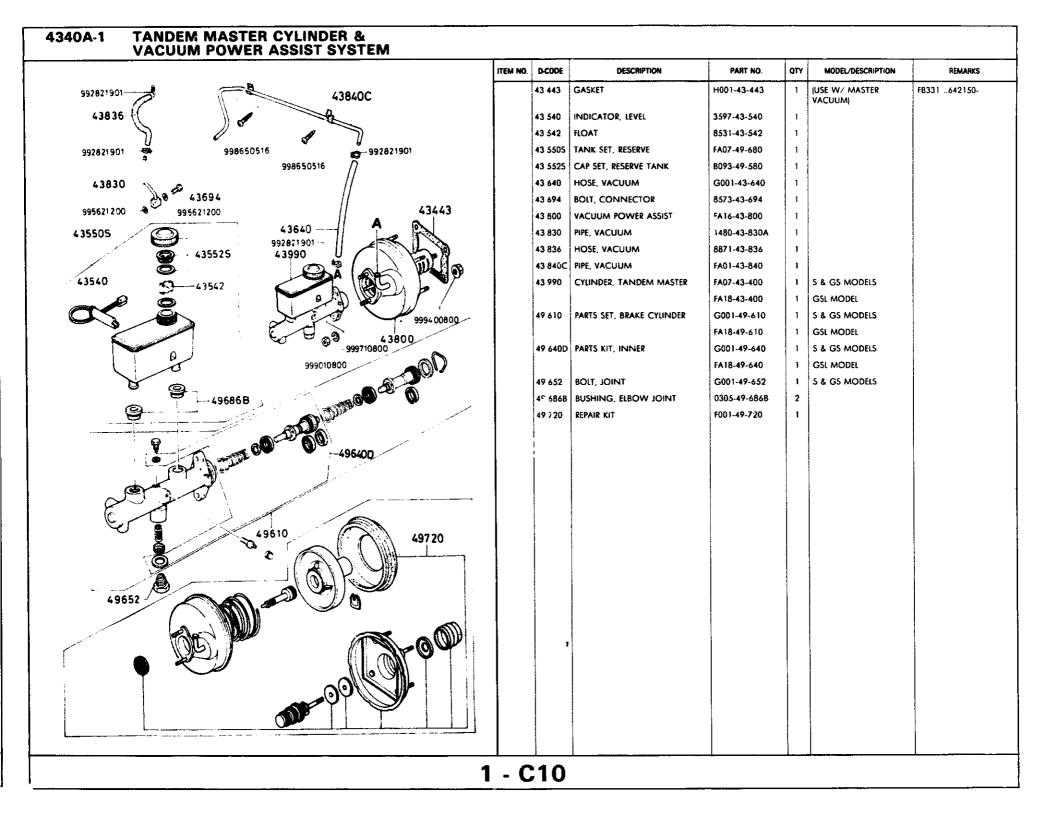


M NO.	0-CODE	DESCRIPTION	PART NO.	OTY	MODEL/DESCRIPTION	REMARKS
	18 660B	SWITCH, CLUTCH	8001-66-490A	1	M/T, GSL MODEL	
	41 023	BUSHING, CLUTCH PEDAL	0727-41-023	1	м/т	
	41 030	PEDAL, CLUTCH	FA01-41-030	1	M/T	
	41 081A	SPRING, RETURN	0088-41-352A	1	A/T	
				2	M/T	
	41 131	ROD, PUSH	0727-41-131	1	M/T	
	41 140	FORK, CLUTCH	0259-43-140	1	M/T	
		<c></c>	1872-43-140	1	REQUIRES NUT: 9994-01-000	
	43 022	BUSHING, PEDAL	1015-46-085	2	A/T	
				4	тл	
	43 028	PAD, PEDAL	0225-43-028A	1	A/T	
			8671-43-028A	2	м/т	
	43 029	RUBBER, STOPPER	8001-43-029	2	A/T	
				3	M/T	
	43 030	PEDAL, BRAKE	FA01-43-030	1	(W/O CONTROL SWITCH) '81 MODEL M/T S & GS	FB331500001-521855
			FA02-43-303	1	(CONTROL SWITCH) M/T, GSL	
			FA03-43-030	1	(W/O CONTROL SWITCH) '81 MODEL A/T S & GS	F8331500001-52185:
			FA05-43-030	1	(CONTROL SWITCH) A/T , GSL	
	43 04 1	REST, FOOT	FA01-43-041	1		
	43 06 1A	PIPE, PEDAL	0866-43-062	1	A.T	-
				2	мт	
	43 063	SPACER	FA16-43-063	1		
	43 070	BRACKET, MASTER CYLINDER	FA01-43-070C	1		
	43 082	PROTECTOR, SPRING	1011-43-082A	1	M.T	
	43 090	PLATE	8872-43-090	1	A'T	
	43 140	FORK, BRAKE	1872-43-140	1	M.T	
				1	A T	
	46 683A	PIN	0223-46-683	1	мт	
	67 210	SWITCH, STOP	B001-66-490A	2		
	86 202	PAD, FOOT REST	FA01-43-042	1	GS & GSL MODELS	

1 - N 9

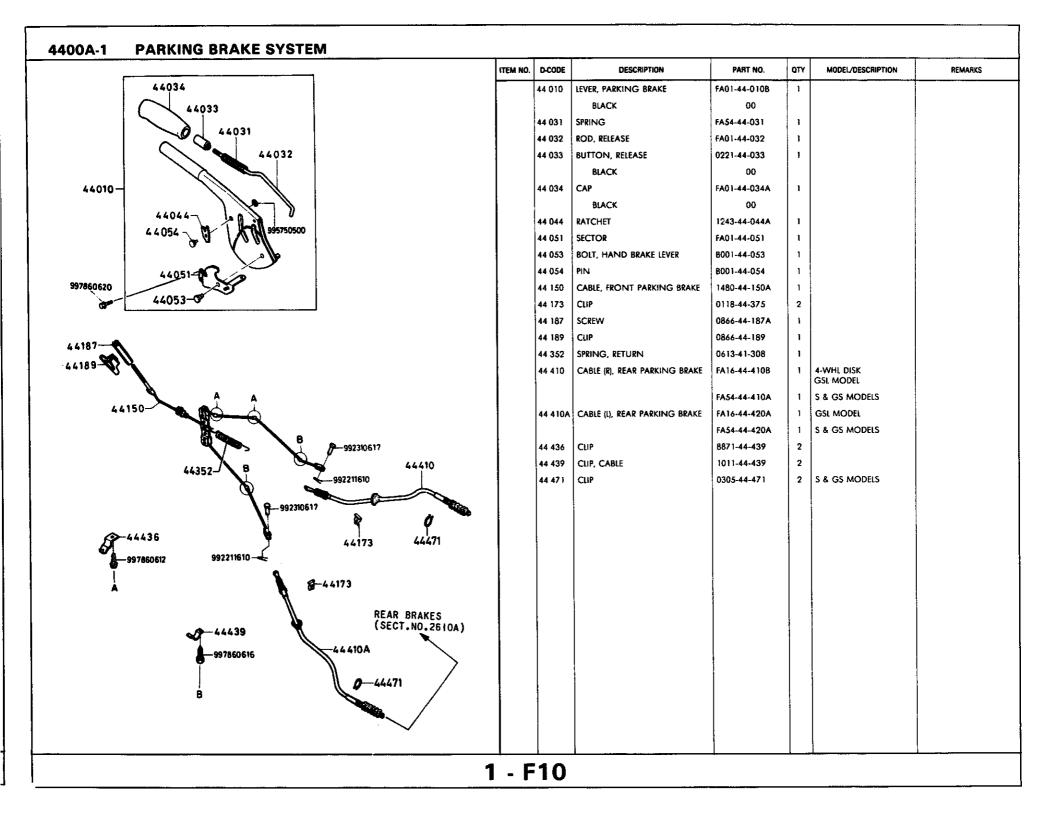
SECTION INDEX CHASSIS								
ITANTINS DCATION	3567.40	SECTION NAME	STAITING LOCATION	SZET. 110.	SCICA AME	STAITING LOCATION	SECT. NO.	SECTION NAME
	2500A	PROPELLER SHAFT ('81 & '82 MODELS)						
- D 8	2500AA	PROPELLER SHAFT ('83 MODEL)						
- E B	2600A	REAR AXLE						
- F 8	2610A	REAR BRAKES (DRUM BRAKE) (S. & GS)						
- G 8	2610AA	REAR BRAKES (DISC BRAKE)						
-н8	2700A	(GSL) DIFFERENTIAL						
1-18	2800A	REAR SUSPENSION						
	2810A	STABILIZER						
	3200A	STEERING WHEEL						
	3210A	STEERING GEAR & COLUMN	1					
	3230A	STEERING LINKAGE				ł		
	1	FRONT AXLE & BRAKES						
1.09	3400A	FRONT SUSPENSION						
1-69	3410A	CROSS MEMBER & STABILIZER	ļ					
1 - F 9	3700A	TIRE & JACK						
1 - H P	3900A	ENGINE & TRANSMISSION MOUNTINGS						
1 - 1 9	4000A	EXHAUST SYSTEM						
1 - K 9	4140A	CLUTCH RELEASE & MASTER CYLINDER						
1 - 1 9	4160A	ACCELERATOR CONTROLS				:		
1 - M 9	4200A	FUEL TANK						
1 - N 9	4300A	CLUTCH & BRAKE						
1 - C10	4340A	TANDEM MASTER CYLINDER &						
1 - 1910	4360A	BRAKE PIPINGS (REAR DRUM BRAKE) (S. GS)						
1 - £10	4360AA	BRAKE PIPINGS (REAR DISC BRAKE)						
1 - F10	4400A	(GSL) PARKING BRAKE SYSTEM						
	4500A	FUEL PIPINGS						
		CHANGE CONTROLS JAUTOMATICI						
i - 111U	HOUUA							
						ļ		
	1		1					
					1 - B10			

•

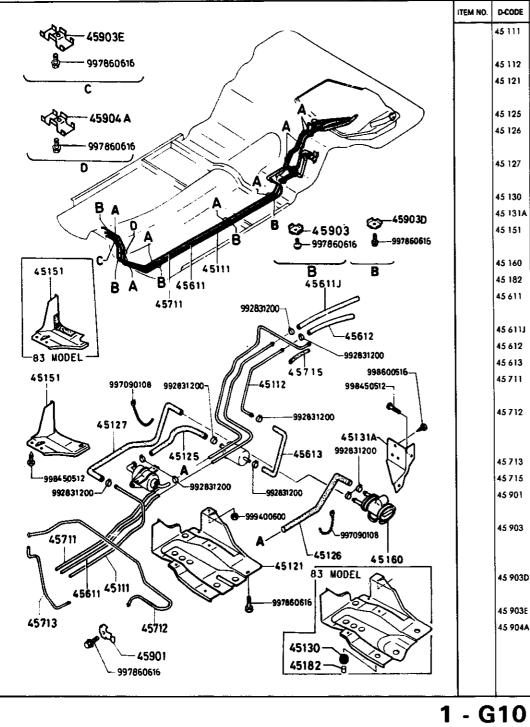


360A-1 BRAKE PIPINGS (REAR DRUM BRAKE) (S, GS)								
	ITEM NO.	D-CODE	DESCRIPTION	PART NO.	QTY	MODEL/DESCRIPTION		REMARKS
997850612-		43 605	PROTECTOR, BRAKE PIPE	8871-43-785A	1			
999710600 -		43 608A	SCREW, RUBBER	8871-43-608	1			
999520618-1 43608A-1		43 609A	PROTECTOR, BRAKE PIPE	8595-43-609	7	'81 & '82 MODELS	FB331	500001-61065
999710600- 999520618-		43 635	CLIP, FLEXIBLE HOSE	8001-43-635	2			
REAR BRAKES (SECT.NO.26IOA)		43 6353	CLIP, FLEXIBLE HOSE	0136-43-635	3			
		43 635C	CUP, HOSE	8001-43-635	2			
43605			PIPE (L), BRAKE-REAR	FA07-43-650	1			
4 36 39A 50000			PIPE (R), BRAKE-REAR	FA07-43-660	1			
43639A 500001 -610665		43 7 50A		FA07-43-750	1			
43560A A A A A A A A A A A A A A A A A A A A		43 810B	HOSE NO. 1, FLEXIBLE	FA07-43-820	1			
(SECT.NO.2600A)		43 900A	VALVE, BRAKE PIPE	FA07-43-900	1			
DIFFERENTIAL 43650A		43 980	HOSE, FLEXIBLE	GA02-43-980	2			
(SECT.NU. 2700A)		45 250	PIPE, BRAKE-FRONT	FA07-43-360	1			
43635C		45 280	PIPE (R), BRAKE-FRONT	FA01-45-280		181 & 182 MODELS		
43810B-43635B				FA42-45-280	1	'83 MODEL		
995621000		45 320	PIPE (L), BRAKE-FRONT	FA01-45-320	1			
		45 350	PIPE, BRAKE-REAR	FA07-43-370	1			
-45360A		45 360A 45 903A	PIPE, BRAKE-REAR	FA54-45-360 8173-45-903	1			
4 5 2 80 9 7 860 612 4 3 7 5 0 A 9 9 7 10 600 4 3 6 3 5 4 3 9 80 9 9 9 7 10 600 4 3 6 3 5 4 3 9 80 9 9 9 7 10 600 4 3 6 3 5 4 3 9 80 9 9 9 7 10 600 4 3 6 3 5 4 3 9 80 9 9 9 7 10 600 4 3 6 3 5 4 3 9 80 9 9 9 7 10 600 4 3 6 3 5 4 3 9 80 9 9 9 5 6 2 1000 4 3 6 3 5 4 3 9 80 9 9 5 6 2 1000 4 3 6 3 5 4 3 9 80 9 9 5 6 2 1000 4 3 6 3 5 4 3 9 80 9 9 5 6 2 1000 4 3 6 3 5 4 3 9 80 9 9 5 6 2 1000 4 3 6 3 5 4 3 9 80 4 3 9 80 4 3 6 3 5 4 3 9 80 4 3 9 80 4 3 6 3 5 4 3 9 80 4 3 9 80 4 3 6 3 5 4 3 9 80 4 3 6 3 5 4 3 9 80 4 3 6 3 5 4 3 9 80 4 3 9 80 4 3 6 3 5 4 3 9 80 4 3 6 3 5 4 3 9 80 4 3 6 3 5 4 3 9 80 4 3 8 80 4 3 9 80 4 3 8 80 4 3								
						<u> </u>		u

(GSL)							
43605	ITEM NO.	D-CODE	DESCRIPTION	PART NO.	OTY	MODEL/DESCRIPTION	REMARKS
43608		43 605	PROTECTOR, BRAKE PIPE	FA18-43-605A	1		
		43 608	SPACER	1114-43-608B	3		
43609-49 999510822-6 0 1		43 609	RUBBER, CUSHION	1114-43-609A	3		
		43 609A	PROTECTOR, BRAKE PIPE	8595-43-609	6	'81 & '82 MODELS	FB331500001-6106
43608 43609 43660A 43609		43 635	CLIP, FLEXIBLE HOSE	0305-43-635	2		
		43 635B	CLIP, FLEXIBLE HOSE	0136-43-635	3		
999510822		43 635C	CUP, HOSE	0305-43-635	2		
REAR BRAKES (SECT.NO.2610A)		43 642	JOINT	FA18-43-642A	1		
(02011101201041) 43810A		Į	PIPE (L), BRAKE-REAR	FA18-43-650	1		
43650A		43 660A	PIPE (R), 8RAKE-REAR	FA18-43-660	יו		
43642		43 750A		FA07-43-750	1		
43810B 💦 💦 🦓			HOSE NO. 1, FLEXIBLE	FA18-43-810	2		
995621000 43635B 43635C			HOSE NO. 1, FLEXIBLE	FA18-43-820A	1		
995621000		43 900A	VALVE, BRAKE PIPE	FA07-43-900	1	'81 & '82 MODELS	
				FA48-43-900	1	'83 MODEL	
-45360A		43 980	HOSE, FLEXIBLE	GA02-43-980	2		
~ <		45 250	PIPE, BRAKE-FRONT	FA07-43-360	1		
		45 280	PIPE (R), BRAKE-FRONT	FA01-45-280	1	'81 & '82 MODELS	
	1			FA42-45-280	1	'83 MODEL	
4 5280		45 320	PIPE (L), BRAKE-FRONT	FA01-45-320	1		
45903A		45 350	PIPE, BRAKE-REAR	FA07-43-370	1		
997660612			PIPE, BRAKE-REAR	FA54-45-360			
43750A	1	45 903A	CLIP	8173-45-903	2		
43635B 43635 43755 437555 4375555 437555555555555555555555555555555555555							
·		10	l				

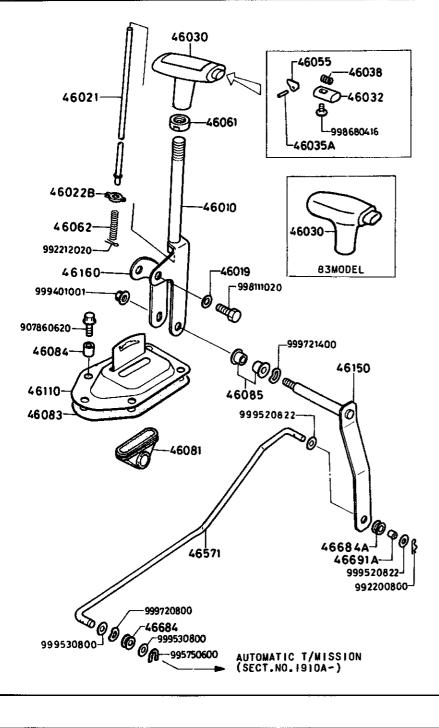


4500A-1 FUEL PIPINGS



D-CODE	DESCRIPTION	PART NO.	QTY	MODEL/DESCRIPTION	REMARKS
45 111	PIPE, FUEL MAIN	FA01-45-111B	1	'81 & '82 MODELS	
		FA42-45-111A	1	'83 MODEL	
45 112	PIPE, FUEL MAIN	FA01-45-112	1		
45 121	BRACKET, FUEL PUMP	8871-45-160	1	'81 & '82 MODELS	
		FA23-45-160A	1	'83 MODEL	
45 125	HOSE, FUEL	9935-80-8999	1	BULK QTY.	
45 126	HOSE, FUEL	8344-45-125	1	'81 & '82 MODELS	
		FA42-45-125	1	'83 MODEL	
45 127	HOSE, FUEL MAIN	8344-45-126	1	'81 & '82 MODELS	
		FA42-45-126A	1	'83 MODEL	2
45 130	RUBBER, PUMP MOUNTING	FA23-45-181	3	'83 MODEL	
45 1314	BRACKET, CUT VALVE	8871-45-131A	1		
45 151	PROTECTOR, FUEL PUMP	8871-45-151A	1	'81 & '82 MODELS	
		FA23-45-190A	1	'83 MODEL	
45 160	VALVE-FUEL CUT	3919-45-170A	1		
45 182	SPACER, MOUNTING RUBBER	FA23-45-182	3	'83 MODEL	
45 611	PIPE, FUEL RETURN	FA01-45-611A	1	'81 & '82 MODELS	
		FA42-45-611B	1	'83 MODEL	
45 611.	HOSE, FUEL RETURN	9935-80-6999		BULK QTY.	
45 612	HOSE, FUEL	9935-80-8999		BULK QTY.	
45 613	HOSE, FUEL	8344-45-123	1		
45711	PIPE, EVAPORATION	FA01-45-711	1	'81 & '82 MODELS	
		FA42-45-711C	1	'83 MODEL	
45712	PIPE, EVAPORATION	FA01-45-712	1	'81 MODEL	
		FA30-45-712	1	'82 MODEL	
		FA42-45-712B	1	'83 MODEL	
45713		FA01-45-713	1	'81 MODEL	FB331500001-52943
45715	PROTECTOR, PIPE	8871-45-715	1		
45 901	CLIP, PIPE	8173-45-901A	2	'81 & '82 MODELS	
			1	'83 MODEL	
45 903	CLIP, PIPE	8173-45-903	10	'81 MODEL	
			9	'82 MODEL	
			8	'83 MODEL	
45 903	D CLIP, PIPE	8171-45-903A	6	'81 & '82 MODELS	
			7	'83 MODEL	
	ECLIP	FA42-45-903	1	'83 MODEL	
45 904	A CLIP, PIPE	FA42-45-904	1	'83 MODEL	





tem NO.	D-CODE	DESCRIPTION	PART NO.	QTY	MODEL/DESCRIPTION	REMARKS
	46 010	LEVER, SELECT	1481-46-010	1		
	46 019	WASHER, PLAIN	1481-46-019	1		
	46 021	ROD	8872-46-021A	1	'81 & '82 MODELS	
			F025-46-021	1	'83 MODEL	
	46 022B	PIN, GUIDE	8174-46-022	1		
	46 030	KNOB, CHANGE LEVER	8872-46-030C	1	'81 & '82 MODEL	
		BLACK	00			
			HA19-46-030A	1	'83 MODEL	
		BLACK	00			
	46 032	BUTTON, PUSH	8872-46-032	1	'81 & '82 MODELS	
	46 035A	PIN	1244-46-035	1	'81 & '82 MODELS	
	46 038	SPRING	1244-46-038	1	'81 & '82 MODELS	
	46 055	LEVER	1244-46-055	1	'81 & '82 MODELS	
	46 061	NUT	8202-46-061A	1		
	46 062	SPRING	2375-46-062	1		
	46 081	BOOT	1481-46-081A	1		
	46 083	RUBBER, SEAL	FA03-46-083	1		
	46 084	SPACER	1481-46-084A	5		
	46 085	BUSHING	1015-46-085	2		
	46 110	BRACKET, LEVER	FA03-46-110	1		
	46 150	LEVER	1481-46-150A	1		
	46 160	LEVER, ADJUST	1481-46-160	1		
	46 57 1	ROD	FA03-46-571	1		
	46 684	BUSHING	1015-46-684A	1		
	1	BUSHING, COUNTER LEVER	1481-46-684	1		
		BUSHING, JOINT	8872-46-685	1		
				1		
		ł				
	J	<u> </u>			I	