This file is available for free download at http://www.iluvmyrx7.com

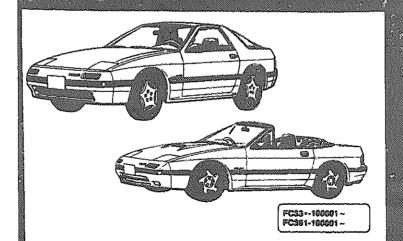


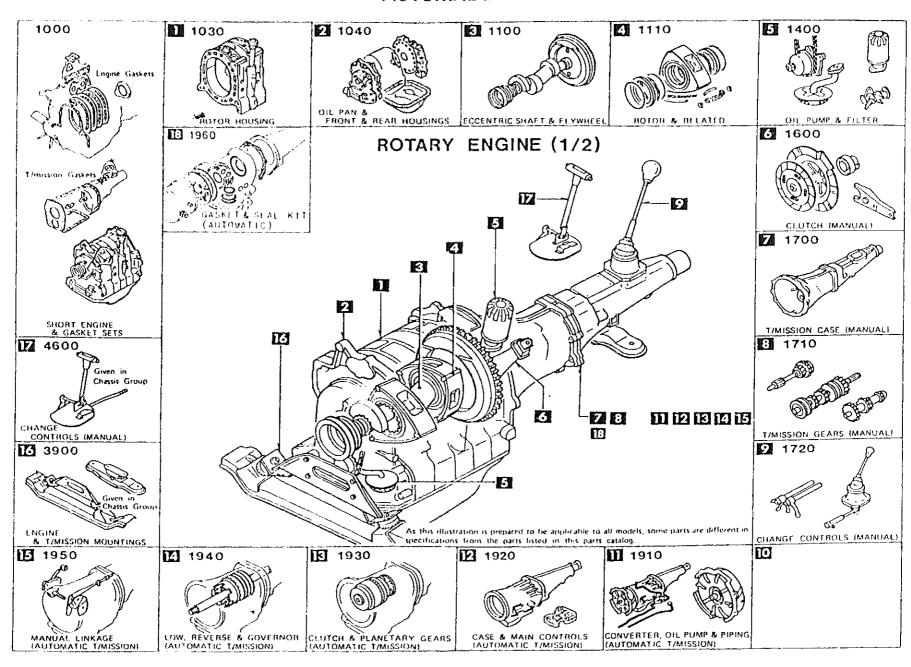
www.iluvmyrx7.com

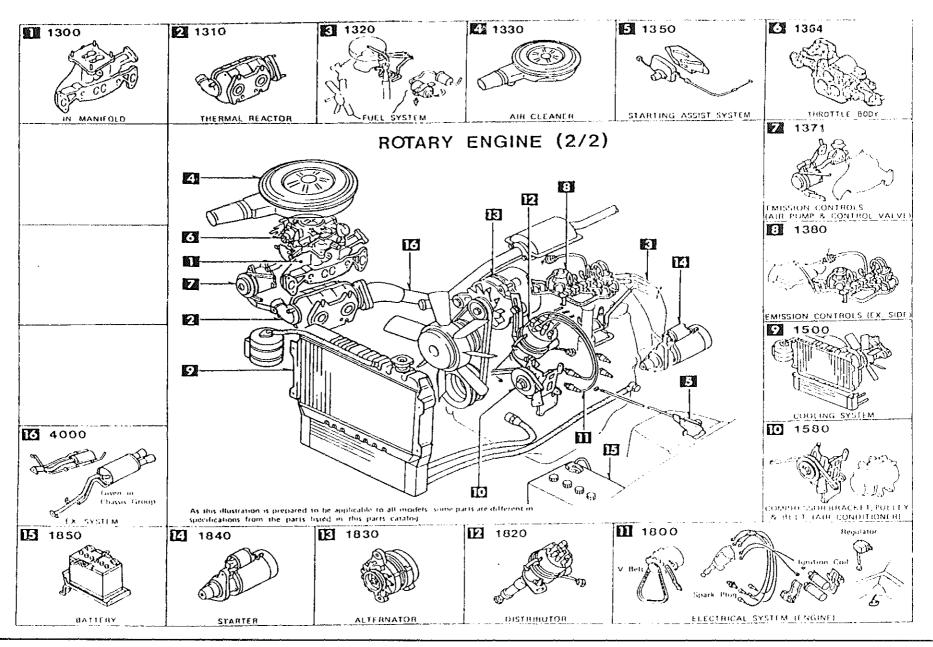
Fairs Carallog

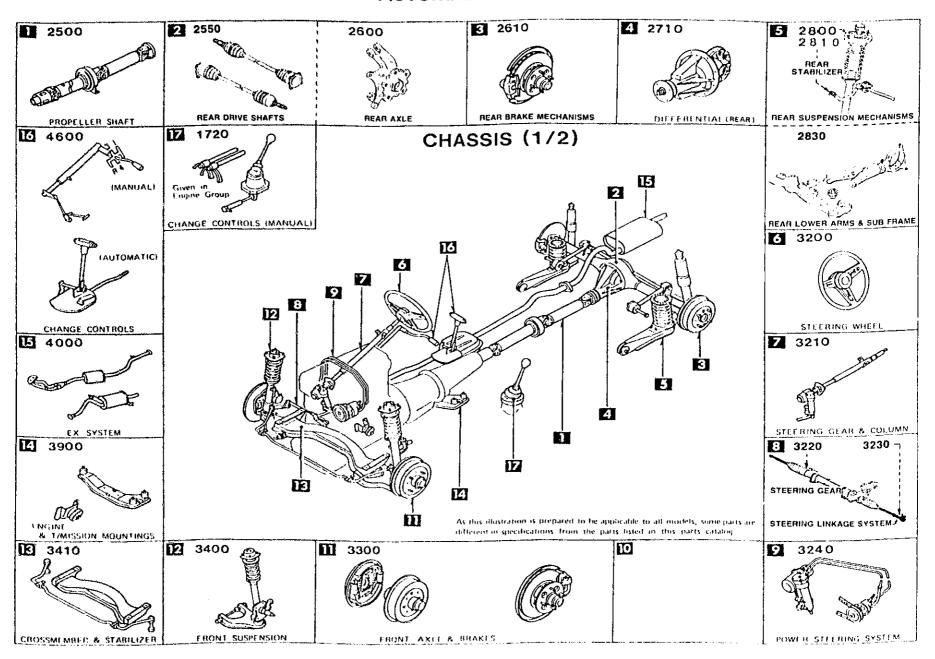
Mazda-RX-7/2

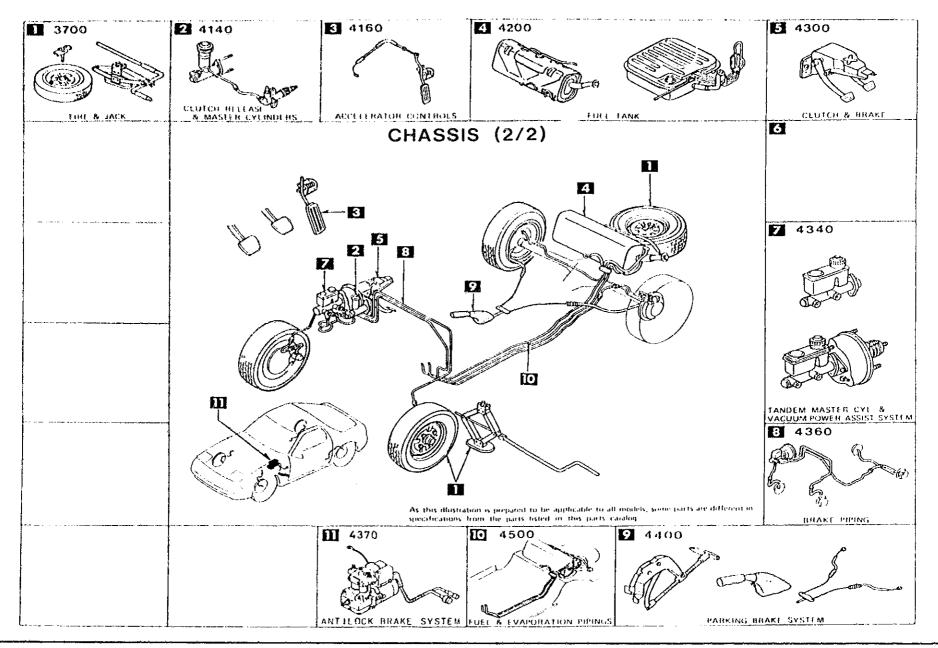
(186+188)

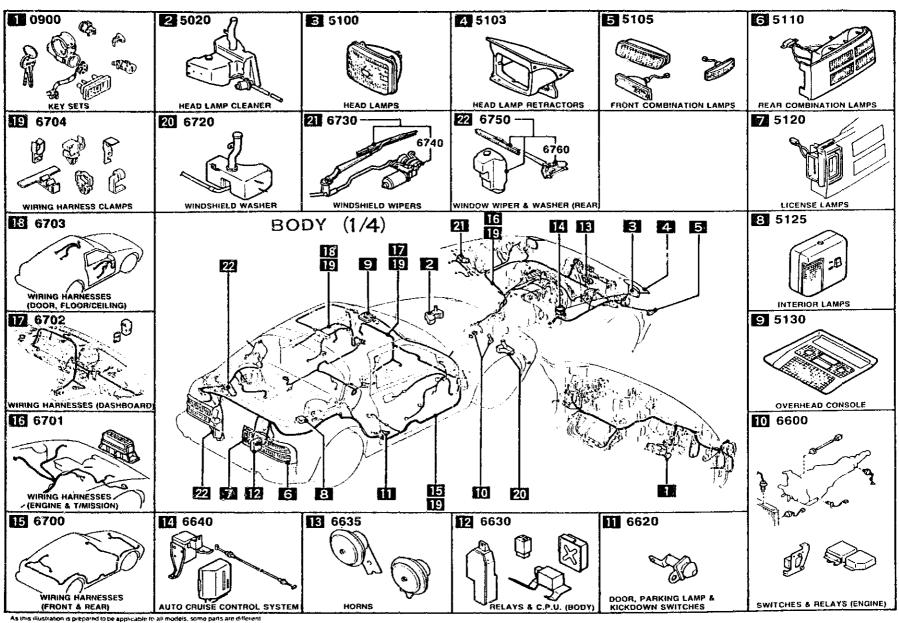




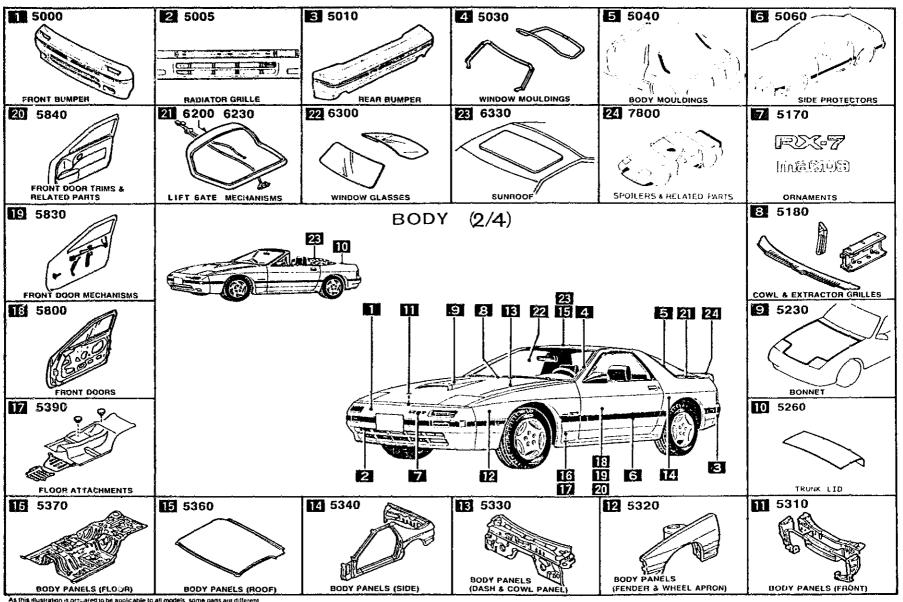


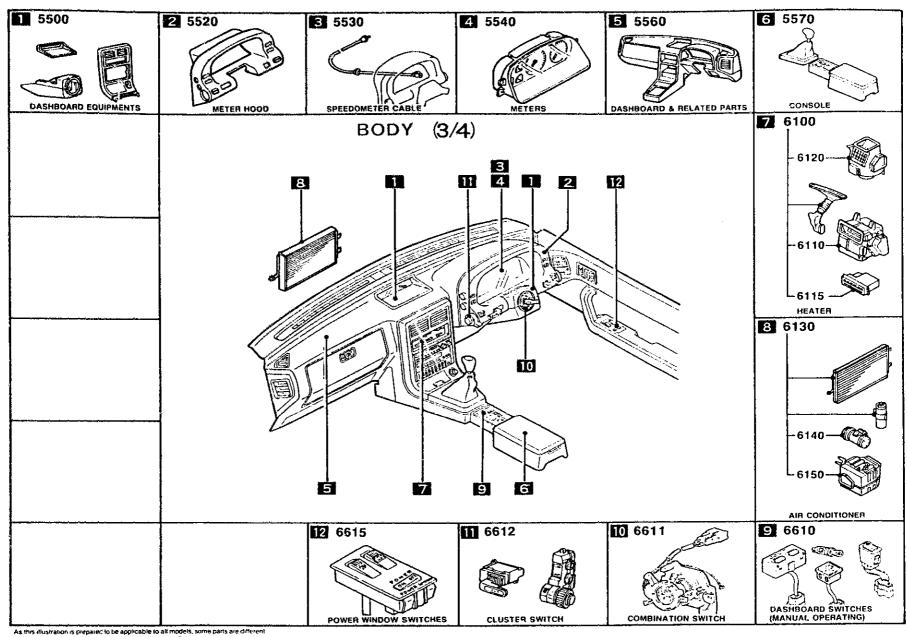




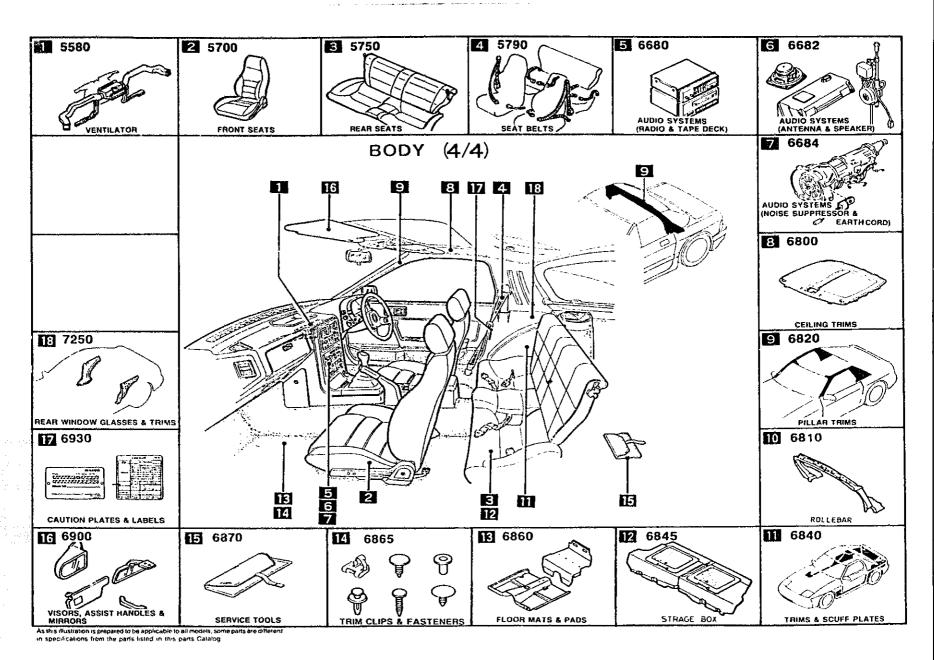


in specifications from the parts listed in this parts Catalog





in specifications from the pans listed in this parts Catalog



MODEL IDENTIFICATION

		ENC	3•	TA	4	BOD	Y R	00	F :	svs	iP	DIF	F	BRI	,	susi	, Te	EAT	Г	PERIO	OD.	,	YEAR	ł			,	TRI	N LE	VEL		•			COMP	LETE ASSEMBLY	Y UNIT
	. :	¥o TURB	W TURS	5 8 9 8 8 0	AUTO	0	0 (N (V (D R W	U N R O	A	W/ A A S	O R M	M S	В	w/	O R	RD	S ·	2 +	F R O M	т о	1 9 6	1 9 8 7	1 9 8 8	BASE	L X P K	SE	S P O R T	G T U	G X L	T U R B O	C 0 Z >				PART NUMBER	
	MDL NO.	ō	0				- [F					P				•	R															N ED	VIN (CHASSIS #)	ENGINE	T/MISSION	CABIN
	FBO1	×		x		x		×		x		x		x		x		x	8	3/85	12/88	x	x	X	x		x							FC33*-100001-	N326-02-000	M582-03-000	FB01-07-000
	FB02	x			x	x		×		×		х		x		x		x	8	3/85	12/88	X	х	х	x		x							FC33*-100001-	N327-02-000	BU17-19-090F	FB02-07-000
	FB03	Х		X		х			x	x		x		x		x	$ brack egin{array}{c} \egin{array}{c} \egin{array}{c} \egin{array}{c} \egin{array}{c} \egin{array}{c} \egin$	x	8	3/85	12/88	X	X	х		x	x							FC33*-100001-	N326-02-000	M582-03-000	FB03-07-000
	FB04	х			х	x			×	x		×		x		×	T	×	8	3/85	12/88	х	х	х	T	х	х							FC33*-100001-	N327-02-000	BU17-19-090F	FB04-07-000
133	FB07	×		×		x		T	×		x	\neg	x	x			×	×	ε	3/85	12/88	х	X	х						х				FC33*-100001-	N326-02-000	M582-03-000	FB07-07-000
	FB08	х			×	x		7	x		×	٦	×	x			×	x	٤	3/85	12/88	х	х	×	Π					х				FC33*-100001-	N327-02-000	BU17-19-090F	FB08-07-000
	FB11	×		x		x	T		×		×		×	×			×	1	× ε	3/85	12/88	х	×	х			Γ			x				FC33*-100001-	N326-02-200	M582-03-000	FB07-07-000
	FB12	×			x	×	Ĭ	7	×		x		x	x			×	1	×ε	3/85	12/88	×	×	×			Г			x				FC33*-100001-	N327-02-000	BU17-19-090F	FB08-07-000
ĺ	FB39	×		×		x		x		×		×		x		×			×ε	8/85	12/88	X	x	x	×		×			Γ				FC33*-100001-	N326-02-000	M582-03-000	FB01-07-000
	FB40	×			x	x	\sqcap	x		×		x		x		×			× ε	8/85	12/88	×	x	х	×		x	Γ						FC33*-100001-	N327-02-000	BU17-19-090F	FB02-07-000
	FB41	×		×		×		1	x	x		×		x		x	7		×ε	8/85	12/88	х	×	х	1	×	x	Γ						FC33*-100001-	N326-02-000	M582-03-000	FB03-07-000
	FB42	×			×	x		1	×	×		x	П	х	一	×	7	1	χĮε	8/85	12/88	x	x	x	T	×	×						Γ	FC33*-100001-	N327-02-000	BU17-19-090F	FB04-07-000
	FB43	×		×		x	7	x		X		х		x		T	×	×	1	8/85	12/88	х	х	x		<u> </u>		×	×	1	Γ		Г	FC33*-100001-	N326-02-000	M582-03-000	FB01-07-000
	FB47		х	×		×	7	1	x	X			x	x	7	7	x	x	1:	2/86	12/88		×	х	T						×	Г	Γ	FC33*-500001-	N332-02-000	R526-03-000	FB46-07-000
344 474	FB69	×	1	×		х	寸	7	х	X		х		x	_	7	×	×	1	1/85	12/88	x	х	х	T			х	×		†			FC33*-100001-	N326-02-000	M582-03-000	FB03-07-000
: 3	F855	T _×	T	×	T	x	T	寸	х		х		х		×	_	x	x	7	6/86	12/88	T	х	х	T	<u> </u>	T	T	T	×	Γ		Γ	FC33*-500001-	N326-02-000	M582-03-000	FB55-07-000
	FB56	×	T	1	×	x	\neg	1	x		x		×	\exists	×	\dashv	x	x	7,	6/86	12/88	 -	×	х	T	†	丅	T	T	×	Γ	Γ		FC33*-500001-	N327-02-000	BU17-19-090F	FB56-07-000
	FB57	×	T	×	T	x	\dashv	┪	x	Ι-	x		×	\exists	×	\dashv	×	┰	x l	6/86	12/88		×	×	T	_	T	Τ	T	×	T		Γ	FC33*-500001-	N326-02-000	M582-03-000	FB55-07-000
ì,	* 13B					ш				Ц.	Ц.,	L										1	<u></u>	Ц		ل					1	<u> </u>	ш.	·	<u>. </u>	I	<u> </u>

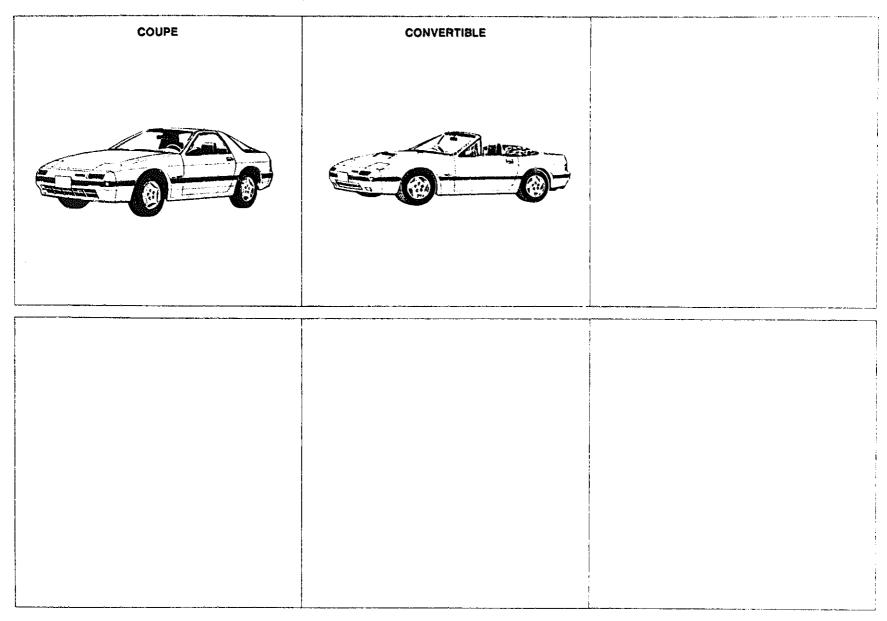
^{* 13}B ENGINE.

MODEL IDENTIFICATION

		ENG	9.	T/I	VI -	ВОІ	Y	RO	OF	su	SP	DIF	F	BRI	<	sus	Р	8E/	17	PERI	OD		YEAI	2		*	•	TRII	VI LI	EVE	L	•			COMP	LETE ASSEMBL	Y UNIT
		W/ ○ T U	W/ T	8			N	O R	UNR	⊗ 0	W/ A	R M	i M		W/	R	R D			F R O M	T 0	1 9 8 6	1 9 8 7	1 9 6	B A S E	L X P K	SE	S P O R T	G † U	r G	R	V	т				
	- 1	R B O	RBO	D				R 0 0	O F	s	s			S				T E R								G							A N N			PART NUMBER	
	DEL O.	99						F																									E	VIN (CHASSIS #)	ENGINE	T/MISSION	CABIN
FE	58	×			x	х			×		х		×		×		x		х	6/86	12/88		×	×		Γ				x				FC33*-500001-	N327-02-000	BU17-19-090F	FB56-07-000
FI	61		X	×		X			×	x			х	\Box	×	7	×	x		6/86	12/88		×	×	Ī						x			FC33*-500001-	N332-02-000	R526-03-000	FB61-07-000
FE	77	X		x		×	-:	x		×			x	×			x	х		7/87	12/88			×	Τ			×	x					FC33*-600001-	N326-02-000	M582-03-000	FB01-07-000
51	78	X	100	х		x	Г		×	×		x		×	٦	×		x		7/87	12/88			×			Γ	×	×					FC33*-600001-	N326-02-000	M582-03-000	FB03-07-000
FI	68	X		x			х	Γ		×		х		×		x		х		7/87	12/88			×		Τ		Π	Γ	Π		×		FC351-100001-	N338-02-000	M50N-03-009	FB67-07-000
FI	79		x	х					×	×			х	×			Х	х		2/88	12/88			х									X	FC33*-500001-	N332-02-000	R526-03-000	FB79-07-000

^{* 13}B ENGINE.

MODEL IDENTIFICATION



COMBINATION LIST OF BODY PAINTS AND INTERIOR COLORS

SODY PAINT			INTER					
NAME	CODE		COL	JPE		CO	NV.	EFFECTIVE DATE
ARCTIC SILVER METALLIC	J5		FD5	FD6		FD5	FD6	
TORONADE SILVER METALLIC	K8	FD2	FD5					
BRILLIANT BLACK	PZ	FD2	FD5			FD5	}	860402-
SUNRISE RED	RH	FD2	FD5			FD5		·
CRYSTAL WHITE	υc				FD7			880215-
NOBLE WHITE	w			FD6		ļ 	FD6	
SATIN GOLD METALLIC	1A	FD2						
CLARET MICA	2H		FD5					870701-
SAPPHIRE BLUE METALLIC	5A		FD5	FD6			FD6	
PURE RED	NP		FD5					860402-
DOVER WHITE	WU	FD2	FD5	FD6				860402-
ROYAL MAROON METALLIC	3A	FĐ2	FD5					861225-

INTERIOR COLOR CODES

FD2 - RED

FD5 = GRAY

FD6 = SLUE

FD7 = BLACK

VIN BREAKDOWN

860402 FC33* -140427

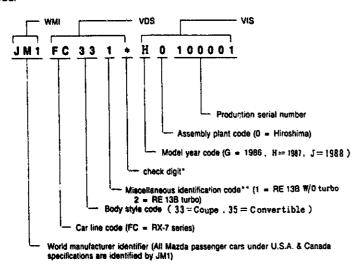
861225 FC33* -528438

870701 FC33* -600001

VEHICLE IDENTIFICATION SYSTEM FOR RX-7

SERIES (1986~1988)

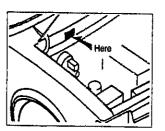
VIN (= Vehicle Identification Number) for RX-7 series (1986~1988 Year Model) consists of WMI (= World Manufacturer Identifier), VDS (= Vehicle Description Section) and VIS (= Vehicle Identification Section), VDS consisting of six alphanumeric characters de notes the "MODEL SERIES". VIS consisting of eight alphanumeric characters de notes the serial unit number of vehicle and is sequentially numbered within each VDS.



- * Check digit is included as a VIN security feature to permit law enforcement verification of the authenticity of a suspected illegal VIN plate. This single digit number is determined, based upon a complex mathematical formula which is applied to each vehicle's VIN number.
- ** Miscellaneous Identification Code identifies major components such as engine, brake system, cab type, etc.

LOCATION OF VIN PLATE

The plate is attached to the top ledge of the dash panel under the bonnet (engine hood), refer to the illustration shown right.



INOTE

If the VIN (chassis) reference number in the PCM (Parts catalog microfiche) appeared as:

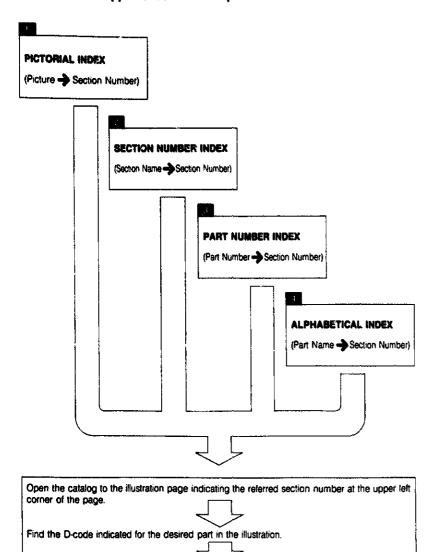
FC33 +-100001

.... the vehicle's VIN would be e.g. FC3311H0100001.

INSTRUCTIONS

HOW TO LOCATE PARTS

There are four approaches to locate parts as follows.

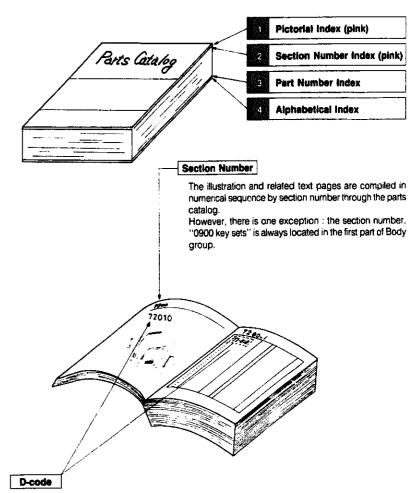


All your necessary information on the desired part is found at the referred D-code that is located

within the related text (s) following the illustration.

IMPORTANT -

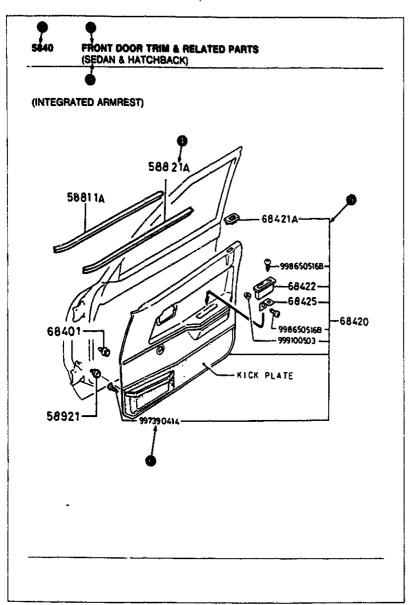
If you are not sure which parts catalog compiled to cover the model you are researching, refer to **MODEL IDENTIFICATION** and/or **VEHICLE IDENTIFICATION SYSTEM** located at the very front part of the parts catalog



In the text, the D-codes and the related information are listed in the alphabetical and numerical sequence by D-code within each section number

HOW TO INTERPRET THE ILLUSTRATION

in the example shown below, each item is interpreted as follows.



SECTION NUMBER

Each illustration is identified by Section Number which indicates the group of parts classified by function.

BECTION NAME

® SECTION'S APPLICATION

The section's application is indicated in parentheses () below the section name when the affected illustration/text is applicable to specific model, certain period of the production, etc.

O D-CODE (KEY NUMBER)

The D-code consisting of five or six digits serves as a "KEY NUMBER" to co-ordinate a drawing with its detail information in the text.

RELATIONSHIP BETWEEN ASSEMBLY AND ITS COMPONENTS

The relationship between an Assembly and its Components is illustrated only by drawing. The example shown left denotes that D-code 68420 includes D-codes, 68421A, 68422 and 68425 and standard part numbers, 998650516B, 999100503 and 997390414.

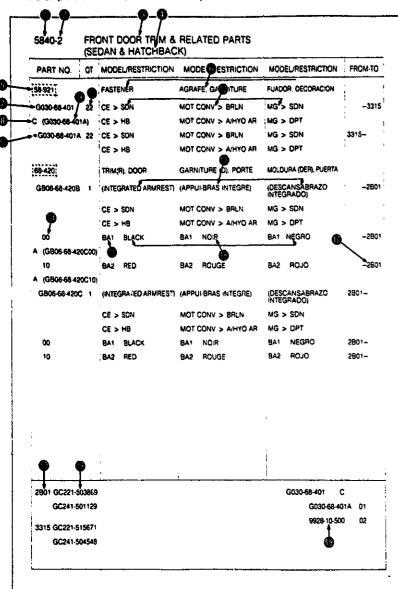
(I) STANDARD PART NUMBER

Nine or ten-digit number which appears in the illustration is standard part number.

The standard part number indicated in the illustration instead of D-code does not appear in the related text.

HOW TO INTERPRET THE TEXT

in the example shown below, each item is interpreted as follows.



- SECTION NUMBER
- TEXT SEQUENCE NUMBER

The number following a hyphen denotes the text sequence number within each section number.

- **6** SECTION NAME
- SECTION'S APPLICATION
- D-CODE

In the text, D-codes and the related information are listed in the alphabetic and numeric sequence by D-code within each section number.

(PART NAME

Part name is described for each D-code in one through three languages out of four languages such as English, French, Spanish and German.

The indicated languages vary, depending upon the market which the parts catalog is applicable to.

PART NUMBER

Under one D-code, if there are more than one part number due to the part change involved, the part numbers are listed in the sequence of the part production timing: the early used part number is shown first and the later one follows it.

(1) INTERCHANGEABILITY CODE

One-or two-digit alphabet appearing in the extrem left hand side of the text is an interchangeability code

This code indicates the nature of interchangeability between the two part numbers shown in the right with parentheses and above.

The following interchangeability codes have been currently used in the parts catalog.

Çode		Difinition
Α	One Way	A new part can be used in place of the former part, but the former part cannot be used in place of the new part.
AN	Both Way	A new part and the former part are fully interchangeable
С	Plus	A new part requires additional part(s) to be used in place of the former part
CG	Plus 8 mg	A new part requires additional partial and modification work to be used in place of the former part
G	Pius	A new part requires modification work to be used in place of the former part
s	One Way Backward	The former part can be used in place of a new part, but the new part cannot be used in place of the former part.

SUPERSEDING PART NUMBER

When a part is changed and new part is interchangeable with the former part, the new part number as the superseding part is shown in parentheses right under the former (superseded) part number.

NEW PART NUMBER IDENTIFICATION

An asterisk (*) denotes that the indicated part number has been added since the last microfiche edition (not the last paper edition).

The microfiche parts catalog is rerised more frequently than the paper one.

QUANTITY

This denotes the quantity of the part used under the indicated D-code within each section number.

MODEL APPLICATION

Model application for each part number is described in one through three languages out of four languages such as English, French, Spanish and German.

PART USAGE RESTRICTION

Part usage restriction is shown for factory installed option parts to indicate under what condition the part is installed.

This information is also described in one through three languages

COLOR CODE OF PART NUMBER

For color keyed parts, two-digit color code(s) appear(s) right under its basic part number consisting of nine or ten digits. The complete part number for color keyed parts consists of the basic part number (9 or 10 digits) and the color code (2 digits).

INTERIOR or PAINT CODE FOR VEHICLE

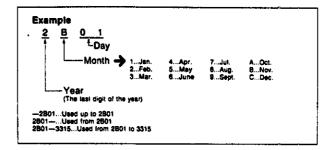
The applicable inerior or paint code(s) for the vehicle is (are) indicated to each color code of part number.

COLOR DESCRIPTION OF PART

A color description of the part is indicated to each part's color code in one through three languages.

(17) PART CHANGE DATE

When a part is added, changed or deleted, the effective date coded in four digits is shown as follows.



(I) VIN NUMBER

The VIN number(s) related to the part change date is (are) shown in the footnote column, referring each date shown above.

(19) MULTIPLE SUPERSESSION

Shown as the example is a multiple supersession identified by the interchangeability codes "C" and "CG": one part can be replaced by more than one part.

When the interchangeability codes "C" or "CG" appears in the text, a complete information on the multiple supersession will be shown in the footnote column of the same text.

Example

G030-68-401 C G030-68-401A 01 -9928-10-500 02

The left example should be interpreted as: Part No. G030-68-401 can be replaced by Part Nos. G030-68-401A (1 pc.) and 99928-10-500 (2 pcs.).

HOW TO INTERPRET THE VIN APPLICATION

If the part change date appears as the example below:

	PART NO.	QT	MODEL/RESTRICTION	MODEL/RESTRICTION	MODEL/RESTRICTION	FROM-TO
	11-210 ROO), C(MMECTING	DIELLE	BIELA	
0	E301-11-210	4	1100	1100 1300	1100 1300	-3801
0	E301-11-210A	4	1100 1300	1100 1300	1100 1300	3801-4215
•	E301-11-2108	4	1100 1300	1100 1300	1100 1300	4215-
		==				

3801 801012 805912 801032 824340 4215 801012 816750 801032 830192

- it should be interpreted: -

- Part No. E301-11-210 is applicable to 1100 cc, from the initial production through BD1012 805911 (= 805912 minus 1) and 1300 cc, from the initial production through BD1032 824339 (= 824340 minus 1).
- Part No. E301-11-210A is applicable to 1100 cc, from 8D1012 805912 through 8D1012 816749 (= 816750 minus 1) and 1300 cc, from 8D1032 824340 through 8D1032 830191 (= 830192 minus 1).
- (3) Part No. E301-11-2108 is applicable to 1100 cc, from and after 8D1012 816750 and 1300 cc, from and after 8D1032 83192.

Note:

The parts catalog often shows the catalog designation VIN instead of the actual VIN. For the correct interpretation for the catalog designation VIN, refer to explanation in "Vehicle Identification System" shown in the extreme right row of the last microfiche in the set.

HOW TO INTERPRET THE SUPERSESSION

If the supersession information appears as the example below:

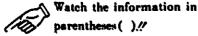
	PART NO.	T	MODEL/RESTRICTION
Interchange- ability Code Superseding Part Number	A (G030-68-401A)	R 12	1500 Model Application for
Color Code	68-420 TRIM (R) C	00	OOR
01.0.000	G806-68-420A	1	BA1 BLACK
Interchange-	A (GB06-68-420B00)	-	DAT OFFICE
ability Code Superseding	10 A (GB06-68-420B10)		BA2 RED
Part Number	G806-68-420B 00	1	BA1 BLACK
	10	Ì	BA2 RED

- it should be interpreted: -

- Part No. G030-68-401A can be used in place of part No. G030-68-401.
- Part No. G806-68-420800 can be used in place of part No. GB06-68-420A00.
- 3 Part No. G806-68-420810 can be used in place of part No. G806-68-420A10.

HOW TO INTERPRET THE MODEL APPLICATION

If the model application and the usage restriction appear as the example below:



3210 -1 STEERING COLUMN (SEDAN)

ſ	PART NO.	-	******		
Ļ	PART NO.	at	MODEL/RESTRICTION	MODEL/RESTRICTION	MODEL/RESTRICTION
	32-071 BUSH	•		BUSELURE	B U1E
0	8001-32-071	1			
	32-100 SHAF	T ENG	Y. ABSORBER		
ı	#	r, Enu	. ABSUNDER	COLONE TELESCOPIQUE	EJE, AMORTIQUA
9	BA29-32-100A	1	(W/POWER STEERING)	(A/DIRECTION ASSISTEE)	(C/DIRCCION DE POTENCIA)
			1300 > MT	1300 > 8, V. MANU	1300 > TM
			1500 > MT	1500 > 8. V. MANU	1500 > TM
Ī				Ì	

- it should be interpreted: -

- 1 Part No. 8001-32-071 is applicable to all the Sedans covered by this particular catalog.
- Part No. 8A29-32-100A is applicable to Sedan 1300 Manual Trans, and Sedan 1500 Manual Trans in case they are equipped with the power steering.

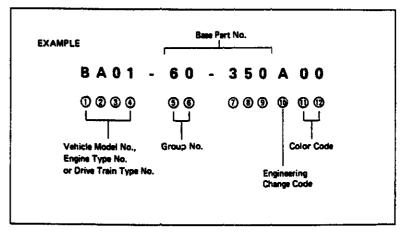
MAZDA PART NUMBERING SYSTEM

Mazda Part Numbers are generally classified into three categories: General Service Parts & Accessories, Standard Parts and Special Tools.

Note: Mazda Part Number consists of numeric and alphabet letters. In order to avoid the confusion due to similar characters among number and alphabet, alphabet letters I and O are not used in the part number. However, these letters are rarely used in 10th digit of the part number as an exception.

MAZDA GENERAL SERVICE PARTS & MAZDA ACCESSORIES

These part numbers besically consist of nine or ten digits. The 10th digit (if applicable) identifies the engineering change of the part. The color keyed part, however, consists of twelve digits since two-digit color code are added to nine or ten-digit number to identify its color.



Note: In case the engineering change is not made to a part, the 10th digit of the part number is left blank even for the color coded part, e.g.,

BA01-60-350 00 L_{Blant}

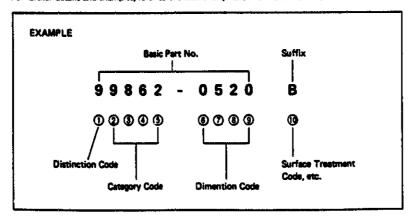
MAZDA STANDARD PARTS

The Parts standardized in form and dimension such as Bolts, Nuts, Washers, Hoses, Disc Wheels, etc. are called Mazda Standard Parts.

All Mazda Standard Part Numbers are identified by "9" in the first digit. The numbering structure of Standard Parts varies, depending upon the type of part.

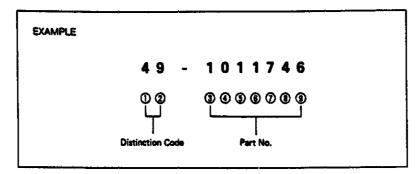
The following is just one example of Standard Part Number.

For further details and examples, refer to the wall chart, "LIST OF STANDARD PARTS".



MAZDA SPECIAL TOOLS

In order to repeir Mazda Vehicles, several special tools are required. These are called Mazda Special Tools. Mazda Special Tools are identified by the Part Number starting with "49".



ADBREV.	MAY REPLACE	ABRREV.	MAY REPLACE	ABBREV.	MAY REPLACE	ABBREV.	MAY REPLACE
1ST	First	CAL.	California	ELEC.	Electric	ININ.	kner
2ND	Second	CASS.	Cassette	ENG.	Engine	INT.	Interior
3RD	Third	CAT.	Category	ETR	Electronically Tuned	INTMT.	Intermittent
4TH	Fourth	Cd	Coefficient Of Drag		Radio	INJ.	Injector, Injected
4 SPD	Four Speed	CD	Compact Disk	EXC.	Except	I.R.S.	Independent Rear
4WS	Four Wheel Steering	C.G.R.	Constant Gear Ratio	EXH.	Exhaust		Suspension
4MD, 4X4	Four Wheel Drive	CHG.	Change	EXT.	Extension		
5TH	Fish	CHK.	Check	EQ	Equalizer	JAN.	January
5 SPD	Five Speed	CHMBR	Chamber			JUL.	July
	1114 40044	CHN.	Chain	FEB.	February	JUN.	June
AA.	Anti Afterbum	CIGAR.	Cigarette	FED.	Federal	••••	
A.A.S.	Auto Adjusting	Ċ	Coefficient Of Lift	F.I.	Fuel Injection	KG	Kilogram
7 III II 20	Suspension	CLPR	Caliper	FLEX	Flexible	KNA	Kilorneter
ABS	Anti Lock Braking	CNVTR.	Converter	F/LID	Fuel Lid	KW	Kilowrest
	System	COMB.	Combination	FRT.	Front	****	
A/C	Air Conditioning	COND.	Condenser	FRST	Firestone	(L), LT	Left
A.C.C.	Autometic Cruise	COMP.	Compressor	FSTNR.	Fastener	L=	Length
	Control	CONV.	Convertible			LCD	Liquid Crystal Display
ACCEL.	Accelerator	C/P	Cab Plus	G	Gram	L/B	Long Bed
A.C.V.	Air Control Valve	C.S.D.	Cold Start Device	GAS.	Gasoline	LH	Left Hand
A.E.	Acoustical Equalizer	CSTG.	Coasting	GDYR	Goodyear	LPG	Liquid Petroleum Gas
ALUM	Aluminum	CTR.	Center	GEN.	General	L.S.D.	Limited Slip
ALL	Automatic Load	CTRL.	Control	GOV.	Governor		Differential
	Leveling	CA	Constant Velocity	GRN.	Green	LWR	Lower
ALT.	Alternator	CVR.	Cover	GRY.	Gray	LX.	Lucury
AMP.	Amplifier	CYL.	Cylinder	GSKT.	Gasket		•
ANT.	Antenne					M	Metallic
APR.	April	ÐASH.	Dashboard	H.A.C.	High Altitude	MAR.	March
ASSY.	Assembly	Db	Decibels		Compensator	MC	Mica
A/T	Automatic Transmission	DEC.	December	HARN.	Harness	MCHN	Michelin
AUG.	August	DEF.	Defroster	H/B	Hatchback	MLDG.	Moulding, Mould
AUTO.	Autometic	DIAPH	Diaphragm	HD.	Head	MM	Millimeter
		DIFF.	Differential	H/DUTY	Heavy Duty	MNFLD.	Manifold
BAL.	Balance	DNLP	Dunlop	HDWE.	Hardware	MPX	Multiplex
BELT.	Beltline	DOHC	Double Overhead	HI. ALT.	High Altitude	MSTR.	Master
BFGR	B. F. Goodrich		Camsheft	HSG.	House, Housing	M/T	Manual Transmission
BRDG	Bridgestone	DSL.	Diesel	HTR.	Heater	MTG.	Mounting
BRG.	Bearing	DTSS	Dynamic Tracking			MTR	Manually Tuned Radio
BRKT.	Bracket		Suspension System	×c	Integrated Circuit		
BRN.	Brown	DX	Deluxe	ĮD.	Inside Diameter	N=	Number Of Teeth
BLK.	Black			IGN.	Ignition	N/A	Not Available
BLU.	Blue	ECAT	Electronically	ILLUM.	Muminetion,	N/B	Notchback
BMPR.	Bumper		Controlled A/T		Humineted	NO.	Number
B.S.V.	Bleed Solenoid Valve	EGI	Electronic Gas	!NCL	Includes	NORM.	Normal
BULL.	Bulletin		Injection	IND	Indicator	NOV.	November
BW	Black Wall	EGR	Exhaust Gas	INFO.	Information		
			Recirculation	INST.	Instrument		

ABONEV.	MAY REPLACE	ABBREV.	MAY REPLACE
ост.	October	SPEC.	Specification
OD	Outer Diameter	SPEEDO.	Speedsmeter
C/DRIVE	Overdrive	SPG.	Spring
OHC	Overhead Carnshaft	SPKR.	Speaker
CPT.	Optional	SPRKT.	Sprocket
0.\$.	Oversize	SRS	Supplemental
OUT.	Outer		Restraint System
		STAB.	Stabilizer
PANSC	Panasonic	STD.	Standard
PARK.	Parking	STRG.	Steering
PB	Parking Brake	S/ROOF	Surroof
PCV	Positive Crankcase	SUSP.	Suspension
	Ventilation	SW	Station Wagon
PIN.	Pinion	SW.	Switch
PKG	Package	SYNC.	Synchronizer
PLR	Piller	_	
PROD.	Production	F	Thickness
P/S	Power Steering	TEMP.	Temperature
P/TRIM	Piller Tricn	THERMO.	Thermostat
PTH	Phillips Truss Head	TMG.	Timing
PWR.	Power	T/MISSION	Transmission
	_	TRK.	Truck
QYR.	Quarter	T/LID	Trunk Lid
QTY.	Quantity	T/S	Touring Sedan
-		TTL	Twin Trapszoidal
(R), RT	Right		Links
RH	Right Hand	TURBO	Turbocharged
RAD.	Radiator		• •
REINF.	Reinforcement	UP.	Upper
REG.	Reguler	U.S.	Undersize
REGUL.	Regulator		
REL.	Release	VAC.	Vecuum
REM.	Remote	V.G.R.	Variable Gear Ratio
RET.	Return	VPV	Variable Port Valve
REV.	Reverse	VNL.	Vinyl
RR.	Rear	***	10M 4.1
RWL	Reised White Letters	W=	Width
		W/	With
S/B	Short Bed	W/P	Water Pump
S/ROD	Shift Rod	WGN.	Wagon
S/S	Supercession	WHL.	Wheel
SDN.	Sedan	W/O	Without
SEP.	September	WHT.	White
SERV.	Service	W/SHIELD	Wind Shield, Screen
SUND.	Salenoid		Wind Screen
SOHC	Single Overhead	WTR.	Water White Walls
		W/W	white wells

mazoa

1986-88 RX-7 ACCESSORIES

AERO

0000-86-325 - Wing Spoiler P061-V4-920 - Pactory Spoiler

AIR CONDITIONER

Refer to Accy. Bulletin XA-1 for Aig Conditioner information.

ALARM

0000-88-1901 - Electronic Shock Sensor Refer to Accy, Bulletin XG-6 for Alarm information.

ARM REST

Refer to Accy. Bulletin XN-1 for replacement parts.

BATTERY

0000-80-126F

Refer to Accy, Bulletin XG-4 for Battery information.

BLOCK HEATER

0000-88-(600

Refer to Accy. Bulletin XG-5 for installation information.

CAR COVER

0000-88-092A - Evolution 3 Blue 0000-88-090 -LK - Lock Kit Refer to Accy, Bulletin XG-8 for more Car Cover information.

CARGO COVER

FB01-V1-350 -iF - Red FB01-V1-350 -5F - Blue FB01-V1-350 -7F - Grey

CIGARETTE LIGHTERS

B001-66-252

CRUISE CONTROL

8AF1-66-340 - Coupe 8AF2-66-340 - Convertible Refer to Accy. Bulletin XG-7 for more Cruise Control information.

DOOR EDGE GUARDS

0000-88-3199-BK - Black Universal Type

FLOOR MATS

0000-88-7688-05 - Gray Plush Mat 0000-88-7688-11 - Wine Plush Mat 0000-88-7688-50 - Blue Plush Mat 0000-88-7688-TA - 10th Anniversary Edition Mat

FOG LIGHTS

0000-88-500A-R6 - Clear Complete Kit Refer to Accy. Bulletin XE-4 for Fog Light parts information.

FRONT MASK

0000-88-0588 - GTU, w/o Air Dam

MUD GUARDS

F045-V3-350 - OF - Front Set F045-V3-351 - OF - Front Left F045-V3-352 - OF - Front Right F045-V3-360 - OF - Rear Set F045-V3-361 - OF - Rear Left F045-V3-362 - OF - Rear Right

PAINT

Refer to Accy. Bulletin XE-2 for Touch-Up Paint information.

RACKS

0000-88-1077 - Piper Ski Rack 0000-88-1067 - Sport Rack 0000-88-1200 - Ski Attachment 0000-88-1300 - Bike Attachment 0000-88-1400 - Sail/Surf Attachment 0000-88-1500 - Luggage Attachment

STEREO EQUIPMENT

Refer to Accy. Bulletins XS-1, XS-2, and XS-3 for Audio information.

SUNROOF WIND DEFLECTOR

0000-86-3007

TIRES

Refer to Accy. Bulletins XE-1 for Tire information.

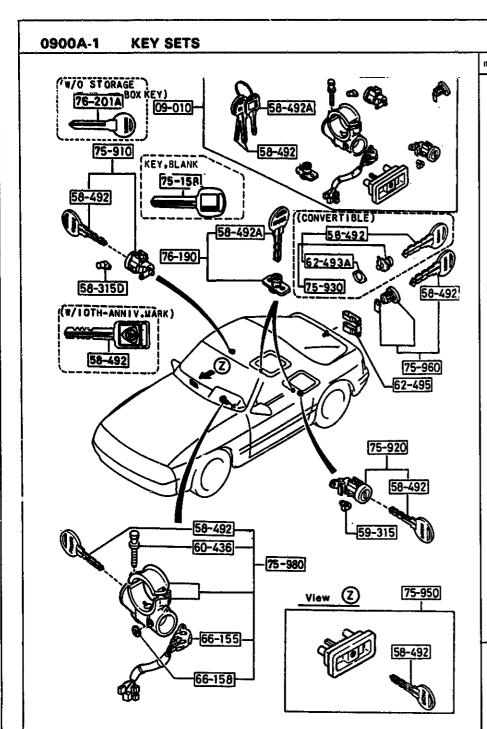
WHEEL LOCKS

0000-88-120C - Wheel Lock Set 0000-88-120C-BP - Lock Blister Pack Refer to Accy, Bulletin XE-5 for more Wheel Lock information.

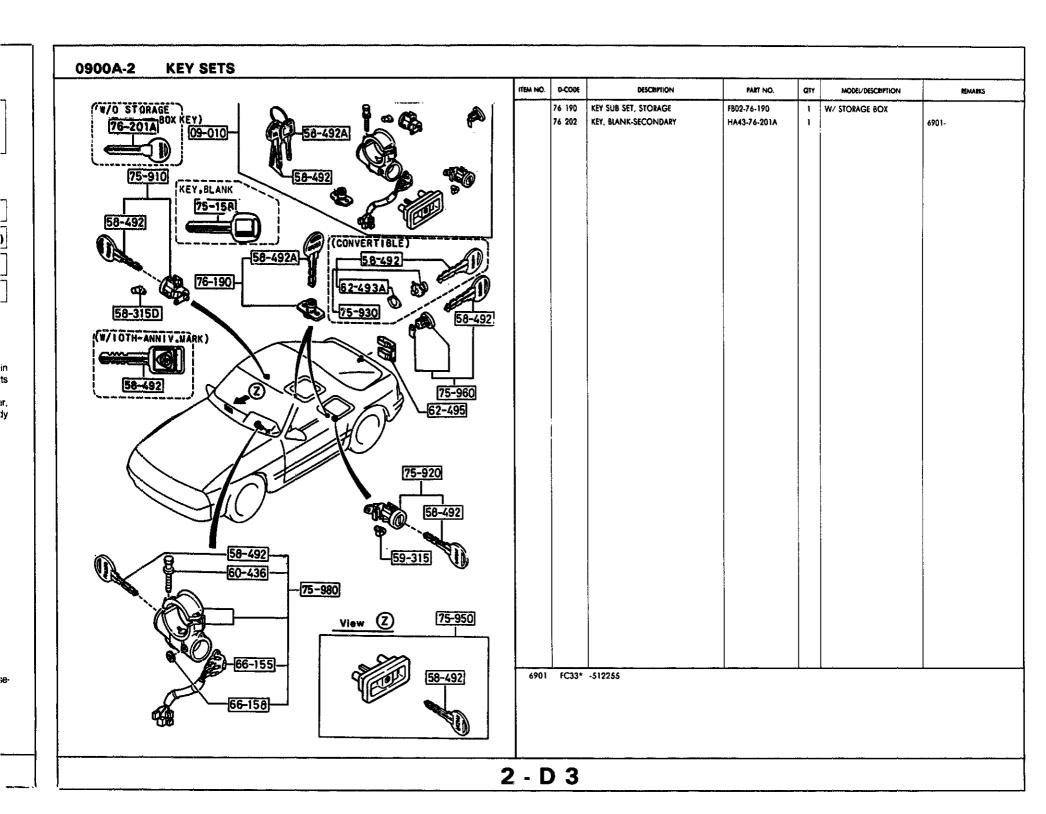
SECTION INDEX -- BODY

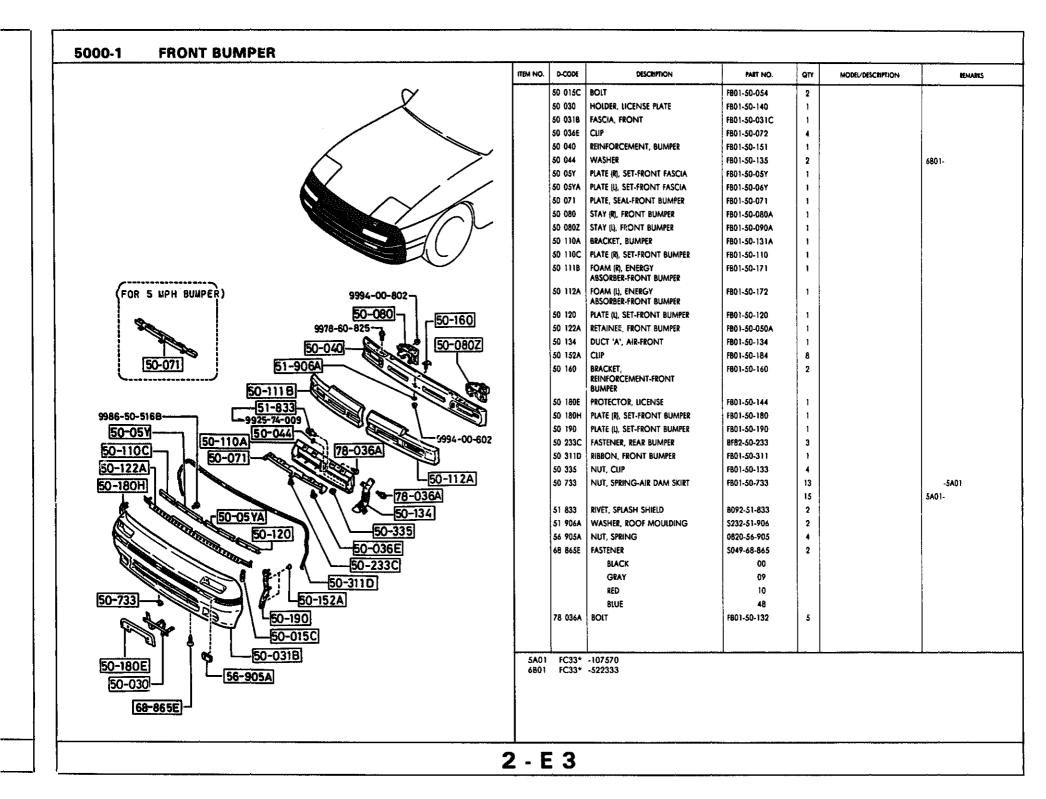
THENG DOMON	987.HQ.	SCHOM NAME	STATING STATING	98CT. NO.	SECTION MAKE	STARTING LOCATION	SECT. NO.	SECTION MALE
- C 3	0900A	KEY SETS	2-16	5500B	DASHBOARD EQUIPMENTS (CONVERTIBLE)	2 - L14	6230	LIFT GATE MECHANISMS (COUPE)
- E 3	5000	FRONT BUMPER	2 - K 6	5520	METER HOOD	2 - N14	6300A	WINDOW GLASSES
+ f 3	5005	RADIATOR GRILLE	2 - 1 6	5530	SPEEDOMETER CABLE	2 - C15	6330	SUNROOF
- G 3	5010A	REAR BUMPER	2 - M 6	5540	METER COMPONENTS	2 - E15	6330A	(COUPE) SOFT TOP
- H 3	5030A	WINDOW MOULDINGS	2 - C 7	5540A	(COUPE) (W/O ANTI-LOCK BRAKE SYSTEM) METER COMPONENTS	2.613	6330A	(CONVERTIBLE)
-13	5040A	BODY MOULDINGS		301011	(COUPE) (ANTI-LOCK BRAKE SYSTEM)	2 - G15	6600B	SWITCHES & RELAYS (ENGINE) (W/O TURBO)
-13	5060A	SIDE PROTECTORS	2 · E 7	5540B	METER COMPONENTS (CONVERTIBLE)	2 - 115	6600BA	SWITCHES & RELAYS (ENGINE)
- K 3	5100 5103	HEAD LAMPS HEAD LAMP RETRACTORS	2-F7	5560	DASHBOARD & RELATED PARTS			(TURBO)
- L 3 - M 3	5105	FRONT COMBINATION LAMPS	2-17	5570	CONSOLE	2 - M15	1	DASHBOARD SWITCHES (MANUAL OPERATING)
- 611 9	3.03	TROPES COMBINATION DAMAS	2 - K 7	5580	VENTILATOR	2 - N15 2 - C16	6611	COMBINATION SWITCH
· C 4	5110A	REAR COMBINATION LAMPS	2 - C 8	5700A	FRONT SEATS	2 - D16	6615	CLUSTER SWITCH POWER WINDOW SWITCHES
-E4	5120	LICENSE LAMPS	2-C9	5700AA	(COUPE) FRONT SEATS	2 - E16	6620	DOOR SWITCH
• F 4	5125	INTERIOR LAMPS		0.00.00	(COUPE) (LEATHER)	2 - F16	6630	RELAYS & CPU (BODY)
. G 4	5130	OVERHEAD CONSOLE (COUPE)	2 - C10	5700AB	FRONT SEATS (CONVERTIBLE) (CLOTH)	2 - G16	6635	HORNS
- H 4	5170	ORNAMENTS	2 - F10	5700AC	FRONT SEATS	2 - H16	6640	AUTO CRUISE CONTROL SYSTEM
-14	5180	COWL & EXTRACTOR GILLES			(CONVERTIBLE) (LEATHER)	2 - 116	6680	AUDIO SYSTEMS (RADIO & TAPE DECK)
- K 4	5230	HOOD	2 - 110	5750A	REAR SEATS (CLOTH)			
+ L4	5260	TRUNK LID (CONVERTIBLE)	2 - C11	5750AA				
- M 4	5310	BODY PANELS (FRONT) (COUPE)	2 - H11	5790A	(LEATHER) SEAT BELTS			•
- N 4	5310A	BODY PANELS (FRONT) (CONVERTIBLE)	2 - 111	5800A	FRONT DOORS			
- C 5	5820	BODY PANELS (FENDER & WHEEL APRON)			(COUPE)			
		(COUPE)	2 - K11	5800AA	FRONT DOORS (CONVERTIBLE)			
2 - 0 5	5320B	BODY PANELS (FENDER & WHEEL APRON) (CONVERTIBLE)	2 - C12	5830A	FRONT DOOR MECHANISMS			
2 - E 5	5330	BODY PANELS (DASH & COWL PANEL)			(COUPE)			
2 - F S	5340A	BODY PANELS (SIDE)	2 - H12	5830AA	FRONT DOOR MECHANISMS (CONVERTIBLE)			
2 - H 5	5340AA		2 - C13	5840A	FRONT DOOR TRIMS & RELATED PARTS (COUPE)			
2 - K 5	5360A	(CONVERTIBLE) BODY PANELS (ROOF) -	2 - K13	5840AB	FRONT DOOR TRIMS & RELATED PARTS (CONVERTIBLE)			
? - L 5	5370	(COUPE) BODY PANELS (FLOOR)	2 - N13	6100	HEATER	1		
		(COUPE)	2 - C14	6110	HEATER UNIT COMPONENTS			
2 - M 5	5370A	BODY PANELS (FLOOR) (CONVERTIBLE)	2 - D14	6115	HEATER CONTROLS COMPONENTS			
2 - C 6	5390	FLOOR ATTACHMENTS	2 - E14	6120	HEATER BLOWER COMPONENTS			
		(COUPE)	2 - F14	6130	AIR CONDITIONER (W/O AIR CONDITIONER)	ŀ		
2 - E 6	5390A	FLOOR ATTACHMENTS (CONVERTIBLE)	2 - G14	6132A	CONDENSER PACKAGE			
2 - G 6	5500	DASHBOARD EQUIPMENTS (COUPE) (W/O ANTI-LOCK BRAKE SYSTEM)	2 - 114	6142A	COMPRESSOR MOUNTING KIT, COMPRESSOR/CLUTCH ASSEMBLY & REPAIR PARTS			
2 - 1 6	5500A	DASHBOARD EQUIPMENTS	2 - J14	6152A	EVAPORATOR PACKAGE			
	1	(COUPE) (ANTI-LOCK BRAKE SYSTEM)	2 - K14	6200	LIFT GATE	1	1	

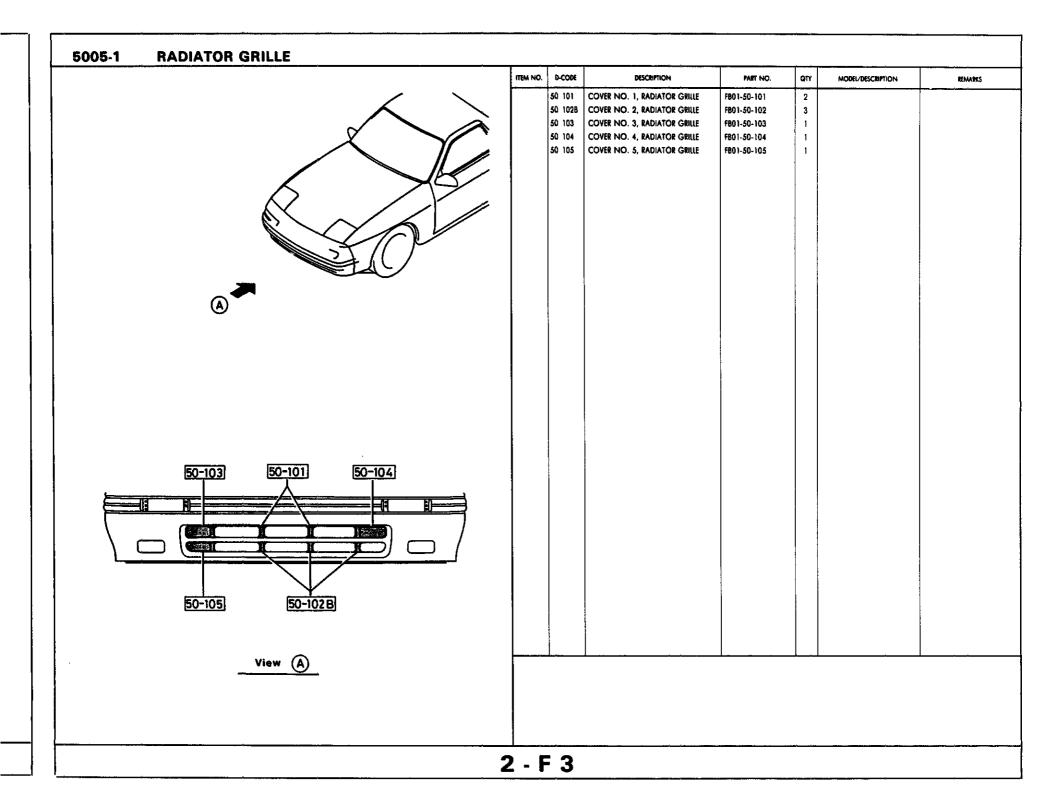
2 - B 3

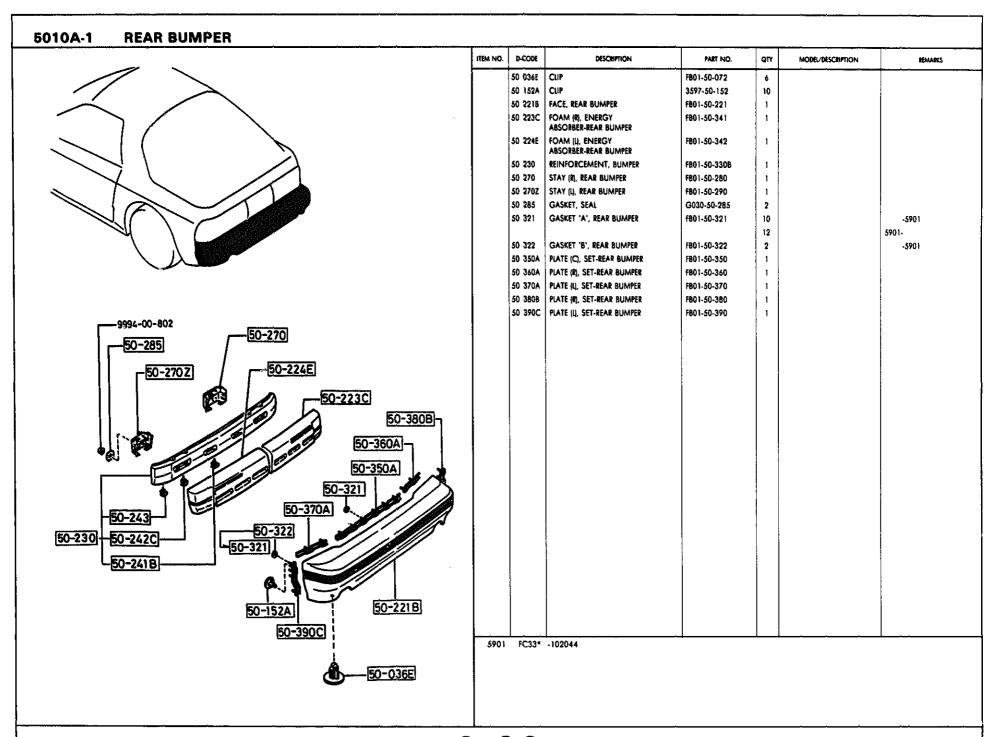


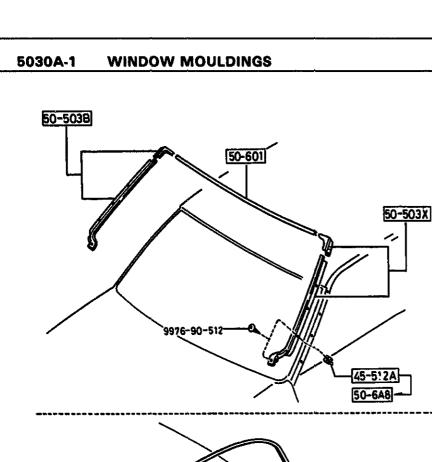
10 .	D-COOE	DESCRIPTION	PART NO.	QTY	MODEL/DESCRIPTION	REMARKS
	09 010	KEY SET	FB67-09-010B	1		
		DARK GRAY	07			
		BLUE	48			
			FB68-09-010B	1	CONV.	
		DARK GRAY	07			
		BLUE	48			
			FB01-09-010C	1	COUPE W/O STORAGE BOX	
		DARK GRAY	07			
		RED	10			
		BLUE	48			i
			FB02-09-010C	1	COUPE W/ STORAGE BOX	
		DARK GRAY	07	- [
	ļ	RED	10			
		BLUE	48			
	58 315D	CLIP (R)	G030-58-315	1	COUPE	
				2	CONV.	
	58 492	KEY, PRIMARY	HA43-76-201A	2	KEY NO. REQUIRED	
	58 492A	KEY, SECONDARY	HA43-76-202	1	KEY NO. REQUIRED	
		REFER TO PARTS BULL NO. A-2-4 FOR MORE KEY INFO.				
	59 315	CLIP	G030-59-315	1		
	60 436	BOLT, SET	H043-66-154	2		
	62 493A	GASKET, KEY CYLINDER	FB67-56-904	1	CONV.	
	62 495	RETAINER, LOCK CYLINDER	FB01-62-495	1	COUPE	
	66 155	SWITCH, IGNITION	FB01-66-151	1		
	66 158	NUT, SPEED-STEERING LOCK	BC46-66-15B	2		
	75 158	KEY, BLANK	HA43-76-202	1		
	75 910	KEY SUB SET (R), DOOR	FB01-76-210B	1		
	75 920	KEY SUB SET (U), DOOR	FB01-76-2208	1		
	75 930	KEY SUB SET, TRUNK	FB68-76-230	1	CONV.	}
	75 950	KEY SUB SET, GLOVE	FB01-76-250	1		-7701
		DARK GRAY	07			
		RED	10			
		BLUE	48			
			F802-76-250	1		7701-
		DARK GRAY	07			
		RED	10			
	l	BLUE	48			
	75 960	KEY SUB SET, LIFT GATE	FB01-76-260	1		
	75 980	KEY SUB SET, IGNITION SWITCH	fB01-76-290	1	İ.,	

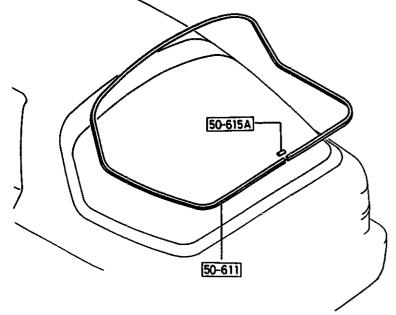












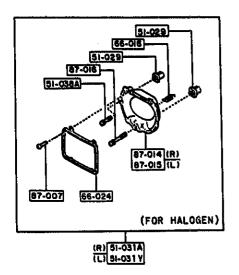
ITEM NO.	D-CODE	DESCRIPTION	PART NO.	QTY	MODEL/DESCRIPTION	REMARKS
	45 512A	GROMMET, SCREW	WA01-45-512	8		-5818
	50 5038	MOULDING SET (R), FRONT SIDE	BAF1-50-860	ı		
	50 503X	MOULDING SET (L), FRONT SIDE	8AF1-50-870	ı		
	50 601	MOULDING, WINDOW-FRONT	FB01-50-601A	ı		
	50 611	MOULDING, REAR WINDOW	FB01-50-6118	ı	COUPE	-7701
		< A >	FB01-50-611C	1	COUPE	7701-
İ	50 615A	JOINT, BACK WIND MOULDING	FB01-50-615B	1	COUPE	-7701
			FB01-50-615C	1	COUPE	7701-
	50 6A8	GROMMET, SCREW-FRONT WINDOW MLDG.	FB01-50-6AB	8		5B18-
	}			ĺ		
İ						
l						
				İ		
l						
1						
	<u> </u>					
5B18	FC33*	-116564				


5B18 FC33* -116564 7701 FC33* -550169

	ITEM NO.	D-CODE	DESCRIPTION	PART NO.	QTY	MODEL/DESCRIPTION	REMAR
		50 942C	MOULDING (R), REAR	FB01-50-942A	1	COUPE REGULAR TYPE	
50-942C				FB01-75-942	1	COUPE RAIN TYPE	
		50 943C	MOULDING (U, REAR	FB01-50-943A	1	COUPE REGULAR TYPE	
				FB01-75-943	1	COUPE RAIN TYPE	
\ \							
\ \							
							<u> </u>
50-943C							
	<u> </u>			*			

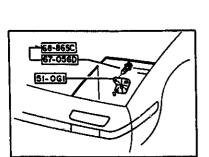
5060A-1 SIDE PROTECTORS			-				· · · · · · · · · · · · · · · · · · ·
<u></u>	ITEM NO.	D-CODE	DESCRIPTION	PAIT NO.	QΤΥ	MODEL/DESCRIPTION	REMARKS
		50 975	GASKET	FB01-50-945	8		
			PROTECTOR 'A' (R), SIDE	FB01-50-910	1		
			PROTECTOR 'A' (L), SIDE PROTECTOR 'B' (R), SIDE	FB01-50-920 FB02-50-681	1 .		
			PROTECTOR 'B' (L), SIDE	FB02-50-691	1 1		
			PROTECTOR 'C' (R), SIDE	FB02-50-682	i		
			PROTECTOR 'C' (I), SIDE	FB02-50-692	1		
			PROTECTOR 'D' (R), SIDE	FB02-50-683	1		
			PROTECTOR 'D' (L), SIDE	fB02-50-693	1		
			PROTECTOR 'E' (R), SIDE	FB01-50-930	1		
		50 995Y	PROTECTOR 'E' (4), SIDE	FB01-50-940	1		
50-995A(R) 50-995A(R) 50-993Y(L) 50-991A(R) 50-993Y(L) 50-991Y(L)							
2	- J	3					···

5100-1 HEAD LAMPS

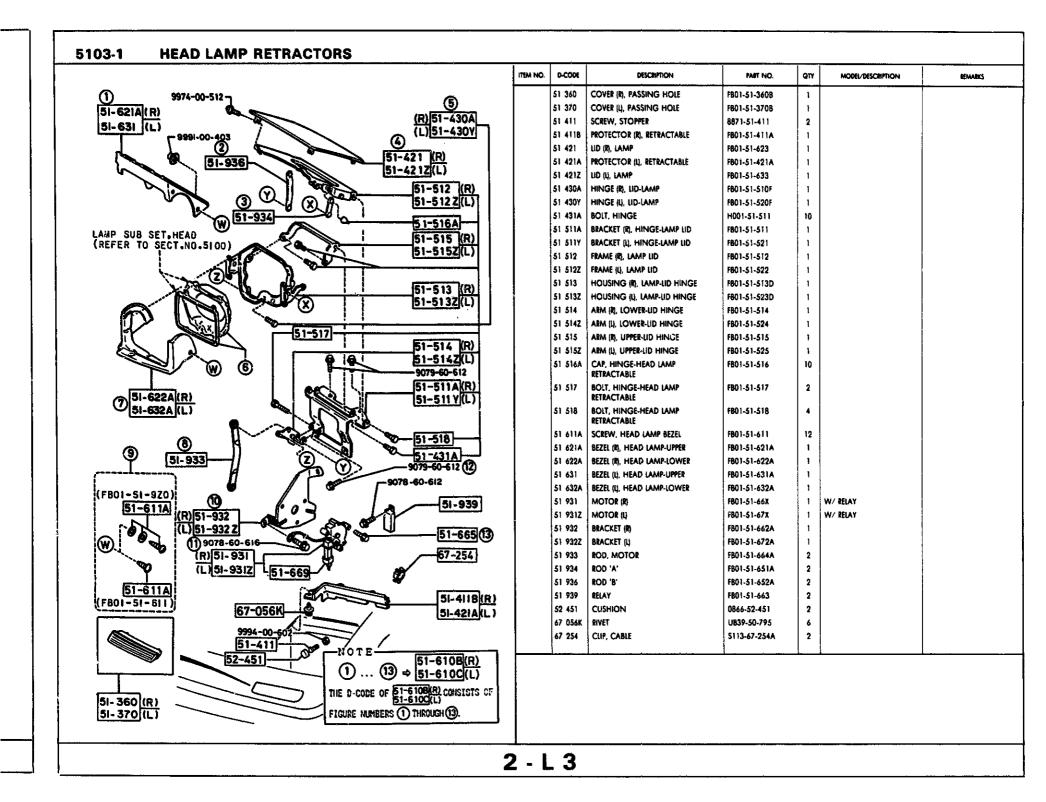


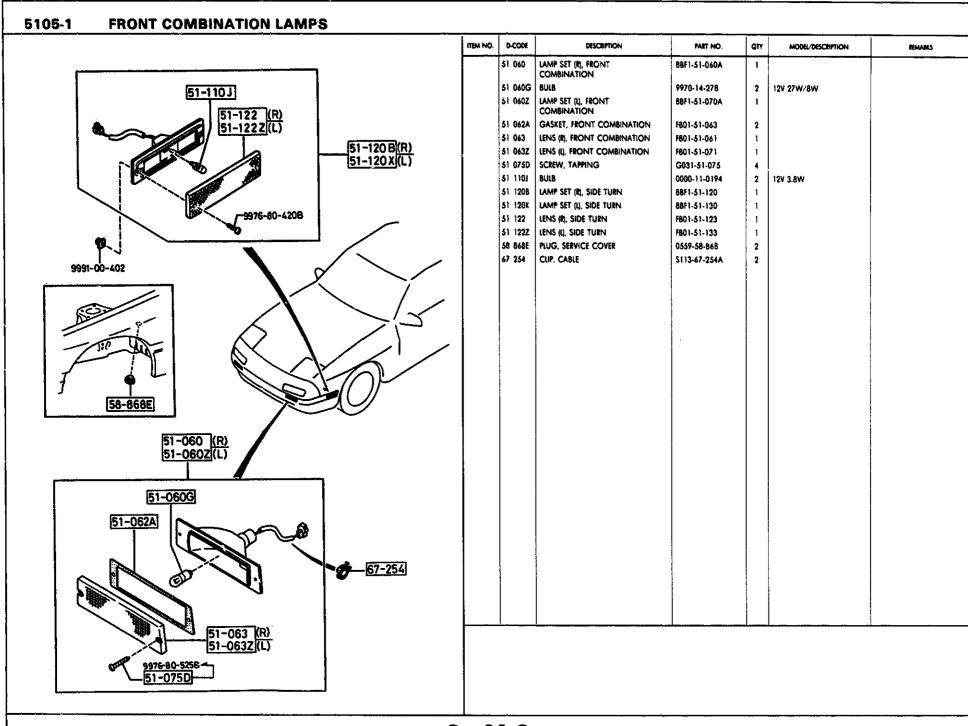


(FOR HALOGEN)
51-032A



ITEM NO.	D-CODE	DESCRIPTION	PART NO.	Ø1X	MODEL/DESCRIPTION	REMARKS
	51 029	GROMMET, SCREW	0483-66-061A	4		
	51 031A	LAMP SUB SET (R), HEAD	8BF1-51-032	1	HALOGEN	
	51 031Y	LAMP SUB SET (U, HEAD	8BF1-51-042	1	HALOGEN	
	51 032A	UNIT, HEAD LAMP	0000-11-6054-HP	2	HALOGEN	
	51 038A	SCREW, ADJUST	FB01-51-047	2		
	51 0G1	COVER, SEAL-SHROUD	FB01-51-0G1	2		
	66 016	SPRING, ADJUST	FB01-51-036	2		
	66 024	RING, RETAINING	BA03-51-033	2		
	67 056D	RIVET	W023-67-056	6		
	84 851A	BEAM, SEALED	0000-11-6052	2		
	87 007	SCREW	8239-51-035	8		
	87 014	RING (R) MOUNTING	FB01-51-032	1		
	87 015	RING (L) MOUNTING	FB01-51-042	1		
	87 016	SCREW, ADJUST	FB01-51-037	2		
		REFER TO ACC. BULL. NO. XE-4 FOR FOG & DRIVING LIGHTS INFO.				
				ļ		
					}	
			1	ļ	į	
	ļ					
	1				İ	
				1		
	İ					
	1					
	1			1	1	

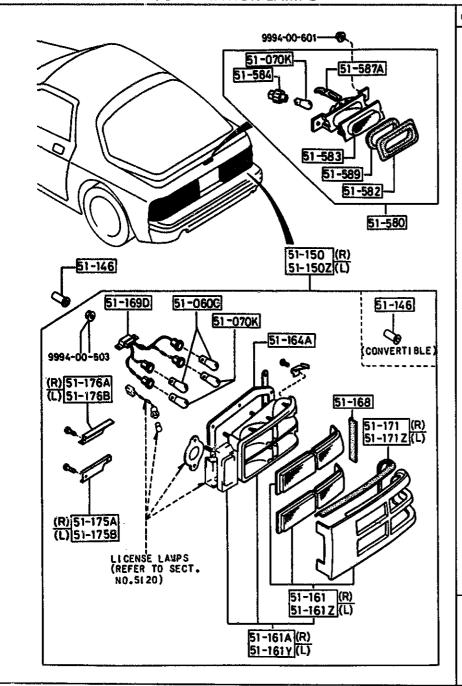




SECTION INDEX - BODY

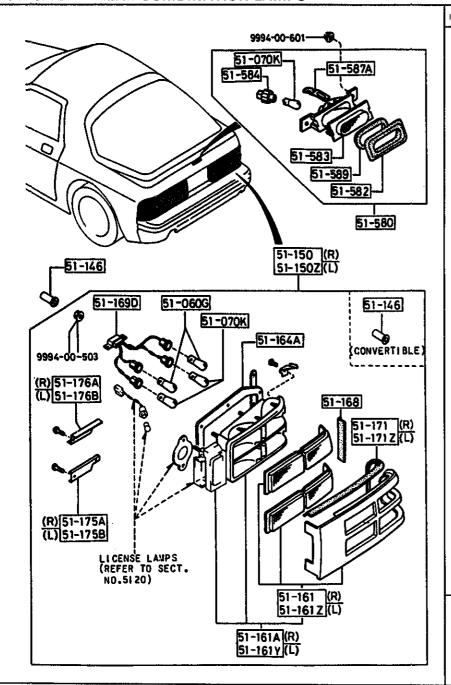
STATING LOCALON	9917. NO.	SICHOM HANE	STATING LOCATION	30 (7, NQ.	SECTION NAME	STATION LOCATION	SECT. NO.	SECTION NAME
2 - C 3	0900A	KEY SETS	2 - J 6	55008	DASHROARD EQUIPMENTS (CONVERTIBLE)	2 - 114	6230	LIFT GATE MECHANISMS
2 · £ 3	5000	FRONT BUMPER	2 K 6	5520	METER HOOD	2 - N14	6300A	(COUPE) WINDOW GLASSES
2-F3	5005	RADIATOR GRILLE	2-16	5530	SPEEDOMETER CABLE	2 · C15	6330	SUNROOF
	5010A	REAR BUMPER	2 - M 6	5540	METER COMPONENTS			(COUPE)
	5030A	MINDOM WONTDING?			(COUPE) (W/O ANTI-LOCK BRAKE SYSTEM)	2 - E15	6330A	SOFT TOP (CONVERTIBLE)
	5040A	BODY MOULDINGS	2 - C 7	5540A	METER COMPONENTS (COUPE) (ANTI-LOCK BRAKE SYSTEM)	2 - G15	6600B	SWITCHES & RELAYS (ENGINE)
2 - j 3 2 - K 3	5060A 5100	SIDE PROTECTORS HEAD LAMPS	2 - E 7	5540B	METER COMPONENTS	2 - J15	6600BA	(W/O TURBO)
2-13	5103	HEAD LAMP RETRACTORS	2-F7	5560	(CONVERTIBLE) DASHBOARD & RELATED PARTS	2.113	9900BA	SWITCHES & RELAYS (ENGINE) (TURBO)
2 · M 3	5105	FRONT COMBINATION LAMPS	2-17	5570	CONSOLE	2 - M15	6610	DASHBOARD SWITCHES (MANUAL OPERATING)
			2 - K 7	5580	VENTILATOR	2 - N15	6611	COMBINATION SWITCH
2-C4	5110A	REAR COMBINATION LAMPS	2-C8	5700A	FRONT SEATS	2 - C16	6612	CLUSTER SWITCH
2 · E 4	5120	LICENSE LAMPS	!		(COUPE)	2 - D16	6615	POWER WINDOW SWITCHES
2 · F 4	5125	INTERIOR LAMPS	2 - C 9	5700AA	FRONT SEATS (COUPE) (LEATHER)	2 - E16	6620	DOOR SWITCH
2-G4	5130	OVERHEAD CONSOLE (COUPE)	2 - C10	5700AB	FRONT SEATS	2 - F16	6630	RELAYS & CPU (BODY)
2 - H 4	5170	ORNAMENTS]	(CONVERTIBLE) (CLOTH)	2 - G16	6635	HORNS
2 - 14	5180	COWL & EXTRACTOR GILLES	2 - F10	5700AC	FRONT SEATS (CONVERTIBLE) (LEATHER)	2 - H16	6640	AUTO CRUISE CONTROL SYSTEM
2 - K 4	5230	HOOD	2 - 110	5750A	REAR SEATS	2 - 116	6680	AUDIO SYSTEMS (RADIO & TAPE DECK)
2-14	5260	TRUNK LID (CONVERTIBLE)			(CLOTH)			
2 - M 4	5310	BODY PANELS (FRONT) (COUPE)	2 - C11	5750AA	REAR SEATS (LEATHER)			
2 · N 4	5310A	BODY PANELS (FRONT)	2 - H11	5790A	SEAT BELTS			
		(CONVERTIBLE)	2 - J11	5800A	FRONT DOORS (COUPE)			
2 - C 5	5320	BODY PANELS (FENDER & WHEEL APRON) (COUPE)	2 - K11	5800AA	FRONT DOORS (CONVERTIBLE)			
2 - D 5	5320B	BODY PANELS (FENDER & WHEEL APRON) (CONVERTIBLE)	2 - C12	5830A	FRONT DOOR MECHANISMS (COUPE)			
2 - E \$	5330	BODY PANELS (DASH & COWL PANEL)	2 - H12	5830AA	FRONT DOOR MECHANISMS (CONVERTIBLE)			
2 - F 5	5340A	BODY PANELS (SIDE) (COUPE)	2 - C13	5840A	FRONT DOOR TRIMS & RELATED PARTS			
2-H5	5340AA	BODY PANELS (SIDE) (CONVERTIBLE)	2 - K13	5840AB	(COUPE) FRONT DOOR TRIMS & RELATED PARTS			
2 - K 5	5360A	BODY PANELS (ROOF)			(CONVERTIBLE)			
2-15	5370	(COUPE) BODY PANELS (FLOOR)	2 - N13 2 - C14	6100	HEATER HEATER UNIT COMPONENTS			
		(COUPE)	2 - D14	6115	HEATER CONTROLS COMPONENTS			
2 - M 5	5370A	BODY PANELS (FLOOR) (CONVERTIBLE)	2 - E14	6120	HEATER BLOWER COMPONENTS			
2-C6	5390	FLOOR ATTACHMENTS (COUPE)	2 - F14	6130	AIR CONDITIONER (W/O AIR CONDITIONER)			
2-86	5390A	FLOOR ATTACHMENTS (CONVERTIBLE)	2 - G14	6132A	CONDENSER PACKAGE			
2 - G 6	5500	DASHBOARD EQUIPMENTS (COUPE) (W/O ANTI-LOCK BRAKE SYSTEM)	2 - 114	6142A	COMPRESSOR MOUNTING KIT, COMPRESSOR/CLUTCH ASSEMBLY & REPAIR PARTS			
2-16	5500A	DASHBOARD EQUIPMENTS	2 - J14	6152A	EVAPORATOR PACKAGE			
		(COUPE) (ANTI-LOCK BRAKE SYSTEM)	2 - K14	6200	LIFT GATE			
	l]		<u> </u>		, , , , , , , , , , , , , , , , , , ,

5110A-1 REAR COMBINATION LAMPS

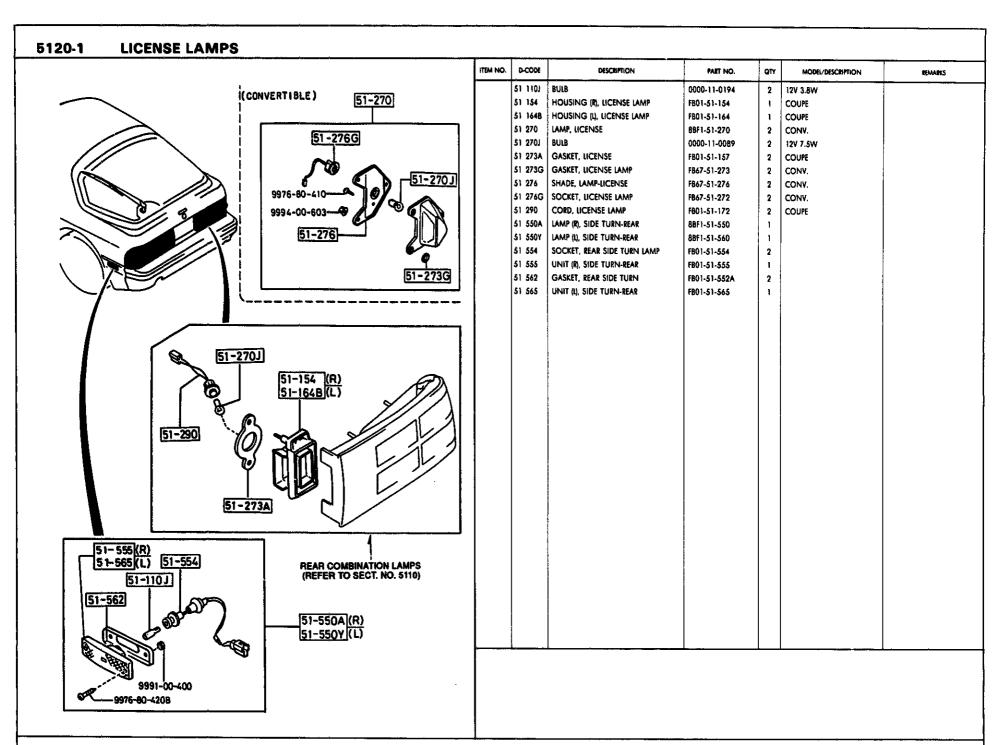


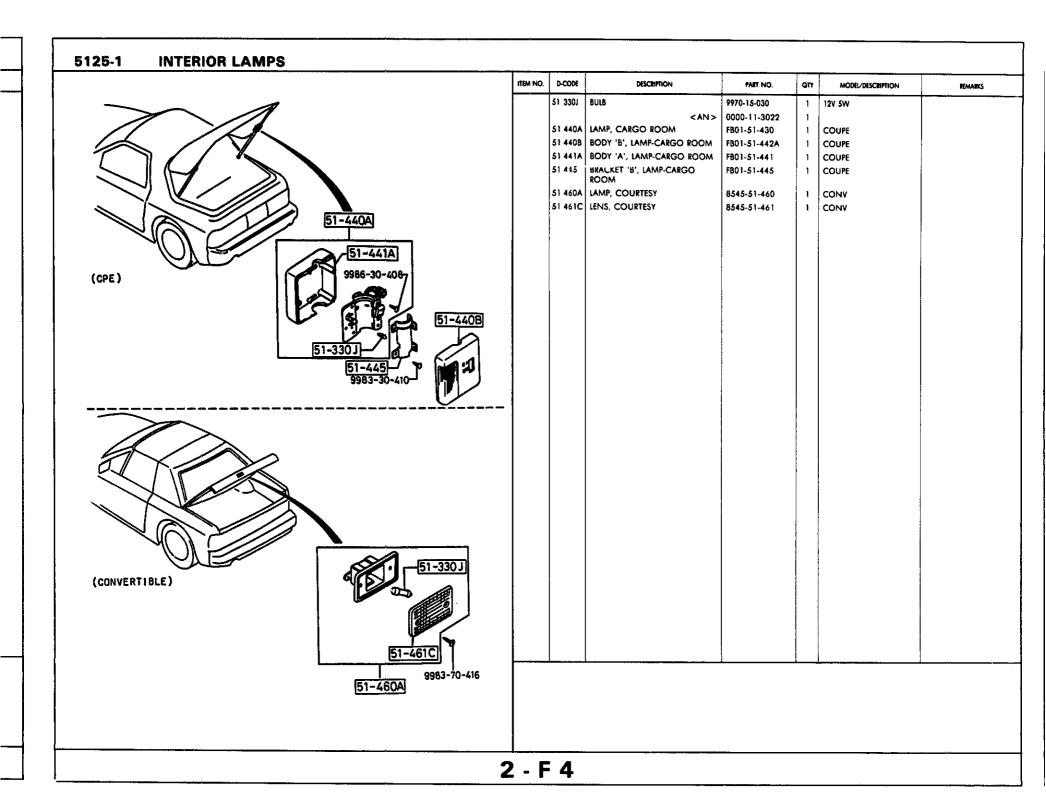
M NO.	D-CODE	DESCRIPTION	PART NO.	QTY	MODEL/DESCRIPTION	REMARKS
	51 060G	BULB	9970-14-278	4	12V 27W/8W	
	51 070K	BULB	0000-11-1156	5	12V 27W	
	51 146	GROMMET, SCREW-REAR COMBINATION	FB01-51-141	2	COUPE	
			F867-51-141	2	CONV.	
	51 150	LAMP SET (R), REAR COMBINATION	8BF1-51-150	1	COUPE	
			8BF7-51-150	1	CONV.	
	51 1502	LAMP SET (L), REAR COMBINATION	8BF1-51-160	1	COUPE	
				1	CONV.	}
	51 167	LENS (R), REAR COMBINATION	FB01-51-151	1	COUPE	
			FB67-51-151	1	CONVERTIBLE	
	51 161A	LENS & BODY (R), REAR COMBINATION	fB01-51-170	1	COUPE	
			FB67-51-170	1	CONV.	
	51 161Y	LENS & BODY (L), REAR COMBINATION	FB01-51-180	1	COUPE	
			FB67-51-180	1	CONV.	-
	51 1612	LENS (I.), REAR COMBINATION	FB01-51-161	1	COUPE	
			FB67-51-161	1	CONV.	
	51 164A	GASKET, REAR COMBINATION	FB01-51-156	2		:
	51 168	PROTECTOR	FB01-51-171	2	COUPE	
			FB34-51-171	2	CONVERTIBLE	
	51 169D	CORD, REAR COMBINATION	FB01-51-158	2		
	51 171	PROTECTOR (R), REAR COMBINATION	FB01-51-159	1	COUPE	
			FB34-51-159	1	CONV.	
	51 171Z	PROTECTOR (U, REAR COMBINATION	FB01-51-169	1	COUPE	
			FB34-51-169	1	CONV.	
	51 175A	REINFORCEMENT (R), RR. COMB. LAMP-UP.	FB01-51-175	1	COUPE	
	51 175B	REINFORCEMENT (L), RR. COMB. LAMP-UP.	FB01-51-185	1	COUPE	
	51 176A	REINFORCEMENT (R), RR. COMB. LAMP-LWR.	FB01-51-176	ī	COUPE	
	51 176B	REINFORCEMENT (L), PR. COMB. LAMP-LWR.	FB01-51-186	1	COUPE	
	51 580	LAMP, STOP-HIGH MOUNTED	F801-51-580B	1		
	51 582	GASKET, STOP LAMP-HIGH MOUNTED	FB01-51-582A	1		
	51 583	LENS, STOP LAMP-HIGH MOUNTED	FB01-51-583A	ו		

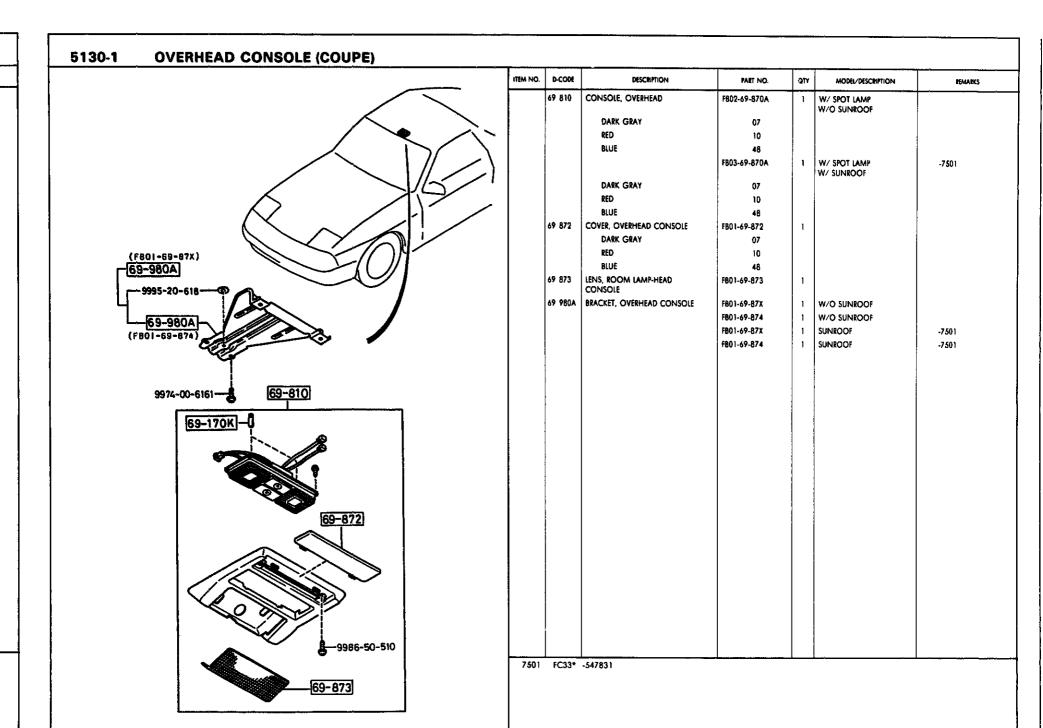
5110A-2 REAR COMBINATION LAMPS

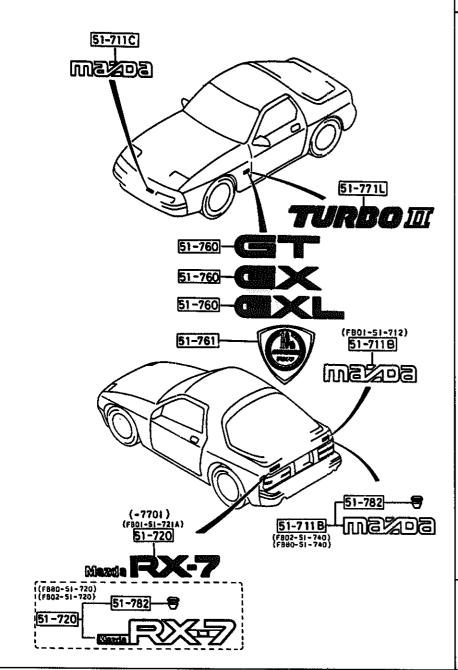


ITEM NO.	D-CODE	DESCRIPTION	PART NO.	QTY	MODEL/DESCRIPTION	REMARKS
	51 584	SOCKET, STOP LAMP-HIGH MOUNTED	FB01-51-584A	1		
	51 587A	CLIP, STOP LAMP-HIGH MOUNTED	FB01-51-587	1		
	51 589	PROTECTOR, STOP LAMP-HIGH MOUNTED	FB01-51-586	1		
				1		
					:	





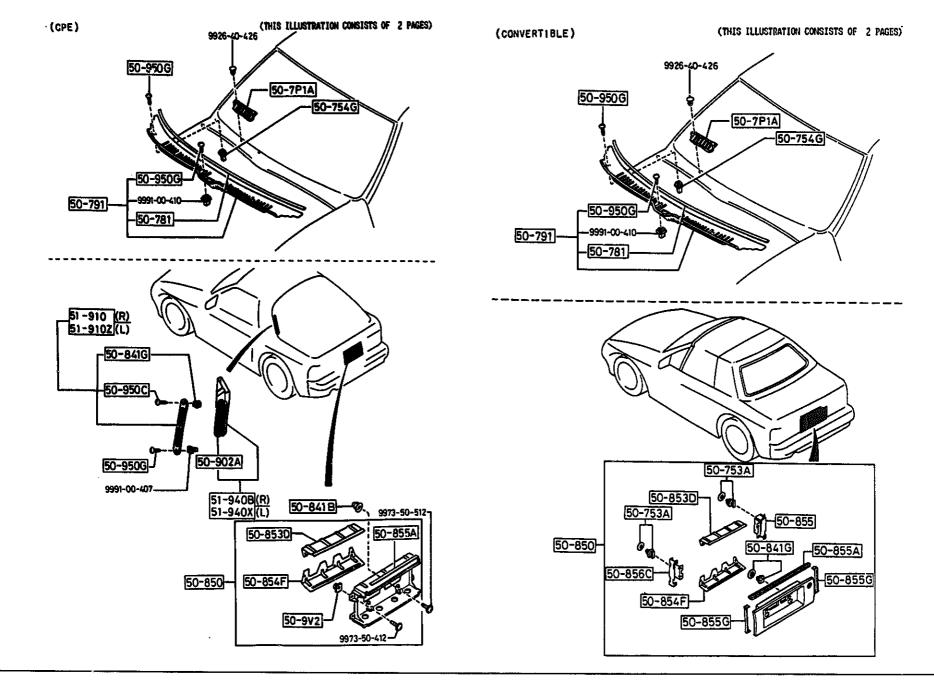




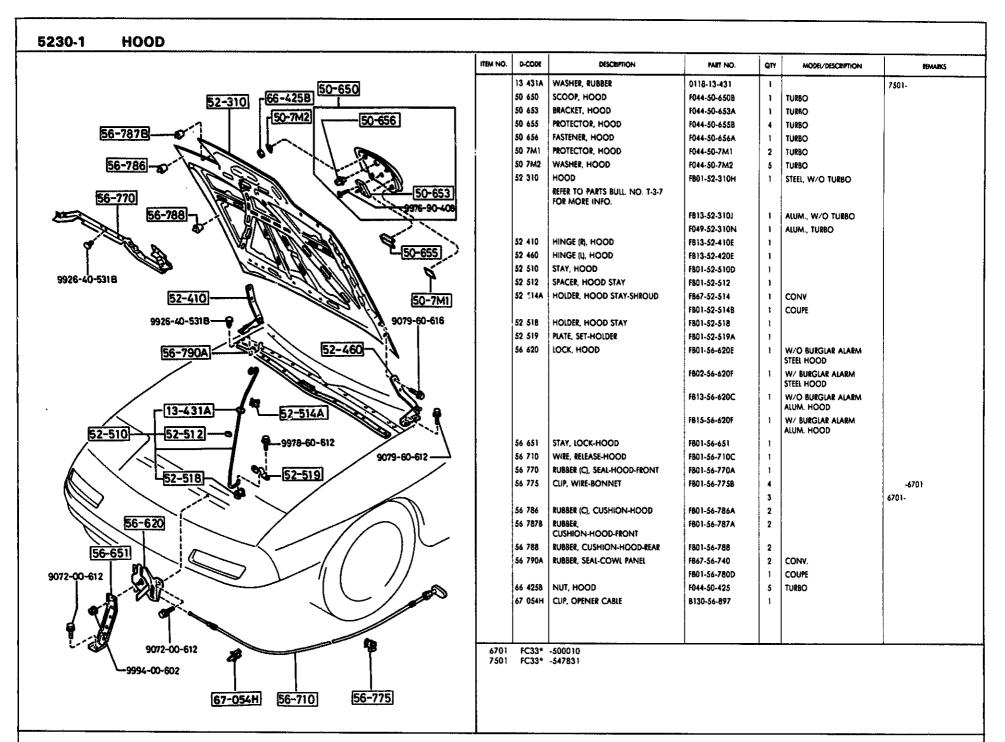
ITEM NO.	D-CODE	DESCRIPTION	PART NO.	Q1Y	MODEL/DESCRIPTION	REMARKS
	51 711B	ORNAMENT, MANUFACTURER NAME-REAR	FB01-51-712	1	'MAZDA'	-6206
!		BLACK	01	1		
		SILVER	08			
			FB02-51-740	1	'MAZDA'	6206-
	51 711C	ORNAMENT, MANUFACTURER NAME-FRONT	FB01-51-711	1	'MAZDA'	:
		BLACK	01			
		SILVER	08			
	51 720	ORNAMENT, CAR NAME-REAR	F801-51-721A	1	'MAZDA RX-7'	-7701
		DARK GRAY/BLACK	05			
		SILVER	06	-		
			FB02-51-7200	1		7701-
	51 760	CRNAMENT, GRADE-REAR	FB02-51-761	1	'GX'	7701-
				2	'GX'	-7701
		BLACK	01	i		
		SILVER	08	1		
			FB01-51-761	1	'GXL'	7701-
				2	'GXL'	-7701
		BIACK	01	-		
		SILVER	08			
			F044-51-761	2	'GT'	-6206
-		BLACK	01	-	· ·	5255
		SILVER	08			
	51 771L	ORNAMENT, TURBO-SIDE	FB51-51-761	2	'TURBO II'	-7701
			100101101	-	,5,5,5	7701-
		SILVER	08	'		''•'
İ		RED	10			
	51 782	CLIP, TUBULAR	H001-51-782	١,		
		CERT, TODOD IN	11001-01-702	'		
į						
:						
	ĺ					
	1		1			

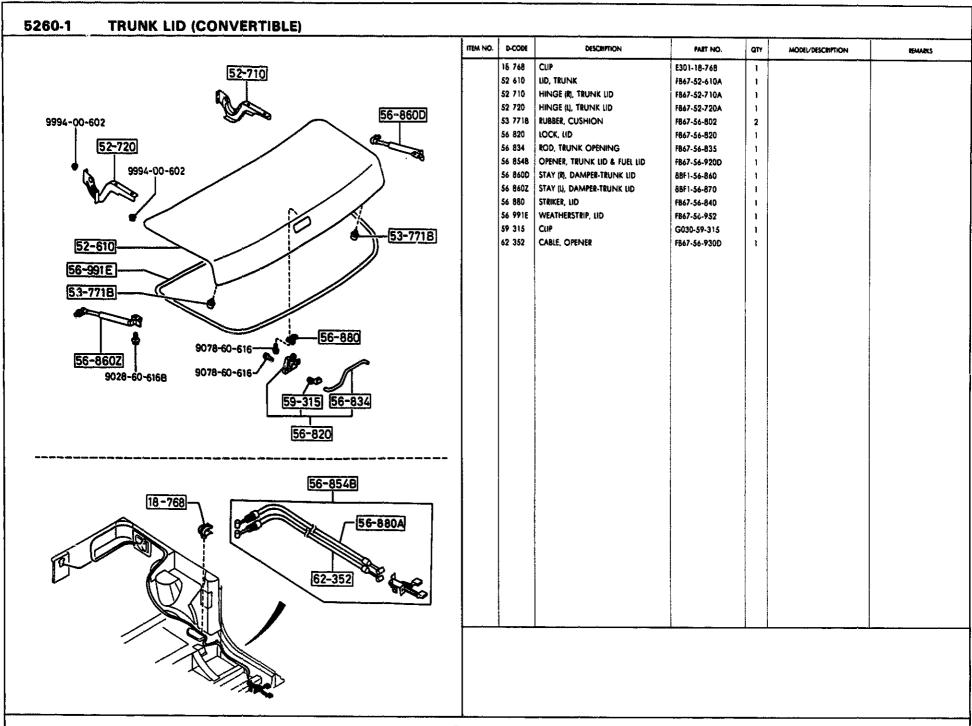
6206 FC33* -130380 7701 FC33* -550169

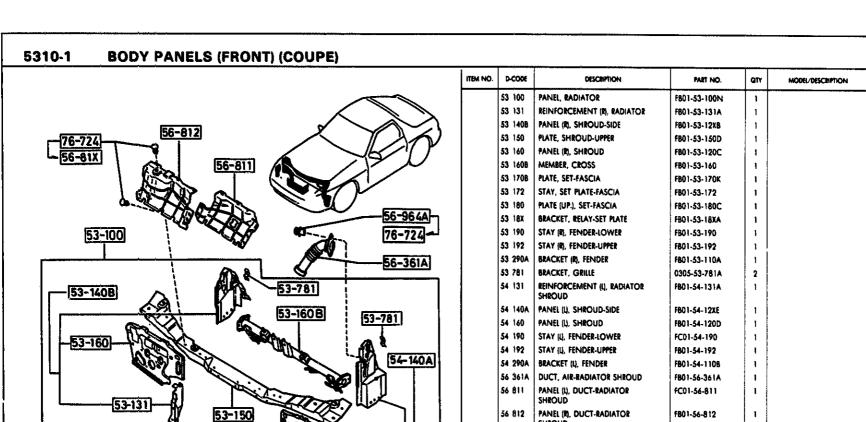
5180-1 COWL & EXTRACTOR GILLES



	ITEM NO.	D-CODE	DESCRIPTION	PART NO.	Q1Y	MODEL/DESCRIPTION	REMARK
		50 753A	FASTENER	G043-50-753	4	CONV.	
		50 754G		FB01-50-818	4		
		50 781	PROTECTOR, COWL GRILLE	FB01-50-792	1		
		50 791	GRILLE, COWL	FB01-50-790B	1		ļ
	Į.	50 7P1A	GRILLE (R), COWL-LOWER	FB01-50-7P1A	1		
		50 8418	GROMMET, SCREW	FB01-50-841	5	COUPE	-6A09
					3	COUPE	6A09-
		50 841G	GROMMET, SCREW	F044-51-912	2	COUPE	
					3	CONV.	
		50 850	FINISHER, REAR	FB67-50-850A	1	CONV.	
				FB01-50-850C	1	COUPE	
		50 853D	REINFORCEMENT (UPPER), FINISHER-REAR	FB01-50-853	1	COUPE	
				FB67-50-853	1	CONV.	
		50 854F	REINFORCEMENT (LOWER), FINISHER-REAR	FB01-50-854	١	COUPE	
				FB67-SD-854	ו	CONV	
		50 855	BRACKET NO. 1, FINISHER-REAR	F867-50-855	1	CONV	
		50 855A	PROTECTOR, REAR FINISHER	FB01-50-852A	1	COUPE	
				FB67-50-852	ו	CONV	
			PROTECTOR, REAR FINISHER	FB67-50-857	2	CONV	
	ļ		· ·	FB67-50-856	1	CONV	
		50 902A	PLATE	FB01-51-922	2	COUPE	
		50 950C		F044-51-890A	2	COUPE	
SEE ILLUSTRATION/S AT FRAME 2 - 1 4		50 950G	SCREW, COWL GRILLE	FB01-50-795A	6	CONV	
SEE ILLUSTRATION/S AT FRAME 2 - 1 4					8	COUPE	
		50 9V2	GROMMET, SCREW	B250-50-9V2	2	COUPE	
		51 910	GRILLE (R), EXTRACTOR	F044-51-910A	j 1	COUPE	
		51 910Z	GRILLE (L), EXTRACTOR	F044-51-930A	1	COUPE	
		51 940B	CHAMBER (R), EXTRACTOR	FB01-51-920A	1	COUPE	
		51 940X	CHAMBER (U), EXTRACTOR	FB01-51-940A	1	COUPE	
		1					
	6A09	FC33* -	519048			<u></u>	







	53-172		<u> </u>	
			54-29	
	53-18X	الفغالجا	and a	
9979-60-612		9979-60-61		
53-192	No.			

54-192

54-131

54-190

53-290A

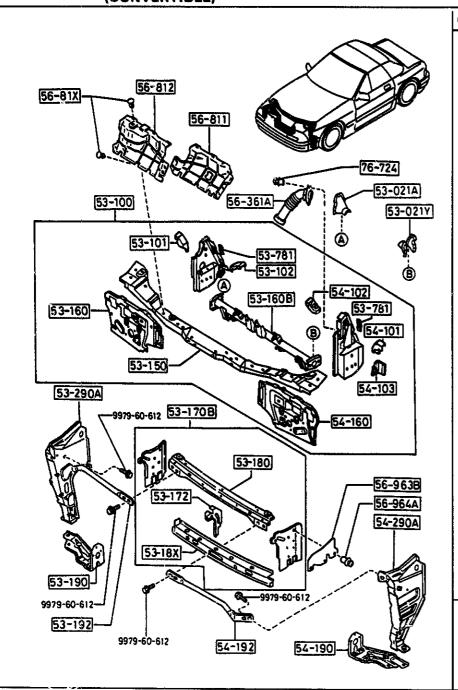
-9979-60-612 53-170B

9979-60-612

TEM NO.	D-CODE	DESCRIPTION	PART NO.	QTY	MODEL/DESCRIPTION	REMARKS
	53 100	PANEL, RADIATOR	F801-53-100N	1		
	53 131	REINFORCEMENT (R), RADIATOR	FB01-53-131A	1		
	53 140B	PANEL (R), SHROUD-SIDE	FB01-53-12XB	1		6201-
	53 150	PLATE, SHROUD-UPPER	FB01-53-150D	1		
	53 160	PANEL (R), SHROUD	FB01-53-120C	1		
	53 160B	MEMBER, CROSS	FB01-53-160	1		
	53 170B	PLATE, SET-FASCIA	FB01-53-170K	1		
	53 172	STAY, SET PLATE-FASCIA	FB01-53-172	1		
	53 180	PLATE (UP.), SET-FASCIA	FB01-53-180C	1		
	53 18X	BRACKET, RELAY-SET PLATE	FB01-53-18XA	1		
	53 190	STAY (R), FENDER-LOWER	FB01-53-190	1 1		
	53 192	STAY (R), FENDER-UPPER	FB01-53-192	1		
	53 290A	BRACKET (R), FENDER	F801-53-110A	1		
	53 781	BRACKET, GRILLE	0305-53-781A	2		
	54 131	REINFORCEMENT (L), RADIATOR SHROUD	FB01-54-131A	1		
	54 140A	PANEL (U, SHROUD-SIDE	FB01-54-12XE	1 1		-
	54 160	PANEL (L), SHROUD	FB01-54-120D	1		
	54 190	STAY (U), FENDER-LOWER	FC01-54-190	1		
	54 192	STAY (L), FENDER-UPPER	FB01-54-192	1		
	54 290A	BRACKET (L), FENDER	FB01-54-110B	1		
	56 361A	DUCT, AIR-RADIATOR SHROUD	FB01-56-361A	1		
	56 811	PANEL (L), DUCT-RADIATOR SHROUD	FC01-56-811	1		
	56 812	PANEL (R), DUCT-RADIATOR SHROUD	FB01-56-B12	1		
	56 B1X	FASTENER, DUCT PANEL	FB01-56-81X	10		-6301
	56 963B	PLATE, SEAL-RADIATOR SHROUD	FB01-56-963	1		
	56 964A	RIVET, SEAL PLATE-SHROUD	fB01-56-964	3		
				2		-7501
	76 724	RIVET	8092-51-833	10		-6301
				2		-7501

6201 FC33* -129445 6301 FC33* -134718 7501 FC33* -547831

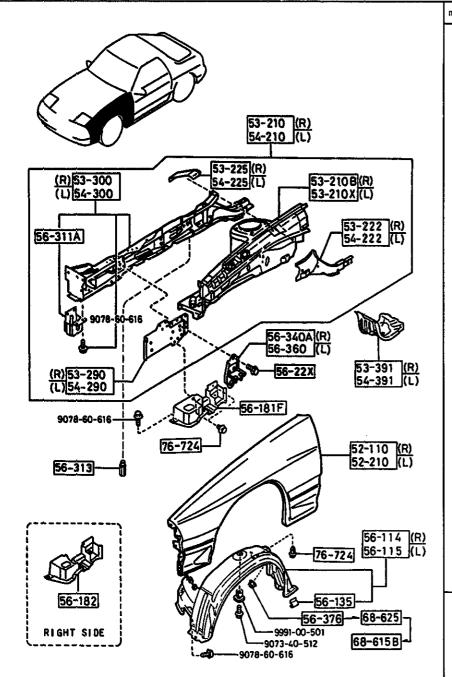
5310A-1 BODY PANELS (FRONT) (CONVERTIBLE)



	1		1	1 1		
ITEM NO.	D-CODE	DESCRIPTION	PART NO.	QTY	MCDEL/DESCRIPTION	BEMARKS
	50 021A	GUSSET (R), CROSS MEMBER NO.	F867-53-021	1		
	53 021Y	GUSSET (U, CROSS MEMBER NO.	FB67+54-021	1		
	53 100	PANEL, RADIATOR SHROUD	FB67-53-100C	1		
	53 101	REINFORCEMENT 'A' (R), RADIATOR SHROUD	FB67-53-101	1		
	53 102	REINFORCEMENT 'B' (R), RADIATOR SHROUD	FB67-53-102	1		
	53 150	PLATE, SHROUD-UPPER	FB67-53-150	1		
	53 160	FANEL (II), SHROUD	FB67-53-12XC	1		Ì
	53 160B	MEMBER, CROSS	FB67-53-160	1		İ
	53 170B	FLATE, SET-FASCIA	FB67-53-170B	1		
	53 172	STAY, SET PLATE-FASCIA	FB01-53-172	1		
	53 180	PLATE (UP.), SET-FASCIA	FC66-53-180	1		
	53 18X	BRACKET, RELAY-SET PLATE	FB01-53-18XA	ı		
	53 190	STAY (R), FENDER-LOWER	FC01-53-190	1		
	53 192	STAY (R), FENDER-UPPER	F631-53-192	1		
	53 290A	BRACKET (R), FENDER	FB01-53-110A			
	53 781	BRACKET, GRILLE	0305-53-781A	2		
	54 101	REINFORCEMENT 'A' (L), RADIATOR SHROUD	FB67-54-101	1		
	54 102	#EINFORCEMENT 'B' (U). #ADIATOR	FB67-54-102	1		
	54 103	REINFORCEMENT 'C' (L), RADIATOR	FB67-54-103	'		
	54 160	FANEL (U. SHROUD	FB67-54-12XC	1		
	54 190	STAY (L), FEN: DER-LOWER	FB01-54-190	11		
	54 192	STAY (U, FENDER-UPPER	FB01-54-192	1		
	54 290A	BRACKET (L), FENDER	FB01-54-110B	1		
	56 361A	DUCT, AIR-RADIATOR SHROUD	FB01-56-361A	1 1		
	56 811	PANEL (U), DUCT-RADIATOR SHROUD	FC01-56-811	1		
	56 812	FANEL (R), DUCT-RADIATOR SHROUD	FB01-56-812	1		
	56 B1X	FASTENER, DUCT PANEL	FB01-56-81X	10		
	56 963B	PLATE, SEAL RADIATOR SHROUD	FB01-56-963	l l		
	56 964A	RIVET, SEAL PLATE-SHROUD	FB01-56-964	3		
	76 724	RIVET	B092-51-833	2		
			1			

SECTION INDEX - BODY

RONGH STANNS	98CT. NQ.	SCHOOL WAS	STATING	98 CT, NO.	SECTION INVAL	STARTING	SECT. NO.	SECTION NAME
2 - C 3	0900A	KEY SETS	2-16	5500B	DASHBOARD EQUIPMENTS [CONVERTIBLE]	2 - 114	6230	LIFT GATE MECHANISMS
2 · E 3	5000	FRONT BUMPER	2 · K 6	5520	METER HOOD	2 - N14	6300A	(COUPE) WINDOW GIASSES
2 - F 3	5005	RADIATOR GRILLE	2-16	5530	SPEEDOMETER CABLE	2 - C15	6330	SUNROOF
2 - G 3	5010A	REAR BUMPER	2 - M 6	5540	METER COMPONENTS			(COUPE)
2 - H 3	5030A	WINDOW MOULDINGS			(COUPE) (W/O ANTI-LOCK BRAKE SYSTEM)	2 - E15	6330A	SOFT TOP (CONVERTIBLE)
2-13	5040A	BODY MOULDINGS	2 - C 7	5540A	METER COMPONENTS (COUPE) (ANTI-LOCK BRAKE SYSTEM)	2 - G15	6600B	SWITCHES & RELAYS (ENGINE)
2 - 13 2 - K3	5060A	SIDE PROTECTORS HEAD LAMPS	2 - E 7	5540B	METER COMPONENTS	 		(W/O TURBO)
2-13	5103	HEAD LAMP RETRACTORS	2-F7	5560	(CONVERTIBLE) DASHBOARD & RELATED PARTS	2 - J15	6600BA	SWITCHES & RELAYS (ENGINE) (TURBO)
2 - M 3	5105	FRONT COMBINATION LAMPS	2-17	5570	CONSOLE	2 - M15	6610	DASHBOARD SWITCHES (MANUAL OPERATING)
2 - C 4	5110A	REAR COMBINATION LAMPS	2 - K 7	5580	VENTILATOR	2 - N15	6611	COMBINATION SWITCH
2 - E 4	5120	LICENSE LAMPS	2-08	5700A	FRONT SEATS	2 - C16	6612	CLUSTER SWITCH
2 - F 4	5125	INTERIOR LAMPS	-	0, 00,	(COUPE)	2 - D16	6615	POWER WINDOW SWITCHES
2 - G 4	5130	OVERHEAD CONSOLE (COUPE)	2 - C 9	5700AA	FRONT SEATS (COUPE) (LEATHER)	2 - £16	6620	DOOR SWITCH
2 - H 4	5170	ORNAMENTS	2 - C10	5700AB	FRONT SEATS	2 - F16	6630	RELAYS & CPU (BODY)
2 - 1 4	5180	COWL & EXTRACTOR GILLES			(CONVERTIBLE) (CLOTH)	2 - G16	6635	HORNS
2 - K 4	5230	HOOD	2 - F10	5700AC	FRONT SEATS (CONVERTIBLE) (LEATHER)	2 - H16	6640	AUTO CRUISE CONTROL SYSTEM
2-14	5260	TRUNK LID (CONVERTIBLE)	2 - J10	5750A	REAR SEATS	2 - 116	6680	AUDIO SYSTEMS (RADIO & TAPE DECK)
2 - M 4	5310	BODY PANELS (FRONT) (COUPE)			(CLOTH)	İ	İ	
2 - Ni 4	5310A	BODY PANELS (FRONT)	2 - C11	5750AA	REAR SEATS (LEATHER)		İ	
		(CONVERTIBLE)	2 - H11	5790A	SEAT BELTS			
2 - C 5	5320	BODY PANELS (FENDER & WHEEL APRON)	2 - J11	5800A	FRONT DOORS (COUPE)			
2 - D S	5320B	BODY PANELS (FENDER & WHEEL APRON) [CONVERTIBLE]	2 - K11	5800AA	FRONT DOORS {CONVERTIBLE}			
2 · E 5	5330	BODY PANELS (DASH & COWL PANEL)	2 - C12	5830A	FRONT DOOR MECHANISMS {COUPE}			
2 - F 5	5340A	BODY PANELS (SIDE) (COUPE)	2 - H12	5830AA	FRONT DOOR MECHANISMS [CONVERTIBLE]			
2 - H 5	5340AA	BODY PANELS (SIDE) (CONVERTIBLE)	2 - C13	5840A	FRONT DOOR TRIMS & RELATED PARTS (COUPE)			
2 - K 5	5360A	BODY PANELS (ROOF) (COUPE)	2 - K13	5840AB	FRONT DOOR TRIMS & RELATED PARTS (CONVERTIBLE)			
2 - 1 5	5370	BODY PANELS (FLOOR) (COUPE)	2 - N13	6100	HEATER			
2 - M 5	5370A	BODY PANELS (FLOOR)	2 - C14	6110	HEATER UNIT COMPONENTS			
		(CONVERTIBLE)	2 - D14	6115	HEATER CONTROLS COMPONENTS			
	1		2 - E14	6120	HEATER BLOWER COMPONENTS			
	5390	FLOOR ATTACHMENTS (COUPE)	2 - F14	6130	AIR CONDITIONER (W/O AIR CONDITIONER)			
8 - 8 6	5390A	FLOOR ATTACHMENTS {CONVERTIBLE}	2 - G14		CONDENSER PACKAGE			
2 - G 6	5500	DASHBOARD EQUIPMENTS (COUPE) (W/O ANTI-LOCK BRAKE SYSTEM)	2 - 114	6142A	COMPRESSOR MOUNTING KIT, COMPRESSOR/CLUTCH ASSEMBLY & REPAIR PARTS			
2 - 1 6	5500A	DASHBOARD EQUIPMENTS	2 - J14	6152A	EVAPORATOR PACKAGE			
		(COUPE) (ANTI-LOCK BRAKE SYSTEM)	2 - K14	6200	LIFT GATE			



ITEM NO.	D-CODE	DESCRIPTION	PART NO.	QTY	MODEL/DESCRIPTION	REMARKS
	52 110	PANEL (R), FENDER-FRONT	FB01-52-111C	1		
	52 210	PANEL (L), FENDER-FRONT	FB01-52-2118	1		
	53 210	PANEL (R), WHEEL APRON	FB01-53-200D	1	W/O ABS	
			FB34-53-200D	1	W/ ABS	
	53 2108	PANEL (R), WHEEL APRON	FB01-53-210K	1	W/O ABS	
			FB34-53-210D	1	W/ ABS	
	53 210X	PANEL (U), WHEEL APRON	FB01-54-210D	1 .	W/O ABS	
			F044-54-210E	1	W/ ABS	
	53 222	PLATE (RR., R), CLOSING	FB01-53-250A	1		
	53 225	REINFORCEMENT (R), ABS-APRON	F834-53-225	1		
	53 290	PLATE (FRT., R), CLOSING	FC66-53-240C	1		
	53 300	FRAME (R), SIDE-FRONT	FC01-53-310	1	ļ	
	53 391	BOX (R), TORQUE	FB01-53-391A	1		
	54 210	PANEL (L), WHEEL APRON	FB01-54-2003	1	W/O ABS	
			F044-54-200	1	W/ ABS	
	54 222	PLATE (RR., U), CLOSING	FB01-54-250A	. 1		
	54 225	REINFORCEMENT (U), ABS-APRON	F044-54-225	1		
	54 290	PLATE (FRT., U), CLOSING	FB01-54-240A	1		
	54 300	FRAME (L), SIDE-FRONT	FB01-54-310J	1		
	54 391	BOX (U), TORQUE	FB01-54-391A	1		
	56 114	GUARD (R), MUD	FC01-56-130	1		
	56 115	GUARD (L), MUD	FC01-56-140	1		
	56 135	RUBBER, STOP	8173-56-135	10		
	56 181F	PLATE (L), SEAL-CLOSING	FB01-56-181A	1		
	56 182	PLATE (R), SEAL-CLOSING	FB01-56-182A	1		
	56 22X	BOLT, TIE DOWN HOOK-FRONT	FB01-56-22X	6		
	56 311A	ADAPTER, TOOLING-FRAME	FB01-56-311	2	W/ AERO PARTS KIT	
	56 313	BOLT, SIDE FRAME-FRONT	FB01-56-313	2		
	56 340A	HOOK (R), TIE DOWN-FRONT	FB01-56-221A	1	W/O AERO PARTS KIT	
			FB34-56-220A	וין	W/ AERO PARTS KIT	
	56 360	HOOK (L), TIE DOWN-FRONT	F801-56-231A	1	W/O AERO PARTS KIT	
			FB34-56-230A	1	W/ AERO PARTS KIT	
	56 376	NUT, SELF LOCK	B001-56-376	2		
	68 615B	NUT, FLNGE-CAP	B100-68-615	2		
	68 625	NUT, CAP	B001-68-625	2		
	76 724	RIVET	8092-51-833	6		

BODY PANELS (FENDER & WHEEL APRON) (CONVERTIBLE) 5320B-1 ITEM NO. D-CODE DESCRIPTION PART NO. QTY MODEL/DESCRIPTION REMARKS 52 110 PANEL (R), FENDER-FRONT FB01-52-111C 1 52 210 PANEL (U. FENDER-FRONT FB01-52-211B 1 53 210 PANEL (R), WHEEL APRON FB67-53-200C 1 53 210B PANEL (R), WHEEL APRON FB67-53-210C 1 53 210X PANEL (L), WHEEL APRON FB67-54-210G 1 53 222 PLATE (RR., R), CLOSING FB01-53-250A 1 53-210 (R) 54-210 (L) 53 290 PLATE (FRT., R), CLOSING FC66-53-240 1 53 300 FRAME (R), SIDE-FRONT F367-53-310B 1 53 391 BOX (R), TORQUE FB67-53-391A 1 REINFORCEMENT (R), WHEEL 53 59X FB67-53-59XB 1 APRON 53-210B(R) (R)53-300 REINFORCEMENT (IJ, WHEEL 53 59XZ FB67-S4-59XB 1 53-210X (L) (L)|54-300 APRON 54 210 PANEL (U, WHEEL APRON FC33-54-200 1 53-222 (R) 54-222 (L) 54 222 PLATE (RR., 1), CLOSING FB01-54-250A 1 54 290 PLATE (FRT., L), CLOSING FB01-54-240A 1 54 300 FRAME (L), SIDE-FRONT FB67-54-310B 54 391 BOX (U, TORQUE FB67-54-391A 1 56 114 GUARD (R), MUD F867-56-130 1 56 115 GUARD (I), MUD FB67-56-140 1 RUBBER, STOP 56 135 8173-56-135 10 56 181F PLATE (U), SEAL-CLOSING FB01-56-181A 1 56 182 PLATE IR), SEAL-CLOSING FB01-56-182A 56-340A(R) 56-360 (L) 56 22X **BOLT, TIE DOWN HOOK-FRONT** FB01-56-22X 6 56 340A HOOK IRI. TIE DOWN-FRONT FB01-56-221A 53-391 (R) 53-290 56 360 HOOK (U, TIE DOWN-FRONT FB01-56-231A 54-391 (L) 76 724 RIVET (L) 54-290 8092-51-833 9078-60-616 53-59X 53-59XZ (L) 53-38Y 56-313 54-38Y (L) 52-110 52-210 (L) 56-114 (R) 56-115 (L) 76-724 56-182

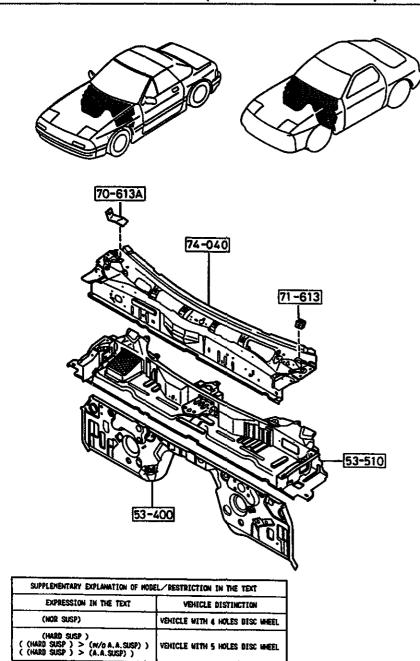
9991-00-501

9073-40-512

9078-60-616

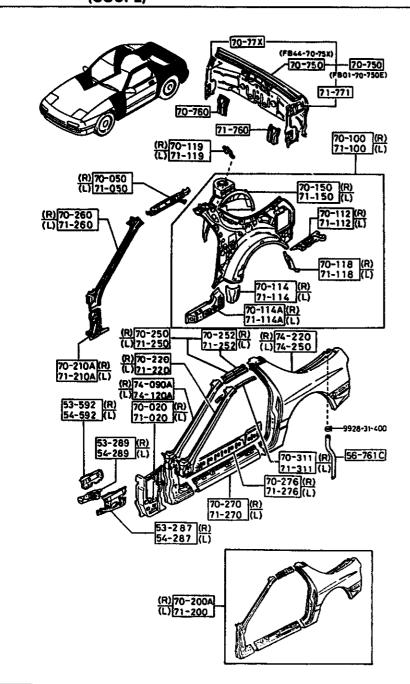
(RIGHT SIDE)

5330-1 **BODY PANELS (DASH & COWL PANEL)**

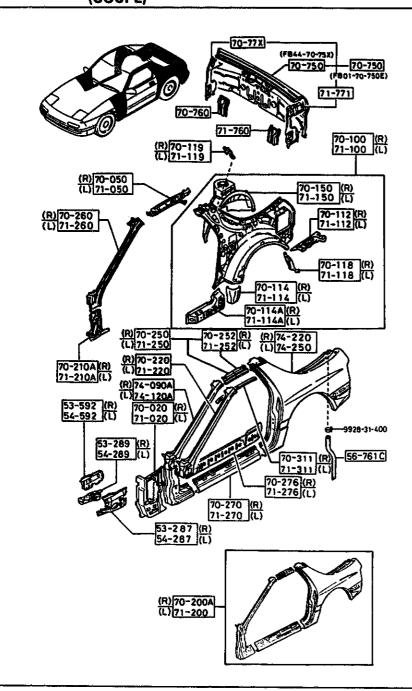


VEHICLE WITH 5 HOLES DISC WHEEL

ITEM NO.	D-CODE	DESCRIPTION	PART NO.	QTY	MODEL/DESCRIPTION	REMARKS
	53 400	PANEL, DASH-LOWER	FB55-54-400D	1	W/ ABS	
			F801-54-400H	1	W/O TURBO, NORM. DIFF.	
			FB05-54-400H	1	L/\$ DIFF.	
			FB67-54-400E	1	CONV.	
	53 510	PANEL, DASH-UPPER	F801-53-510C	1	COUPE	
			FB67-53-510C	1	CONV.	
	70 613A	BRACKET (R), PILLAR GARNISH	FB01-70-613B	1		
	71 613	BRACKET (L), PILLAR GARNISH	FB01-71-613B	1 1		
	74 040	PANEL, COWL	FB01-70-610L	1	COUPE	
			FB67-70-610E	1	CONV.	
			†			
				ļ		
				İ		
				1		
				1		
		j				

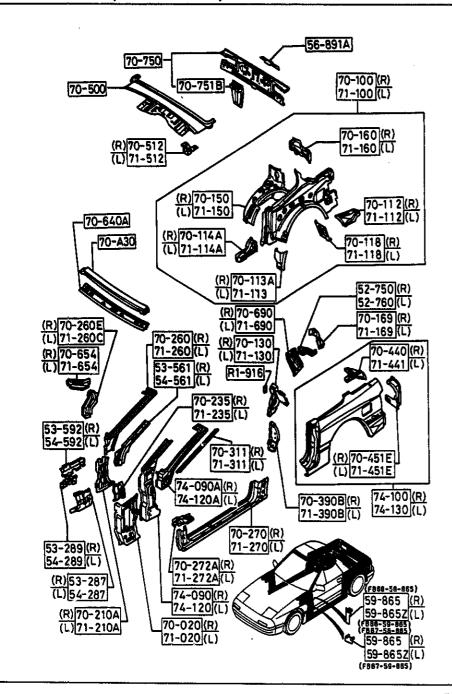


ITEM NO.	D-CODE	DESCRIPTION	PART NO.	QTY	MODEL/DESCRIPTION	REMARKS
	53 287	REINFORCEMENT (R), COWL SIDE PANEL	FB01-53-287A	1		
	53 289	REINFORCEMENT (R), COWL SIDE-INNER	FB01-53-289	1		
	53 592	PLATE (UP., R), COWL SIDE-OUTER	FB01-53-5928	1		
	54 287	REINFORCEMENT (L), COWL SIDE PANEL	FB01-54-287A	1		
	54 289	REINFORCEMENT (L), COWL SIDE-INNER	FB01-54-289	1		
	54 592	PLATE (UP., 1), COWL SIDE-OUTER	F801-54-592B	1		
	56 761C	PIPE, DRAIN-REAR FENDER	FB01-56-761	2		
	70 020	PANEL (R), COWL SIDE	FB01-70-210E	1		
1	70 050	RAIL (R), ROOF-INNER	FB01-70-050C	1	W/O SUNROOF	
			FB03-70-050C	1	W/ SUNROOF	
l	70 100	PANEL (R), QUARTER	FC11-70-100B	1		
	70 112	PANEL (RR., R), QUARTER-LOWER	FB01-70-112A	1		
	70 114	PLATE (R), END	FC01-70-113	1		
	70 114A 	JUNCTION (R), CORNER-QUARTER PAINEL	FB01-70-114A	1		
	70 118	PROTECTOR (R), SPLASH	FB01-70-118A	1		
	70 119	BRACKET (R), TRIM-QUARTER PANEL	FB01-70-119A	1		
	70 150	PANEL (R), WHEEL HOUSE	FC01-70-150B	1		
	70 200A	FRAME (R), SIDE-OUTER	FBY4-70-200F	1		
	70 210A	PILLAR (R), HINGE	F801-70-020	1		
	70 220	PILLAR (R, UP.), FRONT-OUTER	FB01-70-220D	1		
	70 250	RAIL (R), ROOF-OUTER	FBY1-70-251	1		
	70 260	PILLAR (R), FRONT-INNER	FC11-70-240	1		•
	70 270	PANEL (R), SIDE SILL	FBY1-70-271	1		
		<c></c>	FBY1-70-271A	1	REQUIRES PLUG: FB03-51-9A1	
	70 276	REINFORCEMENT (R), SIDE SILL	FB01-70-273	1		
	70 311	RAIL (R), RAIN	FB01-70-321A	1		
	70 750	PANEL, REAR END	FC01-70-75X0	1		
	70 760	TOWER (R), LOCK-REAR END PANEL	FB01-70-760C	1		
	70 77X	PANEL (R), QUARTER-REAR END	FB01-70-77X	1		
1	71 020	PANEL (L), COWL SIDE	FB01-71-210F	1		
	71 050	RAIL (L), ROOF-INNER	FB01-71-050C	1	W/O SUNROOF	
	1		FC03-71-050	1	VV/ SUNROOF	
	71 100	PANEL (L), QUARTER	FC11-71-1008	1		
	71 112	PANEL (RR, L), QUARTER-LOWER	FB01-71-112D	1		
	71 114	PLATE (L), END	FB01-71-113A	1		,



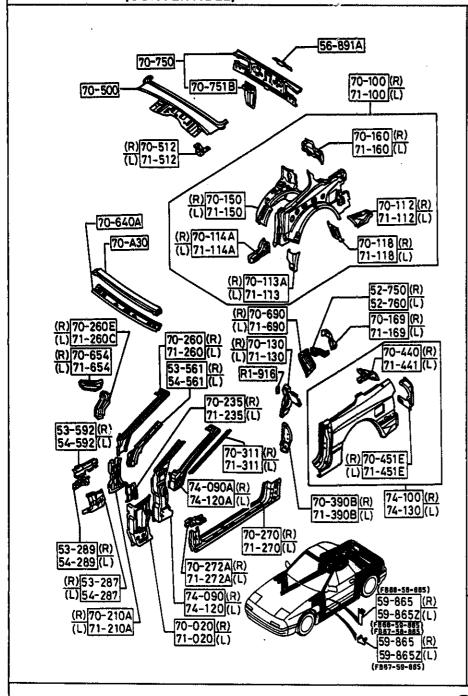
Г	1		Τ	т	T	1
ITEM NO.	D-CODE	DESCRIPTION	FART NO.	QTY	MODEL/DESCRIPTION	REMAIKS
	71 114A	JUNCTION (L), CORNER-QUARTER PANEL	fB01-71-114A	1		
	71 118	PROTECTOR (I.), SPLASH	F801-71-118A	1		
	71 119	BRACKET (U, TRIM-QUARTER PANEL	FB01-71-119A	1		
	71 150	PANEL (U), WHEEL HOUSE	FC01-71-150A	1		
	71 200	FRAME (L), SIDE-OUTER	FBY4-71-200D	1		
i	71 210A	PILLAR (U, HINGE	FB01-71-020	1		
	71 220	PILLAR (L, UP.), FRONT-OUTER	f801-71-2200	1		
	71 250	RAIL (L), ROOF-OUTER	FBY1-71-251	1		
•	71 260	PILLAR (L), FRONT-INNER	FC11-71-240	1		
	71 270	PANEL (L), SIDE SILL	FBY1-71-271	1		
	-	<c></c>	FBY1-71-271A	1	REQUIRES PLUG: F803-51-9A1	
	71 276	REINFORCEMENT (L), SIDE SILL	FB01-71-273	1		
	71311	RAIL (L), RAIN	FB01-71-321A	1		
	71 760	TOWER (L), LOCK-REAR END PANEL	FB01-71-760B	1		
	71 771	PANEL (L), QUARTER-REAR END	FB01-71-771A	1		-
	74 090A		FBY1-70-210C	1		
	74 120A	PILLAR (L), FRONT-OUTER	FBY1-71-210C	1		
	74 220	PANEL (R), FENDER-REAR	FBY4-70-400E	1		
	74 250	PANEL (L), FENDER-REAR	FBY4-71-400C	1		
				ł		-
	1			ļ		
	1					
	1					
	1					
	}					
				ĺ		
	L		L	1]

5340AA-1 BODY PANELS (SIDE) (CONVERTIBLE)

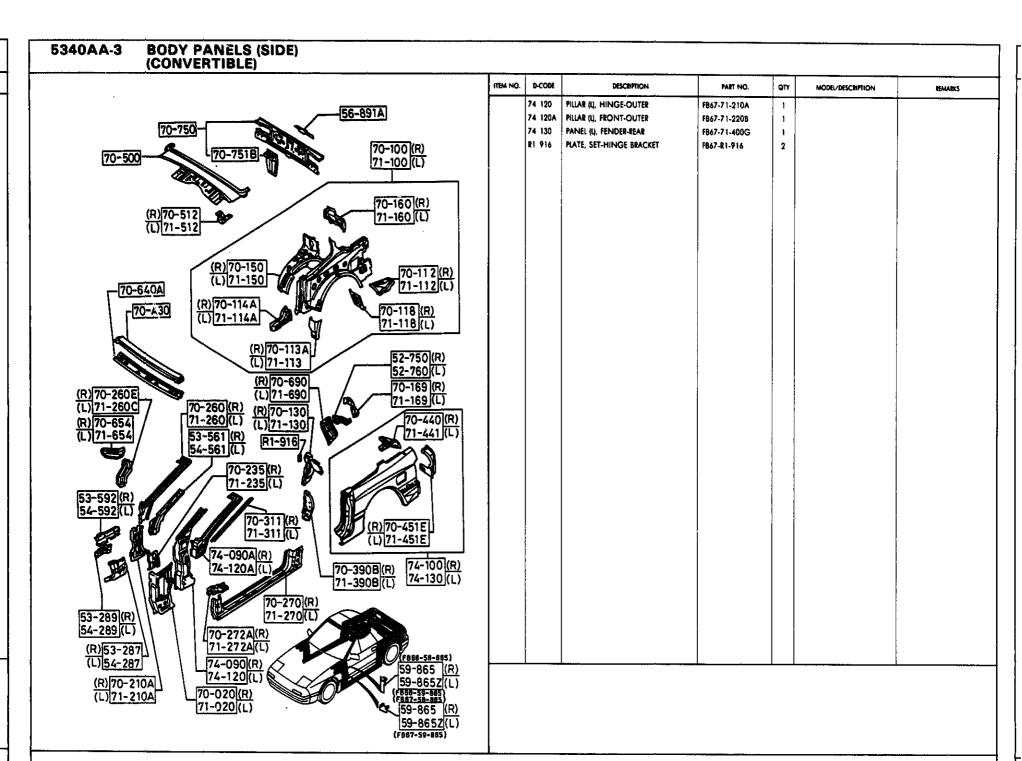


ITEM NO.	D-CODE	DESCRIPTION	PART NO.	QTY	MODEL/DESCRIPTION	REMARKS
	52 750	BRACKET (R), DAMPER STAY-QUARTER	FB67-52-750	1		
	52 760	BRACKET (L), DAMPER STAY-QUARTER	FB67-52-760	.		
	53 287	REINFORCEMENT (R), COWL SIDE PANEL	FB67-53-287	1		
	53 289	REINFORCEMENT (R), COWL SIDE-INNER	FB01-53-289	1		
	53 561	REINFORCEMENT (R), FRONT PILLAR-INNER	FB67-70-246B	'	:	
	53 592	PLATE (UP., R), COWL SIDE-OUTER	FB67-53-592	1		
	54 287	REINFORCEMENT (L), COWL SIDE PANEL	F867-54-287	1		
	54 289	REINFORCEMENT (L), COWL SIDE-INNER	FB01-54-289	1		
	54 561	REINFORCEMENT (L), FRONT PILLAR-INNER	FB67-71-246B	1		1
	54 592	PLATE (UP., 1), COWL SIDE-OUTER	FB67-54-592	1		
	56 891A	REINFORCEMENT LOCK-REAR END PANEL	FB67-56-890	1		
	59 865	VALVE (R), SHUTTER	FB67-58-865	1		
			F868-58-865	1 1	İ	
	59 865Z	VALVE (L), SHUTTER	FB67-59-865	1		
			FB68-59-865	1		
	70 020	PANEL (R), COWL SIDE	FB67-70-230C	1		
	70 100	PANEL (R), QUARTER	FB67-70-100G	1		
	70 112	PANEL (RR., R), QUARTER-LOWER	FB01-70-112A	1		
	70 113A	PLATE (R), SEAL	FB67-70-113	1		
	70 114A	JUNCTION (R), CORNER-QUARTER PANEL	F867-70-114	1		
	70 118	PROTECTOR (R), SPLASH	F801-70-118A	1		
	70 130	BRACKET (R), FORMING BAR	FB67-70-130D	1		
	70 150	PANEL (R), WHEEL HOUSE	FB67-70-150D	1		•
	70 160	PLATE (R), REAR CORNER-INNER	FB67-70-160B	1		
	70 169	REINFORCEMENT (R), QUARTER PANEL-REAR	FB67-70-169A	1		
	70 210A	PILLAR (R), HINGE	FB67-70-020B	1		
	70 235	GUSSET (R), HINGE PILLAR	FB67-53-698	1		
	70 260	PILLAR (R), FRONT-INNER	FB67-70-240A	1		
	70 260E	BRACKET (R), INSTRUMENT	FB67-70-260	1		ŀ
	70 270	PANEL (R), SIDE SILL	FB67-70-270B	1		
	70 272A	PLATE (R), FIXING-SIDE SILL	FB67-70-272	1		
	70 311	RAIL (R), RAIN	FB67-70-222A	1		
	70 390B	REINFORCEMENT (R), STRIKER	FB67-70-420	1		

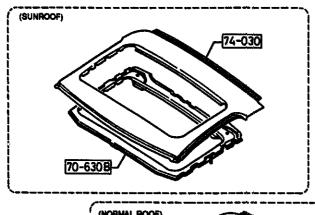
5340AA-2 BODY PANELS (SIDE) (CONVERTIBLE)

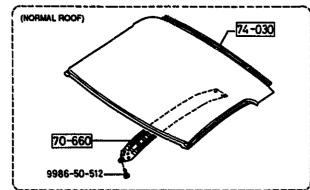


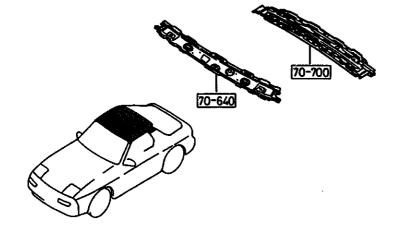
ITEM NO.	D-CODE	DESCRIPTION	PART NO.	QTY	MODEL/DESCRIPTION	REMARKS
	70 440	PLATE (R), CORNER	F867-70-441A	1		
	70 451E	HOUSING (R), LAMP-REAR FENDER	FB67-70-491A	1		
	70 500	TRAY, PACKAGE	FB67-70-500D	1 1		
	70 512	BRACKET (R), TRIM-QUARTER PANEL	FB67-70-512	1		
	70 640A	HEADER, FRONT-INNER	FB67-70-640A	1		
	70 654	GUSSET (L), INSTRUNENT PANEL-DASH	FB67-70-654	1		
	70 690	GUSSET (R), WHEEL HOUSE	F867-70-690A	1		
	70 750	PANEL, REAR END	FB67-70-750C	1		
	70 7518	MEMBER, REAR END	FB67-70-752	1 1		
	70 A30	HEADER, FRONT-OUTER	FB67-70-631B	1		
	71 020	PANEL (L), COWL SIDE	FB67-71-230C	1		
	71 100	PANEL (L), QUARTER	FC33-71-100A	1		
	71 112	PANEL (RR., L), QUARTER-LOWER	FB01-71-112D	1		
	71 113	PLATE (L), SEAL	FB67-71-113	1		
	71 114A	JUNCTION (U, CORNER-QUARTER PANEL	F867-71-114	1		
	71 118	PROTECTOR (U), SPLASH	FB01-71-118A	1 1		
	71 130	BRACKET (L), FORMING BAR	FB67-71-130D	1 1		
	71 150	PANEL (L), WHEEL HOUSE	FB67-71-150B	1 1		
	71 160	PLATE (L), REAR CORNER-INNER	FB67-71-160B	1		
	71 169	REINFORCEMENT (L), QUARTER PANEL-REAR	F867-71-169A	1		
	71 210A	PILLAR (L), HINGE	FB67-71-0208	1		
	71 235	GUSSET (L), HINGE PILLAR	FB67-54-698	1		
	71 260	PILLAR (L), FRONT-INNER	FB67-71-240A	1		
	71 260C	BRACKET (L), INSTRUMENT	FB67-71-260	1		
	71 270	PANEL (L), SIDE SILL	fB67-71-270B	1		
	71 272A	PLATE (L), FIXING-SIDE SILL	FB67-71-272	1		
	71 311	RAIL (L), RAIN	FB67-71-222A	1		
	71 390B	REINFORCEMENT (L), STRIKER	FB67-71-420	1		
	71 441	PLATE (L), CORNER	FB67-71-441A	1		
	71 451E	HOUSING (L), LAMP-REAR FENDER	FB67-71-491A	1		
	71 512	BRACKET (L), TRIM-QUARTER PANEL	FB67-71-512	1		
	71 654	GUSSET (L), INSTRUMENT PANEL-DASH	FB67-71-654	1		
	71 690	GUSSET (L), WHEEL HOUSE	FB67-71-690A	1		
	74 090	PILLAR (R), HINGE-OUTER	FB67-70-210A	1		
	74 090A	PILLAR (R), FRONT-OUTER	F867-70-220B	1		
	74 100	PANEL (R), FENDER-REAR	FC33-70-400	1		
		<u> </u>			, , , , , , , , , , , , , , , , , , , 	





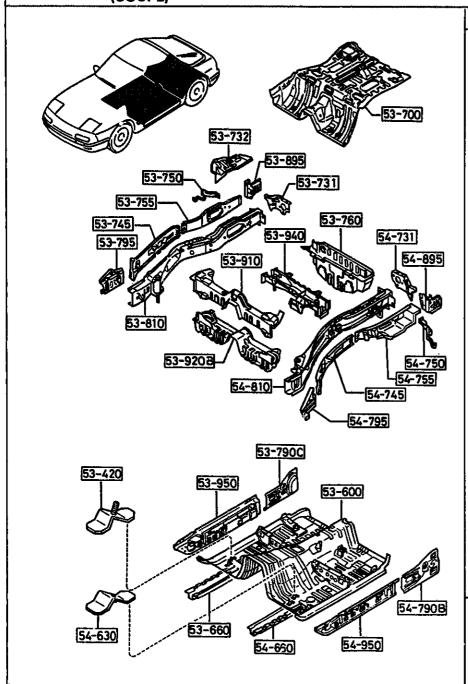






ITEM NO.	D-CODE	DESCRIPTION	PART NO.	QTY	MODEL/DESCRIPTION	REMARKS
	70 630B	PLATE, FIXING	F803-70-630E	1	W/ SUNROOF	
	70 640	HEADER, FRONT	FB01-70-640A	1		
	70 660	REINFORCEMENT, ROOF	FB01-70-609A	ו	W/O SUNROOF	
	70 700	HEADER, REAR	FB01-70-700C	1		
	74 030	PANEL, ROOF	FC01-70-601	1	W/O SUNROOF	
			FC03-70-601	1	W/ SUNROOF	
						i
1						
						<u>.</u>
1	Ĭ				•	
	}					
	}					
ł	ļ					
1						
1						
	•					
	1					
	J					

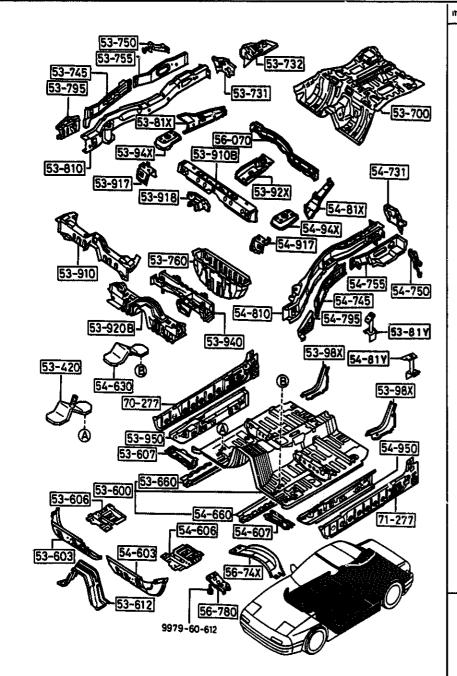




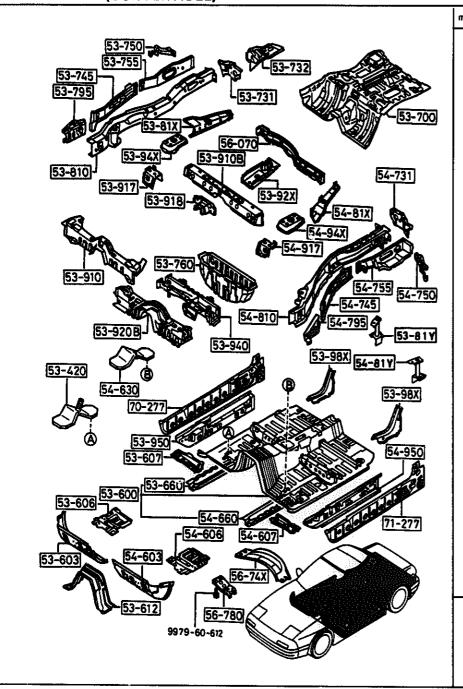
			1	1	I	
ITEM NO.	D-CODE	DESCRIPTION	PART NO.	QTY	MODEL/DESCRIPTION	REMARKS
	53 420	BRACKET 'A', CONTROL UNIT	FB01-53-685	2		5901-
	53 600	PAN, FLOOR-FRONT	FB01-53-600F	1	M/T	
			FB02-53-600D	1	A/T	
	53 660	FRAME (RR., R), FRONT	FB01-53-660	1		
	53 700	PAN, FLOOR-REAR	FC01-53-710A	1		
	53 731	PLATE (R), SEAL-RR. SIDE FRAME	FB01-53-731B	1		
	53 732	PANEL (R), SIDE-RR. FLOOR	FB01-53-732	1		
	53 745	PLATE 'A' (R), CLOSING-FRONT	F801-53-745C	1		
	53 750	BRACKET (R), SILENCER-SIDE PANEL	FB01-53-750B	1		
	53 /55	PLATE 'A' (R), CLOSING-REAR	+301-53-755	1		
	53 760	PAN, SPARE TIRE	F601-53-760H	1		
	53 790C	PLATE 'B" (R), CLOSING-FRAME	FB01-53-790	1		
	53 795	PLATE 'C' (R), CLOSING-FRAME	FB01-53-796	1		
	53 810	FRAME (R), REAR SIDE	FB01-53-810L	l l		
	53 895	GUSSET (R), LOCK TOWER	FB01-53-895B	1		
	53 910	MEMBER NO. 3, CROSS-UPPER	FC01-53-910	1		
	53 9208	MEMBER NO. 3, CROSS-LOWER	FB01-53-920C	1		
	53 940	MEMBER NO. 4, CROSS	FC01-53-930A	1		
	53 950	PANEL (R), SIDE SILL	FB01-53-951	1		
	54 630	BRACKET 'B', CONTROL UNIT	FB01-54-685	2		5901-
	54 660	FRAME (RR., L), FRONT	FC01-54-660	1		
	54 731	PLATE (L), SEAL-RR. SIDE FRAME	F801-54-731B	1		
	54 745	PLATE 'A' (L), CLOSING-FRONT	FC01-54-74X			
	54 750	BRACKET (U. SILENCER-SIDE PANEL	FB01-54-7508	1		
	54 755	PLATE 'A' (L), CLOSING-REAR	FC01-54-75Y	1		
	54 790B	PLATE 'B' (L), CLOSING-FRAME	FB01-54-790	1		
	54 795	PLATE 'C' (L), CLOSING-FRAME	FB01-54-796	1		
	54 810	FRAME (L), REAR SIDE	FB01-54-810M	1		
	54 895	GUSSET (L), LOCK TOWER	FB01-54-895B	1		
	54 950	PANEL (L), SIDE SEAL	FB01-54-950	ון		
			1			
			1			
			1			
	1					i .

5901 FC33* -102044

5370A-1 BODY PANELS (FLOOR) (CONVERTIBLE)



TEM NO.	D-C008	DESCRIPTION	PART NO.	QTY	MODEL/DESCRIPTION	BEMARKS
	53 420	BRACKET 'A', CONTROL UNIT	FB01-53-685	2		
	53 600	PAN, FLOOR-FRONT	FC33-53-600A	1		
	53 603	REINFORCEMENT 'A' (R), FRONT FLOOR	FB67-53-603A	1		
	53 606	REINFORCEMENT 'B' (R), FRONT FLOOR	FB67-53-606	1		
	53 607	REINFORCEMENT 'C' (R), FRONT FLOOR	FB67-53-607A	1		
	53 612	REINFORCEMENT, TUNNEL-FRONT	F867-53-612A	1		
	53 660	FRAME (RR., II), FRONT	F867-53-660	1		
	53 700	PAN, FLOOR-REAR	FB01-53-710F	1		
	53 731	PLATE (R), SEAL-REAR SIDE FRAME	FB01-53-7316	1		
	53 732	PANEL (R), SIDE-REAR FLOOR	FB01-53-732A	11		
	53 745	PLATE 'A' (R), CLOSING-FRONT	FB67-53-74XA	11		
	53 750	BRACKET (R), SILENCER-SIDE PANEL	FB67-53-750A	1		
	53 755	PLATE 'A' (E), CLOSING-REAR	FC33-53-75X	11		
	53 760	PAN, SPARE TIRE	FB67-53-760B	1 1		
	53 795	PLATE 'C' (R), CLOSING-FRAME	FB01-53-796	1 1		
	53 810	FRAME (R), REAR SIDE	FB67-53-810A	1		
	53 81X	FRAME (R), REAR SIDE-UPPER	FB67-53-81XA	1		
	53 910	MEMBER NO. 3, CROSS-UPPER	FB01-53-910C	1		
	53 9108	REINFORCEMENT, CROSS MEMBER NO. 3-UPPER	FB67-53-910B	1		
	53 917	REINFORCEMENT (R), NO. 3 MEMBER-UPPER	FB67-53-917	1		
	53 918	REINFORCEMENT, TUNNEL-REAR	FB67-53-918	1		
	53 9208	MEMBER NO. 3, CROSS-LOWER	F867-53-920	1		
	53 92X	REINFORCEMENT, SPARE TIRE	FB67-53-92X	1		
	53 940	MEMBER NO. 4, CROSS	FB01-53-930J	1		
	53 94X	BRACKET (R), MOTOR-SIDE FRAME	FB67-53-94X	1		
	53 950	PANEL (R), SIDE SILL	FB67-53-950	11		
	53 98X	GUSSET, FRONT FLOOR PAN	FB67-53-98XA	2		
	54 603	REINFORCEMENT 'A' (L), FRONT FLOOR	FB67-54-603A	וין		
	54 606	REINFORCEMENT '6' (U, FRONT FLOOR	FB67-54-606	1		:
	54 607	REINFORCEMENT 'C' (L), FRONT FLOOR	FB67-54-607A	1		
	54 630	BRACKET 'B', CONTROL UNIT	FB01-54-685	2		
	54 660	FRAME (RR., U, FRONT	FB67-54-660	1		
	54 731	PLATE (L), SEAL-REAR SIDE FRAME	FB01-54-731B	1		
	54 745	PLATE 'A' (U), CLOSING-FRONT	FB67-54-74XA	1 1		

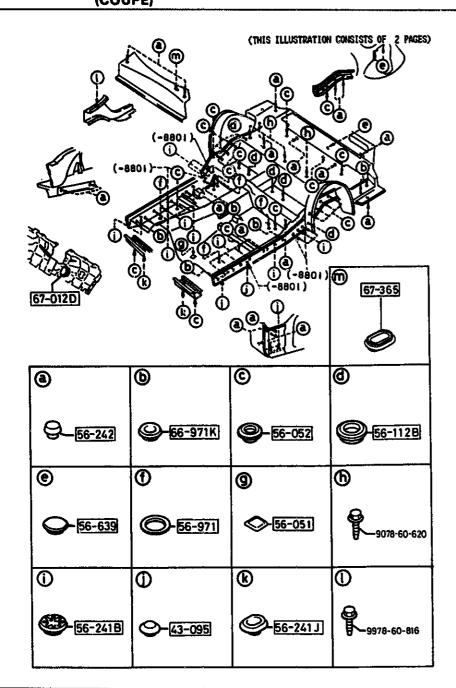


ITEM NO.	D-CODE	DESCRIPTION	PART NO.	614	MODEL/DESCRIPTION	BEMARKS
	54 750	BRACKET (U, SILENCER-SIDE PANEL	FB67-54-750A	1		
	54 755	PLATE 'A' (L), CLOSING-REAR	FB67-54-75X			
	54 795	PLATE 'C' (U, CLOSING-FRAME	FB01-54-796	1		
	54 810	FRAME (U, REAR SIDE	FB67-54-810	1 1		
	54 81X	FRAME (U, REAR SIDE-UPPER	FB67-54-81XA	1		
	54 917	REINFORCEMENT (4), NO. 3 MEMBER-UPPER	F867-54-917	1		
	54 94X	BRACKET (4), MOTOR-SIDE FRAME	FB67-54-94X	1		
	54 950	PANEL (L), SIDE SEAL	FB67-54-950	1		
	56 070	PANEL, BULK HEAD	FB67-53-726A	1		
	56 74X	MEMBER, FRONT FLOOR	FB67-56-74XA	1		
	56 780	GUSSET, FRONT FLOOR	FB67-56-780	2		
	70 277	REINFORCEMENT (R), SIDE SILL	FB67-53-790	1		
	71 277	REINFORCEMENT (U), SIDE SILL	FB67-54-790	1		

SECTION INDEX - BODY

DOMON	SCT. NO.	SETION NAME	SIMMING	9CT. NO.	SECTION NAME	STARTING LOCATION	98CT, NO.	SECTION HAVE
- C 3	0900A	KEY SETS	2 - K 6	5520	METER HOOD	2 - 114	6230	LIFT GATE MECHANISMS (COUPE)
- £ 3	5000	FRONT BUMPER	2 - L 6	5530	SPEEDOMETER CABLE	2 - N14	6300A	WINDOW GLASSES
- f 3	5005	RADIATOR GRILLE	2 - M 6	5540	METER COMPONENTS	2 - C15	6330	SUNROOF
- G 3	5010A	REAR BUMPER			(COUPE) (W/O ANTI-LOCX BRAKE SYSTEM)		1000	(COUPE)
• н з	5030A	WINDOW MOULDINGS				2 - E15	6330A	SOFT TOP [CONVERTIBLE]
-13	5040A	BODY MOULDINGS	2 - C 7	5540A	METER COMPONENTS (COUPE) (ANTI-LOCK BRAKE SYSTEM)	2 - G15	6600B	SWITCHES & RELAYS (ENGINE)
- 13	5060A	SIDE PROTECTORS	2 - E 7	5540B	METER COMPONENTS			(W/O TURBO)
· K 3	5100	HEAD LAMPS	9 67	5640	(CONVERTIBLE) DASHBOARD & RELATED PARTS	2 - 115	6600BA	SWITCHES & RELAYS (ENGINE) (TURBO)
- (3	5103	HEAD LAMP RETRACTORS	2 - F 7 2 - 1 7	5560 5570	CONSOLE	2 - M15	6610	DASHBOARD SWITCHES (MANUAL OPERATING)
	5105	FRONT COMBINATION LAMPS	2 - K 7	5580	VENTILATOR	2 - N15	6611	COMBINATION SWITCH
- C 4	5110A	REAR COMBINATION LAMPS	2 C 8	5700A	FRONT SEATS	2 - C16	6612	CLUSTER SWITCH
-E4 -E4	5120 5125	LICENSE LAMPS INTERIOR LAMPS	4-00	37 VVA	(COUPE)	2 - D16	6615	POWER WINDOW SWITCHES
1 - F 4 1 - G 4	5130		2 · C 9	5700AA	FRONT SEATS	2 - E16	6620	DOOR SWITCH
I-G4 I-H4	5170	OVERHEAD CONSOLE (COUPE) ORNAMENTS	2 - C10	5700AR	(COUPE) (LEATHER) FRONT SEATS	2 - f16	6630	RELAYS & CPU (BODY)
- M 4 - 1 4	5180	COWL & EXTRACTOR GILLES	2 - 619	37 VVAD	(CONVERTIBLE) (CLOTH)	2 G16	6635	HORNS
- K 4	5230	HOOD	2 - F10	5700AC	FRONT SEATS	2 - H16	6640	AUTO CRUISE CONTROL SYSTEM
-14	5260	TRUNK LID (CONVERTIBLE)	2 - J10	5750A	(CONVERTIBLE) (LEATHER) REAR SEATS	2 - 116	6680	AUDIO SYSTEMS (RADIO & TAPE DECK)
- M 4	5310	BODY PANELS (FRONT) (COUPE)		2. 3071	(CLOTH)			
E-N4	5310A	BODY PANELS (FRONT)	2 - C11	5750AA	REAR SEATS (LEATHER)		! !	
		(CONVERTIBLE)	2 - H11	5790A	SEAT BELTS			
1 - C 5	5320	BODY PANELS (FENDER & WHEEL APRON) (COUPE)	2 - J11	5800A	FRONT DOORS (COUPE)			
1 - D S	53208	BODY PANELS (FENDER & WHEEL APRON) (CONVERTIBLE)	2 - K11	5800AA	FRONT DOORS (CONVERTIBLE)			
2 - E 5	5330	BODY PANELS (DASH & COWL PANEL)	2 - C12	5830A	FRONT DOOR MECHANISMS			
}-F\$	5340A	BODY PANELS (SIDE) (COUPE)	2 - H12	5830AA	(COUPE) FRONT DOOR MECHANISMS			
2 - H 5	334UAA	BODY PANELS (SIDE) (CONVERTIBLE)			(CONVERTIBLE)			
} - K ś	5360A	BODY PANELS (ROOF) (COUPE)	2 - C13	5840A	FRONT DOOR TRIMS & RELATED PARTS (COUPE)			
2-15	5370	BODY PANELS (FLOOR)	2 - K13	5840AB	FRONT DOOR TRIMS & RELATED PARTS (CONVERTIBLE)			
. 44.5	5370A	(COUPE)	2 - N13	6100	HEATER			
2 - M S	33/UA	BODY PANELS (FLOOR) (CONVERTIBLE)	2 - C14	6110	HEATER UNIT COMPONENTS			
	 		2 - D14	6115	HEATER CONTROLS COMPONENTS			
2 - C 6	5390	FLOOR ATTACHMENTS {COUPE}	2 - E14 2 - F14	6120 6130	HEATER BLOWER COMPONENTS			
- E 6	5390A	FLOOR ATTACHMENTS (CONVERTIBLE)	2 - F14 2 - G14		AIR CONDITIONER (W/O AIR CONDITIONER) CONDENSER PACKAGE			
2 - G 6	5500	DASHBOARD EQUIPMENTS (COUPE) (W/O ANTI-LOCK BRAKE SYSTEM)	2 - 114		COMPRESSOR MOUNTING KIT,			
1-16	5500A	DASHBOARD EQUIPMENTS (COUPE) (ANTI-LOCK BRAKE SYSTEM)	2 - J14	6152A	COMPRESSOR/CLUTCH ASSEMBLY & REPAIR PARTS EVAPORATOR PACKAGE			
2-16	5500B	DASHBOARD EQUIPMENTS (CONVERTIBLE)	2 - K14	6200	LIFT GATE			

2 - B 6



9078-60-612 56-510 56-540A **-9986-5**0-510 -56-940C -9991-00-50 56-991D 9078-60-616 9986-50-510 -9927-60-506 56-920C 9991-00-506 56-260 (R) 56-320D 56-280A(L) 56-26X 56-944 56-430 (R) 56-450 (L) -9978-01-020 56-191B(L) 997' -01-020 56-191X(R) 56-414A 9078-60-616 56-99X 54-260 -56-19X -56-431A

56-410

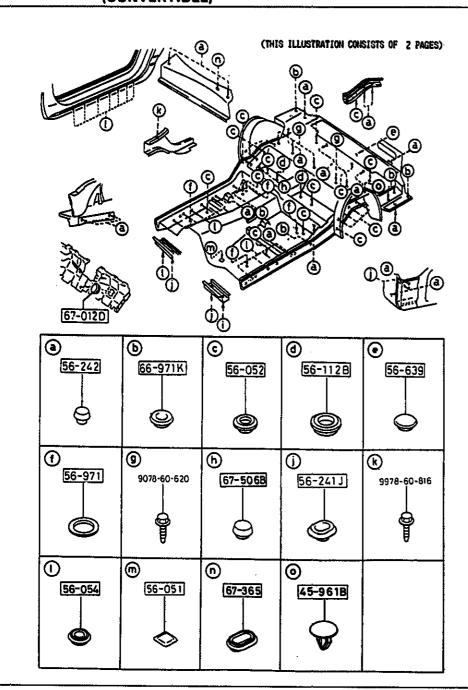
(THIS ILLUSTRATION CONSISTS OF 2 PAGES)

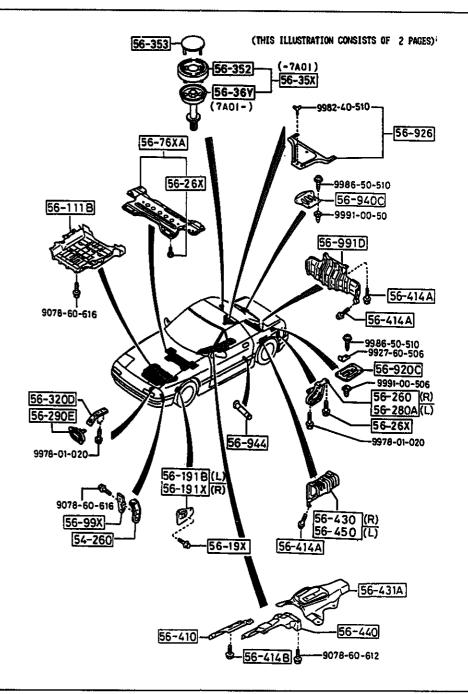
56-440

-9078-60-612

-56-414B

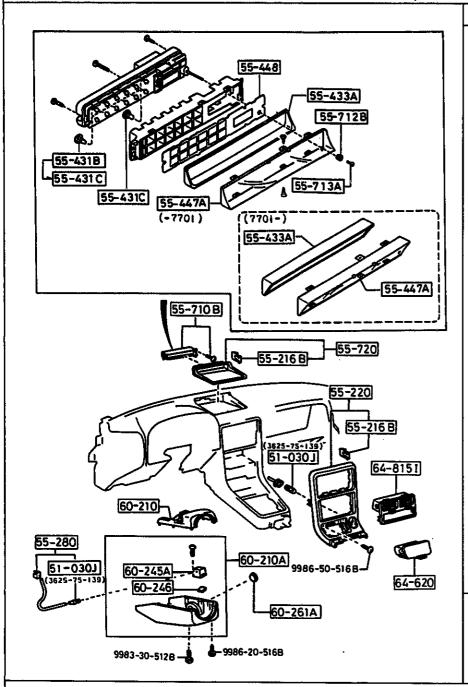
	ITEM NO.	<u> </u>					
	1,100,110.	D-CODE	DESCRIPTION	PART NO.	QTY	MODEL/DESCRIPTION	REMARK
		43 095	GROMMET	H001-43-095	4		
		54 260	BRACKET, BATTERY	FB01-56-990A	1		
		56 051	COVER, HOLE	1011-56-051	2		
		56 052	PLUG, DRAIN	FB01-56-056	23		-6801
					21		6801-
		56 1118	COVER, UNDER-FRONT	F801-56-111C	1		
		56 112B	PLUG, DRAIN	F801-56-057	4		
		56 11Y	COVER, UNDER-REAR	FB43-56-112D	1		
		56 191B	SHIELD (L), SPLASH-SIDE FRAME	FB01-56-191A	1	1	
	•	56 191X	SHIELD (R), SPLASH-SIDE FRAME	FB01-56-192A	1		
		56 19X	BOLT, SPLASH SHIELD	FB01-56-19XA	4	M/T	
					i	W/ SUNROOF	
		56 241B	PLUG	8001-56-051	22		
		56 2411	PLUG, DRAIN	8477-56-241	2		
		56 242	PLUG, DRAIN	0118-56-2428	28	W/ SUNROOF	
					30	W/O SUNROOF	
	ľ	56 260	HOOK (R), REAR	FB01-56-260C	1		
		56 26X	BOLT, REAR HOOK	FB01-56-26X	10		6601-
		56 280A	HOOK (L), REAR	FB01-56-280C	1		
		56 290E	COVER, TOWING HOOK	FB01-56-290	1		-
		56 320D	HOOK, TOWING	FB01-56-241	1		
		56 410	INSULATOR, HEAT-FRONT	FB01-56-410B	1		
		56 414A	BOLT, SILENCER	F801-56-416	10		
		56 414B	BOLT, INSULATOR-FRONT HEAT	FB01-56-414	11		
		56 430	INSULATOR (R)	FB01-56-460B	1		
SEE ILLUSTRATION/S AT FRAME 2 - C 6		56 431A	INSULATOR NO. 3, FRONT	FB01-56-430C	1		
		56 440	INSULATOR NO. 2, FRONT	FB01-56-420A	1		
		56 450	INSULATOR (L)	FB01-56-450D	1		
		56 510	DECK (R), FLOOR	FC11-56-510A	1		
		56 540A	DECK (I), FLOOR	FC11-56-521A	1		
		56 639	COVER, SERVICE HOLE	0810-56-639	3		
		56 920C	COVER (L), SERVICE-REAR FLOOR	FB01-56-920	1		
		1	COVER (R), SERVICE-REAR FLOOR	FB01-56-940	1		
		56 944	COLLAR, HARNESS-SIDE SILL	₹B01-56-944	2		
		56 971	COVER, HOLE	0866-56-971	4		
		56 991D	INSULATOR, TANK-FUEL	FB01-56-470A	1		
		56 99X	SEAL, SIDE FRAME & BATTERY BRACKET	FB01-56-99XC	1		
		66 971K	GROMMET	0222-66-971	6		
	ļ	67 012D	GROMMET	S083-67-012A	2		5A01-6B01
					1		6801-
	5A01	FC33* -	107570				
	6601	FC33* -	152302				
	6801 6801	FC33* -	307300 522333				
	5551						
	2 - D						





	ITEM NO.	D-C006	DESCRIPTION	PART NO.	QTY	MODEL/DESCRIPTION	REMAIKS
	<u> </u>	54 260	BRACKET, BATTERY	F801-56-990A	1	THOSE SECURIOR	ECHANIKO
		56 051	COVER, HOLE	1011-56-051	2		
		56 052	PLUG, DRAIN	F801-56-056	21		
	ŀ	56 054	PLUG, HOLE	FB67-56-051	24		
		56 111B	COVER, UNDER-FRONT	FB01-56-111C	1		
	i i	56 112B	PLUG, DRAIN	F801-56-057	2		
		56 1918	SHIELD (L), SPLASH-SIDE FRAME	FB01-56-191A			
		56 191X		FB01-56-192A			
		56 19X	BOLT, SPLASH SHIELD	FB01-56-19X	4		
		56 241J	PLUG, DRAIN	8477-56-241	4		
		56 242	PLUG, DRAIN	0118-56-2428	28		
		56 260	HOOK (R), REAR	F801-56-260C	1	į	
		56 26X	BOLT, REAR HOOK	FB01-56-26X	18	1	
		56 280A		FB01-56-280C	1		
		56 290E	COVER, TOWING HOOK	FB01-56-290	;		
		56 320D	HOOK, TOWING	FB01-56-241			
	1	56 410	INSULATOR, HEAT-FRONT	FB01-56-410B			
		56 414A	BOLT, SILENCER	fB01-56-416	10		
		56 414B	BOLT, INSULATOR-FRONT HEAT	FB01-56-414	11		
		56 430	INSULATOR (R)	FB01-56-460B	1		
		56 431A		FB01-56-430C			
	1	56 440	INSULATOR NO. 2, FRONT	FB01-56-420A		1	
		56 450	INSULATOR (L)	FB01-56-450B	$ \cdot $		
	İ	56 639	COVER, SERVICE HOLE	0810-56-639			
SEE ILLUSTRATION/S AT FRAME 2 - E 6	:	56 76XA	MEMBER, CROSS-FRONT FRAME	FB67-56-76XB			
OCC ICCOMMANDIA NI FRANCE 2 - E O		l i	COVER (L), SERVICE-REAR FLOOR	FB01-56-920			
		56 926	COVER, TOOL BOX	FB67-56-926	11		
		56 940C	COVER (R), SERVICE-REAR FLOOR	FB01-56-940	1		
		56 944	COLLAR, HARNESS-SIDE SILL	FB01-56-944	2		
		56 971	COVER, HOLE	0866-56-971	4		
		56 991D	INSULATOR, TANK-FUEL	FB01-56-470A	1	}	
		56 99X	SEAL, SIDE FRAME & BATTERY BRACKET	FB01-56-99XC	1		
		66 971K	GROMMET	0222-66-971	6]	
		67 012D	GROMMET	S083-67-012A	1 1		
		67 365	COVER, SEAL-COWL PANEL	FB31-56-058	1		
		67 506B	COVER, SERVICE HOLE	G043-67-506	2		
				•			
						-	
	ĺ						

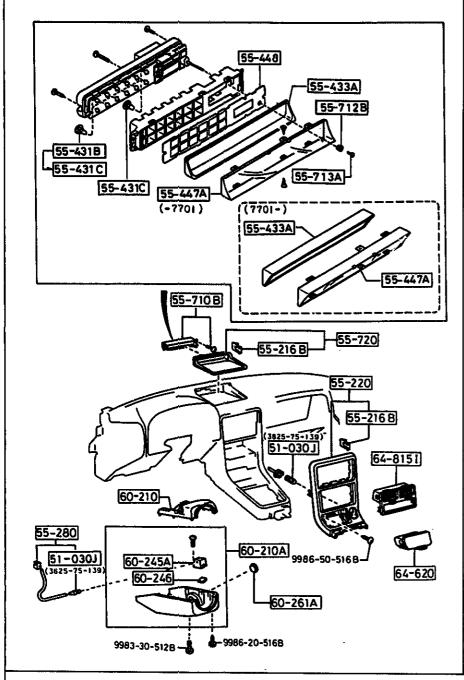
DASHBOARD EQUIPMENTS
(COUPE) (W/O ANTI-LOCK BRAKE SYSTEM)



ITEM NO.	D-CODE	DESCRIPTION	PART NO.	QTY	MODEL/DESCRIPTION	REMARKS
	\$1 0301	BULB	0000-11-0194	1	12V 3.4W	
j	55 2168	SPRING, CENTER PANEL	8092-55-257	4	•	
	55 220	PANEL, CENTER	FB01-55-210C	1	W/ COMPACT DISC	
			FB05-55-210B	1	W/O COMPACT DISC	
	55 280	BULB & SOCKET	G032-55-280A	1	W/ KEY ILLUM.	
	55 431B	BULB 'A', WARNING UNIT	FB01-55-431	10	M/T, W/O TURBO	-7701
				11	A/T, W/O TURBO M/T, TURBO	-7701
	\$5 431C	BULB 'B', WARNING UNIT	FB02-55-431	1		-7701
				11	M/T, W/O TURBO	7701-
:				12	A/T, W/O TURBO M/T, TURBO	7701-
	55 433A	SEPARATOR, WARNING UNIT	FB01-55-433	2		
	55 447A	GLASS, FRONT-WARNING UNIT	F802-55-447	1	W/ CLOCK	-7701
			FB02-55-4478	1	W/ CLOCK	7701-
	55 448	SHEET, WARNING-UNIT	FB02-55-448	1	W/ CLOCK M/T, W/O TURBO	-7701
			FB02-55-448A	1	W/ CLOCK M/T, W/O TURBO	7701-
:			FB04-55-448	1	W/ CLOCK A/T, W/O TURBO M/T, TURBO	-7701
	\$5 710B	UNIT, WARNING	FB02-55-710D	1	W/ CLOCK M/T, W/O TURBO	-7701
			FB02-55-710F	1	W/ CLOCK M/T, W/O TURBO	7701-
			FB04-55-710D	1	W/ CLOCK M/T, TURBO A/T, W/O TURBO	-7701
			FB04-55-710F	1	W/ CLOCK A/T, W/O TURBO M/T, TURBO	7701-
	55 7128	KNOB, CLÓCK	FB01-55-713	1	W/ CLOCK	
	55 713A	SCREW, RESET KNOB	FB01-55-714	1	W/ CLOCK	
	55 720	BEZEL, AUTO CLOCK	FB01-55-715A	1		-7701
		DARK GRAY	07			
		RED	10			
		BLUE	48			
			F055-55-7 1XB	1		7701-
		DARK GRAY	07			
		RED	10			
		BLUE	48			
	60 210	COVER, COLUMN-UPPER	FB01-60-221A	1		
	60 210A	COVER, COLUMN-LOWER	F801-60-230	1		
7701	60 245A	CASE, LAMP	FB01-60-232	1		

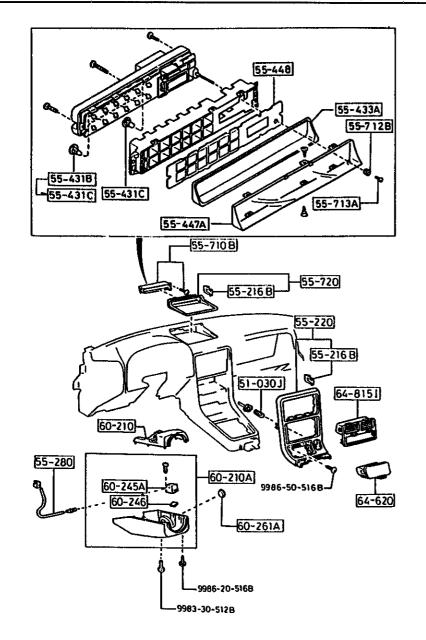
7701 FC33* -550169

DASHBOARD EQUIPMENTS
(COUPE) (W/O ANTI-LOCK BRAKE SYSTEM)



ITEM NO.	D-CODE	DESCRIPTION	PART NO.	ĞTY	MODEL/DESCRIPTION	REMARKS
	60 246 60 261A 64 620 64 8151	LENS, COLUMN COVER HOLDER, KEY CYLINDER TRAY, ASH LOUVER	FB01-60-233 G001-60-261 FB01-60-261 FB01-64-610D FB01-64-840B	1 1 1 1		-6801 6801-
6B01	FC33*	-522333	<u></u>	i		

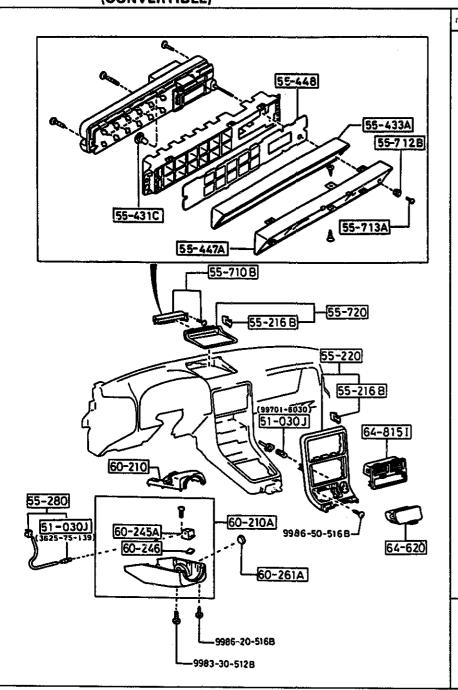
5500A-1 DASHBOARD EQUIPMENTS (COUPE) (ANTI-LOCK BRAKE SYSTEM)



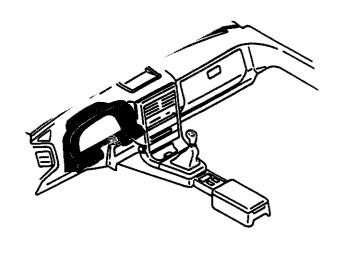
ITEM NO.	D-CODE	DESCRIPTION	PART NO.	QTY	MODEL/DESCRIPTION	REMARKS
	51 0301	BULB	0000-11-0194	1	12V 3.4W	
	55 216B	SPRING, CENTER PANEL	B092-55-257	4		
	55 220	PANEL, CENTER	FB01-55-210C	1	W/O COMPACT DISC	
			FB05-55-210B	1	W/ COMPACT DISC	
	55 280	BULB & SOCKET	G032-55-280A	1	W/ KEY ILLUM.	
	55 431B	BULB 'A', WARNING UNIT	FB01-55-431	11		-7701
	55 431C	BULB 'B', WARNING UNIT	FB02-55-431	1		-7701
				12		7701-
	55 433A	SEPARATOR, WARNING UNIT	FB01-55-433	2		
	55 447A	GLASS, FRONT-WARNING UNIT	FB02-55-447	1		-7701
			FB02-55-447B	1		7701-
	55 448	SHEET, WARNING-UNIT	FB55-55-448A	1		
	55 710B	UNIT, WARNING	FBS5-55-710	1		-7701
			FB55-55-710B	1		7701-
	55 7128	KNOB, CLOCK	F801-55-713	1		
	55 713A	SCREW, RESET KNIOB	F801-55-714	1		i
	55 720	BEZEL, AUTO CLOCK	F801-55-715A	1		-7701
		DARK GRAY	07			
		RED	10			
		BLUE	48			
			F055-55-71XB	1		7701-
		DARK GRAY	07	İ		
		RED	10			
		BLUE	48			
	60 210	COVER, COLUMN-UPPER	FB01-60-221	1		
	60 210A	COVER, COLUMN-LOWER	FB01-60-230	1		
	60 245A	CASE, LAMP	FB01-60-232	1		
	60 246	LENS, COLUMN COVER	FB01-60-233	1		
	60 261A	HOLDER, KEY CYLINDER	G001-60-261	1		-6B01
			FB01-60-261A	1		6801-
	64 620	TRAY, ASH	FB01-64-610C	1		
	64 8151	LOUVER	FB01-64-840B	1		
				-		
				-		
1						

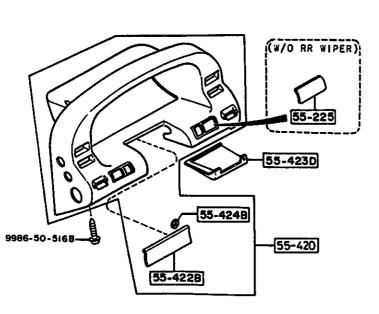
6801 FC33* -522333 7701 FC33* -550169

5500B-1 DASHBOARD EQUIPMENTS (CONVERTIBLE)



TEM NO.	D-CODE	DESCRIPTION	PART NO.	QTY	MODEL/DESCRIPTION	REMARKS
"	51 030J	BULB	0000-11-0194	1	12V 3.4W	
	55 2168	SPRING, CENTER PANEL	8092-55-257	4		
	55 220	PANEL, CENTER	FB05-55-2108	1		Ì
	55 280	BULB & SOCKET	G032-55-280A	1		
	55 431C	BULB 'B', WARNING UNIT	FB02-55-431	10		
	55 433A	SEPARATOR, WARNING UNIT	FB01-55-433	2		
	55 447A	GLASS, FRONT-WARNING UNIT	FB02-55-447B	1		
	55 448	SHEET, WARNING-UNIT	FB67-55-44BA	1		
	55 710B	UNIT, WARNING	FB67-55-710A	1		
	55 712B	KNOB, CLOCK	FB01-55-713	1		
	55 713A	SCREW, RESET KNOB	FB01-55-714	1		
	55 720	BEZEL, AUTO CLOCK	F055-55-71XB	1		
		DARK GRAY	07			
		RED	10			
		BLUE	48			
	60 210	COVER, COLUMN-UPPER	FB01-60-221	1		
	60 210A	COVER, COLUMN-LOWER	FB01-60-230A	1		
	60 245A	CASE, LAMP	FB01-60-232	1		
	60 246	LENS, COLUMN COVER	FB01-60-233	1		
	60 261A	HOLDER, KEY CYLINDER	FB01-60-261	1		
	64 620	TRAY, ASH	FB01-64-610D	1		
	64 B15I	LOUVER	FB01-64-8408	1		
						·
						:
		•				
		+				
		j				
				<u> </u>	· · · · · · · · · · · · · · · · · · ·	<u> </u>

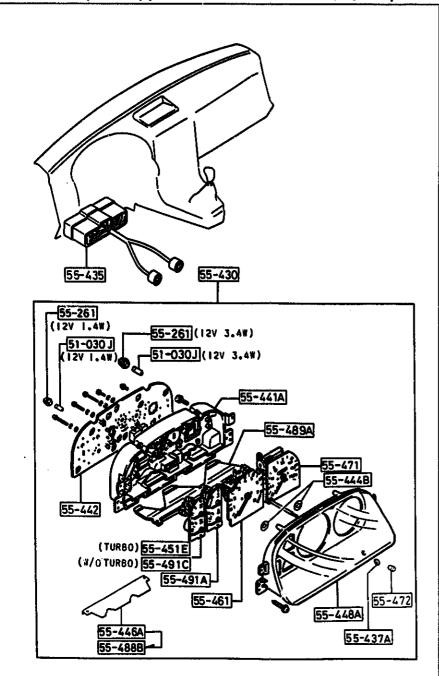




ITEM NO.	D-CODE	DESCRIPTION	PAIT NO.	QTY	MODEL/DESCRIPTION	REMARKS
	55 225	COVER, HOLE-CLUSTER SWITCH	FB01-55-225	1	W/O REAR WIPER	
	55 420	HOOD, METER & CLUSTER SWITCH	FB01-55-420C	1		
	55 4228	SEAL, DUST-CLUSTER SWITCH	FB01-55-422	1		
	55 423D	COVER, SERVICE HOLE-CLUSTER	FB01-55-423	1		
	55 424B	RING, PUSH-DUST SEAL	FBD1-55-424	3		
				ì		
					+	
			i		i	
					ļ	
	<u> </u>				:	
	,					
!	:					

	ITEM NO.	D-CODE	DESCRIPTION	PART NO.	GIA	MODEL/DESCRIPTION	BEMARKS
		56 176 60 070	HOLDER, JACK HANDLE CABLE, SPEEDOMETER	G030-56-176 F801-60-070A F802-60-070A	1 1	M/T. COUPE A/T. COUPE	
		60 071C	CLIP	FB67-60-070 UB40-60-071	1	M/T, CONV.	
		67 021	CLIP	FB01-67-021	3	CONV.	
67-021 60-071C 56-176 T/MISSION (REFER TO SECT. NO., 1700 & 1920) GO-070 C							
2							

5540-1 METER COMPONENTS (COUPE) (W/O ANTI-LOCK BRAKE SYSTEM)



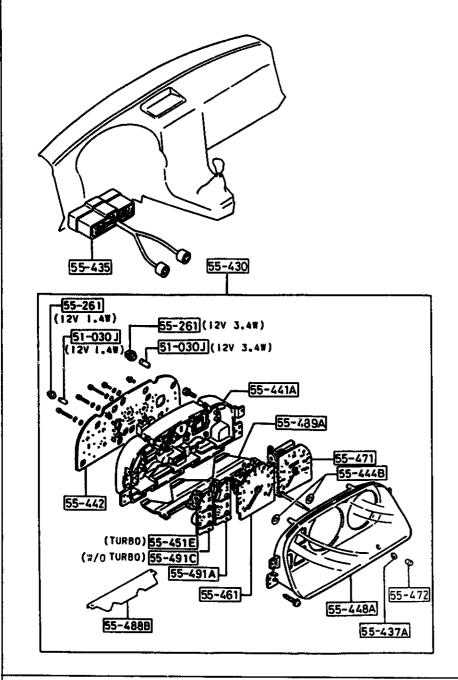
ITEM NO.	D-CODE	DESCRIPTION	PART NO.	Q1Y	MODEL/DESCRIPTION	HMAIKS
	51 030J	BULB	0000-11-0074	1	12V 1.4W FOR WARNING	
			0000-11-0194	9	12V 3.4W	
	55 261	SOCKET	8548-55-261	1	12V 1.4W BLACK	
	1		1316-55-261	9	12V 3.4W	-7107
			8545-55-261	9	12V 3.4W	7107-
	55 430	METER SET	FB01-55-4308	1	MILE/KM A/T, W/O TURBO	
			FB02-55-430B	1	MILE/KM M/T, W/O TURBO	
			FB44-55-430	1	MILE/KM M/T, TURBO	-7601
		<a>	F844-55-430A	1	MILE/KM M/T, TURBO	7501-
	55 435	CORD, METER SET	FB01-55-435A	1	W/O TURBO	
			FB44-55-435	1	TURBO	
	55 437A	GROMMET, KNOB-METER SET	FB01-55-437	1		7601-
	55 441A	CASE, METER	FB01-55-441	1		
	55 442	PLATE NO. 1, PRINT	FB02-55-442	1	MILE/KM M/T	
	55 4448	LENS, WARNING	FB01-55-444	2		
	55 446A	PLATE, WINDOW	FB01-55-488	1		
	55 448A	LENS, FRONT	FB01-55-447A	1	MILE/KM	
	55 451E	METER, BOOST & OIL	FB44-55-451	1	MILE/KM TURBO	
	55 461	TACHOMETER	FB02-55-461	1	MILE/KM M/T	
	55 471	SPEEDOMETER	FB01-55-471A	1	MILE/KM W/O TURBO	
			FB44-55-471A	1	MILE/KM TURBO	
	55 472	KNOB, TRIPMETER	1907-75-102A	1		
	55 488B	SHADOW, LIGHT GUIDE	FB01-55-488	1		5C11-
	55 489A	PLATE, LIGHT GUIDE-METER	FB01-55-489	1		
	55 491A	METER, FUEL & THERMO	FB01-55-481	1		
	55 491C	METER, OIL & VOLTAGE	FB01-55-491	1	MILE/KM W/O TURBO	

5C11 FC33* -120343 7107 FC33* -528767 7601 FC33* -550168

SECTION INDEX - BODY

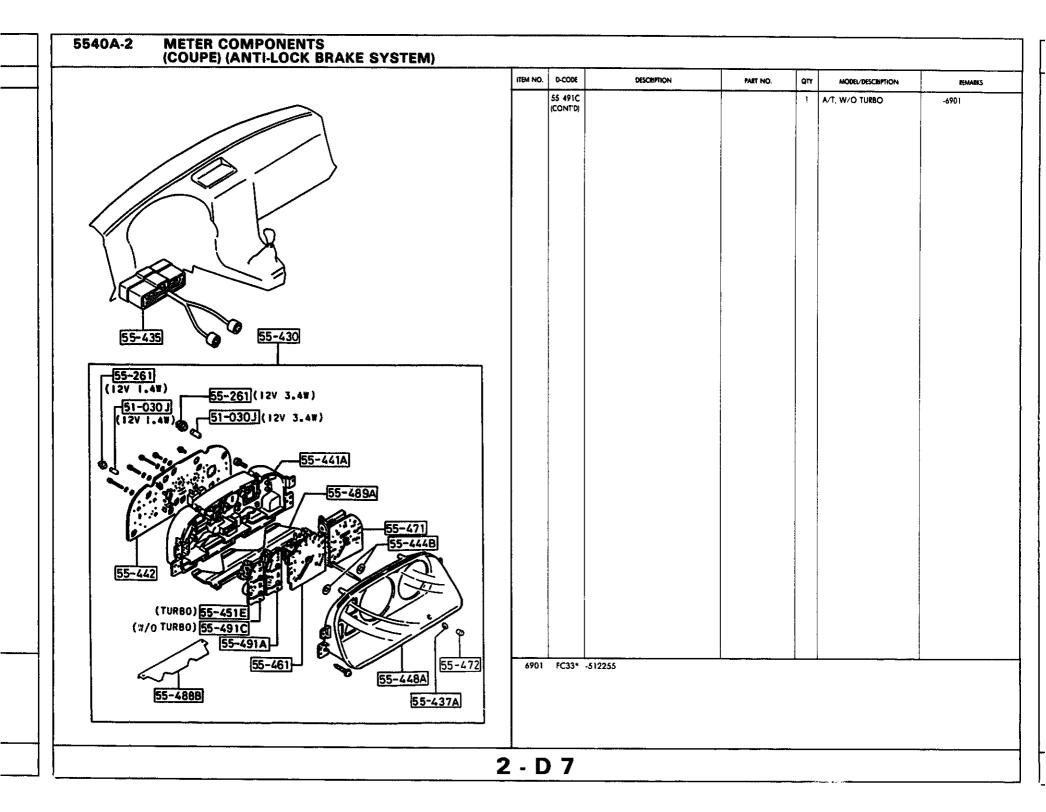
-				······	TOTE TRUEX - DOUT	1 2		
ICCATCH STATES	907.140.	SCHOOL AND	TOCKNON TOCKNON	99C7. HC.	SECTION NAME	STARTING LÓCATION	SECT. NO.	SECTION NAME
2 · C 3	0900A	KEY SETS	2-16	5530	SPEEDOMETER CABLE	2 - 114	6230	LIFT GATE MECHANISMS (COUPE)
2-63	5000	FRONT BUMPER	2 - M 6	5540	METER COMPONENTS [COUPE] (W/O ANTI-LOCK BRAKE SYSTEM)	2 - N14	6300A	WINDOW GLASSES
2 · F 3	5005	RADIATOR GRILLE				2 - C15	6330	SUNROOF
2 · G 3	5010A	REAR BUMPER	2 - C 7	5540A	METER COMPONENTS			(COUPE)
2 · H 3	5030A 5040A	WINDOW MOULDINGS			(COUPE) (ANTI-LOCK BRAKE SYSTEM)	2 - E15	6330A	SQFT TOP (CONVERTIBLE)
2-13	5040A	BODY MOULDINGS SIDE PROTECTORS	2-E7	5540B	METER COMPONENTS (CONVERTIBLE)	2 - G15	6600B	SWITCHES & RELAYS (ENGINE)
2 · K 3	5100		2 - F 7	5560	DASHBOARD & RELATED PARTS			(W/O TURBO)
2-13	5103	HEAD LAMP RETRACTORS	2-17	\$570	CONSOLE	2 - J15	6600BA	SWITCHES & RELAYS (ENGINE) (TURBO)
2 - M 3	5105	FRONT COMBINATION LAMPS	2 - K 7	5580	VENTILATOR	2 - M15	6610	DASHBOARD SWITCHES (MANUAL OPERATING)
2 · C4	5110A	REAR COMBINATION LAMPS				2 - N15	6611	COMBINATION SWITCH
2-E4	5120	LICENSE LAMPS	2 - C B	5700A	FRONT SEATS (COUPE)	2 - C16	6612	CLUSTER SWITCH
2-F4	5125	INTERIOR LAMPS	2 - C 9	5700AA	•	2 - D16	6615	POWER WINDOW SWITCHES
2 - G 4	5130	OVERHEAD CONSOLE (COUPE)			(COUPE) (LEATHER)	2 - E16	6620	DOOR SWITCH
2 - H 4	5170	ORNAMENTS	2 - C10	5700AB	FRONT SEATS (CONVERTIBLE) (CLOTH)	2 - F16	6630	RELAYS & CPU (BODY)
2-14	5180	COWL & EXTRACTOR GILLES	2 - F10	5700AC	• • • • • • • • • • • • • • • • • • • •	2 - G16	6535	HORNS
2 - K 4	5230	HOOD			(CONVERTIBLE) (LEATHER)	2 - H16	6640	AUTO CRUISE CONTROL SYSTEM
2-L4	5260	TRUNK LID (CONVERTIBLE)	2 - 310	5750A	REAR SEATS (CLOTH)	2 - 116	6680	AUDIO SYSTEMS (RADIO & TAPE DECK)
2 - M 4	5310	BODY PANELS (FRONT) (COUPE)	2 - C11	5750AA				
2 · N 4	5310A	BODY PANELS (FRONT) ICONVERTIBLE	2 - H11	5790A	(LEATHER) SEAT BELTS			
2 - C 5	5320	BODY PANELS (FENDER & WHEEL APRON)	2 - 311	5800A	FRONT DOORS			
		(COUPE)	2 - 311	JOUGH	(COURE)			
2-05	5320B	BODY PANELS (FENDER & WHEEL APRON) (CONVERTIBLE)	2 - K11	5800AA	FRONT DOORS (CONVERTIBLE)			
2 - E S	5330	BODY PANELS (DASH & COWL PANEL)	2 - C12	5830A	FRONT DOOR MECHANISMS (COUPE)			
2 - F 5	5340A	BODY PANELS (SIDE) (COUPE)	2 - H12	5830AA	FRONT DOOR MECHANISMS			
2 - H 5	5340AA	BODY PANELS (SIDE) (CONVERTIBLE)	2 - C13	5840A	FRONT DOOR TRIMS & RELATED PARTS			
2 - K 5	5360A	BODY PANELS (ROOF)		*****	(COUPE)			
2-15	5370	(COUPE) BODY PANELS (FLOOR)	2 - K13	5840AB	FRONT DOOR TRIMS & RELATED PARTS (CONVERTIBLE)			
	33,0	(COUPE)	2 - N13	6100	HEATER			
2 - M 5	5370A	BODY PANELS (FLOOR) (CONVERTIBLE)	2 - C14	6110	HEATER UNIT COMPONENTS			
2 - C 6	5390	FLOOR ATTACHMENTS	2 - D14	6115	HEATER CONTROLS COMPONENTS			
		(COUPE)	2 - £14	6120	HEATER BLOWER COMPONENTS			
2 - E 6	5390A	FLOOR ATTACHMENTS (CONVERTIBLE)	2 - F14	6130	AIR CONDITIONER (W/O AIR CONDITIONER)			
2 - G 6	5500	DASHBOARD EQUIPMENTS (COUPE) (W/O ANTI-LOCK BRAKE SYSTEM)	2 - G14	6132A	CONDENSER PACKAGE			
2-16	5500A	DASHBOARD EQUIPMENTS (COUPE) (ANTI-LOCK BRAKE SYSTEM)	2 - 114	6142A	COMPRESSOR MOUNTING KIT, COMPRESSOR/CLUTCH ASSEMBLY & REPAIR PARTS			
2-16	55008	DASHBOARD EQUIPMENTS	2 - J14	6152A	EVAPORATOR PACKAGE			
		(CONVERTIBLE)	2 - K14	6200	LIFT GATE			
2-K6	5520	METER HOOD						

5540A-1 METER COMPONENTS (COUPE) (ANTI-LOCK BRAKE SYSTEM)

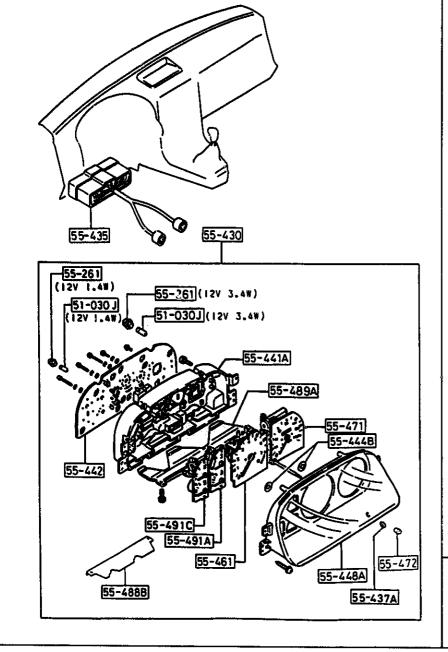


ITEM NO.	D-CODE	DESCRIPTION	PART NO.	QTY	MODEL/DESCRIPTION	REMARKS
	51 0301	BULB	0000-11-0074	1	12V 1.4W FOR WARNING	
			0000-11-0194	9	12V 3.4W	
	55 261	SOCKET	8548-55-261	1	12V 1.4W BLACK	
			1316-55-261	9	12V 3.4W	-7107
			8545-55-261	9	12V 3.4W	7107-
	55 430	METER SET	FB56-55-430B	1	MILE/KM A/T, W/O TURBO	
			FB02-55-430B	1	MILE/KM M/T, W/O TURBO	
			FB60-55-430	1	MILE/KM M/T, TURBO	
	55 435	CORD, METER SET	FB01-55-435A	1	M/T, W/O TURBO	
:	•		FB44-55-435	1	A/T, W/O TURBO M/T, TURBO	
	55 437A	GROMMET, KNOB-METER SET	FB01-55-437	1		7601-
	55 441A	CASE, METER	FB01-55-441	1		
	55 442	PLATE NO. 1, PRINT	FB02-55-442	1	MILE/KM M/T, W/O TURBO	
			FB56-55-442	1	MILE/IM A/T, W/O TURBO M/T, TURBO	-6714
			FB58-55-442	1	MILE/KM A/T, W/O TURBO	6714-
	55 444B	LENS, WARNING	FB01-55-444	2		
	55 448A	LENS, FRONT	FB01-55-447A	1	MILE/KM	
	55 451E	METER, BOOST & OIL	FB44-55-451	1	MILE/KM TURBO	
	55 461	TACHOMETER	FB02-55-461	1	MILE/KM M/T, W/O TURBO M/T, TURBO	
	55 471	SPEEDOMETER	FB01-55-471A	1	MILE/KM W/O TURBO	
			FB44-55-471A	1	MILE/KM TURBO	
				1	USA. (MILE/KM) (TUR8O)	:
ŀ	55 472	KNOB, TRIPMETER	1907-75-102A	1		
}	55 488B	SHADOW, LIGHT GUIDE	FB01-55-488	1		
ļ .	55 489A	PLATE, LIGHT GUIDE-METER	FB01-55-489	1		
	55 491A	METER, FUEL & THERMO	FB01-55-481	1	M/T, W/O TURBO	
			FB56-55-481	1	A/T, W/O TURBO M/T, TURBO	
	55 491C	METER, OIL & VOLTAGE	FB01-55-491	1	MILE/KM M/T, W/O TURBO A/T, W/O TURBO	6901-

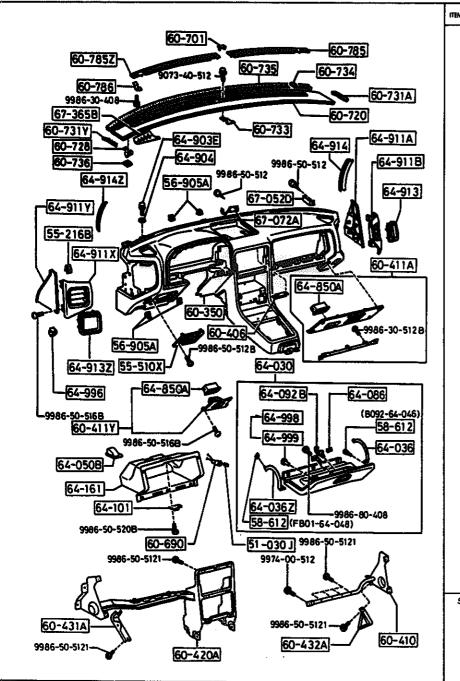
6714 FC33* -503142 6901 FC33* -512255 7107 FC33* -528767 7601 FC33* -550168



5540B-1 METER COMPONENTS (CONVERTIBLE)

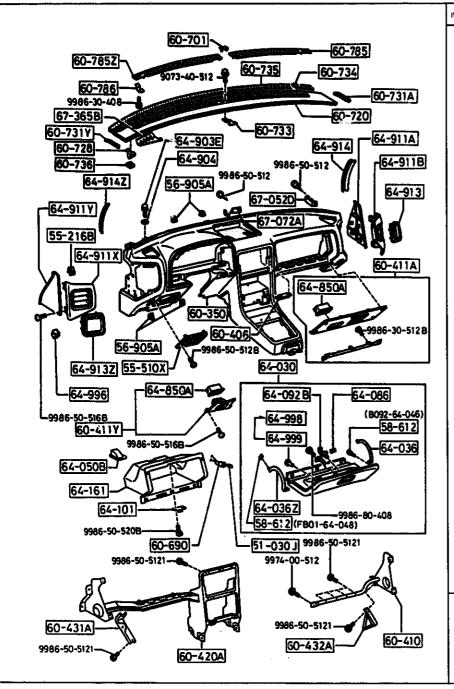


		<u> </u>		<u> </u>	r	
ITEM NO.	D-CODE	DESCRIPTION	PART NO.	QTY	MODEL/DESCRIPTION	RMARKS
	51 0301	BULB	0000-11-0074	1	12V 1.4W FOR WARNING	
			0000-11-0194	9	12V 3.4W	
	55 261	SOCKET	8545-55-261	9	12V 3.4W	
			8548-55-261		12V 1.4W BLACK	
	55 430	METER SET	F802-55-430B	۱ ا	MILE/KM	
	55 435	CORD, METER SET	FB01-55-435A	1		
	55 437A	GROMMET, KNOB-METER SET	FB01-55-437	1		
	55 441A	CASE, METER	FB01-55-441	1		
	55 442	PEATE NO. 1, PRINT	FB02-55-442	1	MILE/KM	
	55 444B	LENS, WARNING	FB01-55-444	2		
	55 448A	LENS, FRONT	FB01-55-447A	1	MILE/KM	
	55 461	TACHOMETER	FB02-55-451	1	MILE/KM	
	55 471	SPEEDOMETER	FB01-55-471A	1	MILE/KM	
	55 472	KNOB, TRIPMETER	1907-75-102A	1		
į	55 488B	SHADOW, LIGHT GUIDE	FB01-55-488	1		
	55 489A	PLATE, LIGHT GUIDE-METER	FB01-55-489	1		
	55 491A	METER, FUEL & THERMO	FB01-55-481	1		
	55 491C	METER, OIL & VOLTAGE	FB01-55-491	1	MILE/KM	
]			
			,			
i						
						•
						1
						1
			<u>. </u>			L



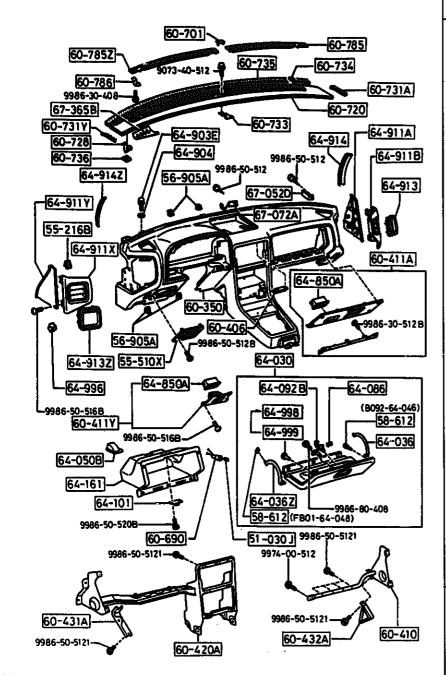
EM NO.	D-CO08	DESCRIPTION	PART NO.	QTY	MODEL/DESCRIPTION	REMARKS
	51 0301	BULB	0000-11-0194	1	12V 3.4W	
	55 216B	SPRING, CENTER PANEL	8092-55-257	4		
	55 510X	GRILLE (L), SPEAKER	FB01-60-821	1		
		DARK GRAY	07			
		₽€D	10			
		BLUE	48	ĺ		
	56 905A	NUT, SPRING	8092-60-408	24		
	58 612	CUSHION, RUBBER	B092-64-046	2		
			FB01-64-048	2		
	60 350	PAD, CRUSH	FBC 1-60-350E	1	W/O VENT.	
	60 406	BRACKET, CENTER PANEL	FB01-55-216A	1		
	60 410	FRAME, INSTRUMENT PANEL	FB01-60-520B	1	COUPE	
	60 411A	PANEL (R), LOWER	F801-64-250B	1		
		DARK GRAY	07	J		
		RED	10]		
		BLUE	48	-		
	60 411Y	PANEL (L), LOWER	FB01-64-270A	1		
		DARK GRAY	07			
		RED	10]		
		BLUE	48			
	60 420A	FRAME, INSTRUMENT	F867-60-420C	1	CONV.	
			F801-60-420G	1	COUPE	
	60 431A	BRACKET NO. 1	FB01-60-634	2		-5C01
			F801-60-634A	2		5C01-
	60 432A	BRACKET NO. 2	F801-60-635	1		
	60 690	SWITCH, GLOVE TRAY	FA54-66-540	1		
	60 701	CAP, GARNISH	F801-64-905	1		:
		DARK GRAY	07			
		RED	10	-		
		BLUE	48			
i	60 720	GARNISH, UPPER	FB01-60-720A	1		
		DARK GRAY	07			
		RED	10			
		BLUE	48			
	60 728	CLIP, GARNISH-INSTRUMENT	F801-60-728A	6		
	60 731A	COVER (R), GARNISH-INSTRUMENT	F801-60-731A	1		
		DARK GRAY	07			
		RED	10			
		BLUE	48			
	60 731Y	COVER (L), GARNISH-INSTRUMENT	F801-60-732A	1		

5C01 FC33* -118628



M NO.	D-CODE	DESCRIPTION	PART NO.	QTY	MODEL/DESCRIPTION	REMARKS
	60 731Y (CONT'D)	DARK GRAY	07			
		RED	10			
		BLUE	48			
	60 733	BRACKET, GARNISH-INSTRUMENT	FB01-60-733	1		
	60 734	PAD NO. 1, GARNISH-UPPER	FB01-60-734A	4		
	60 735	PAD NO. 2, GARNISH-UPPER	FB01-60-735	1 .		
	60 736	RUBBER, CUSHION-GARNISH	FB01-60-736	6		7101-
	60 785	GRILLE (R), DEFROSTER NOZZLE	fB01-60-785A	1		
		DARK GRAY	07			
		RED	10			
		BLUE	48			
	60 785Z	GRILLE (L), DEFROSTER NOZZLE	fB01-60-795A	1		
		DARK GRAY	07			
		RED	10			
		BLUE	48			
	60 786	CLIP, DEFROSTER GRILLE	FB01-60-786A	4		
	64 030	LID, GLOVE POCKET	FB01-64-030	1		
		DARK GRAY	07			
		RED	10			
		BLUE	48			
	64 036	STOPPER (R), GLOVE LID	FB01-64-043	1		
	64 036Z	STOPPER (L), GLOVE LID	FB01-64-044	1		
	64 050B	BOX, BULB	H043-64-050	1		
	64 086	SPRING, GLOVE LID	FA54-64-044	1		
	64 0928	HOOK, GLOVE LID	FB01-64-045	1		
	64 101	STRIKER	FB01-64-101	1		
	64 161	TRAY, GLOVE LID	FB01-64-161A	1	STD., SE	
			FB02-64-161A	1	GXL, TURBO	
	64 850A	LOUVER, LAP-LOWER PAN	FB01-64-850	2		
		DARK GRAY	07			
		RED	10			
		BLUE	48			
	64 903E	BOLT	BE32-64-903	2		
	64 904	WASHER, RUBBER	BE32-64-904	2		
	64 911A	COVER (R), SIDE	FB01-64-912	1		
	!	DARK GRAY	07	ĺ		
	}	RED	10			
		BLUE	48			
	64 9118	PANEL (R), SIDE-CRUSH PAD	FB01-64-911A	1		
		DARK GRAY	07			
		<u> </u>				

7101 FC33* -528625

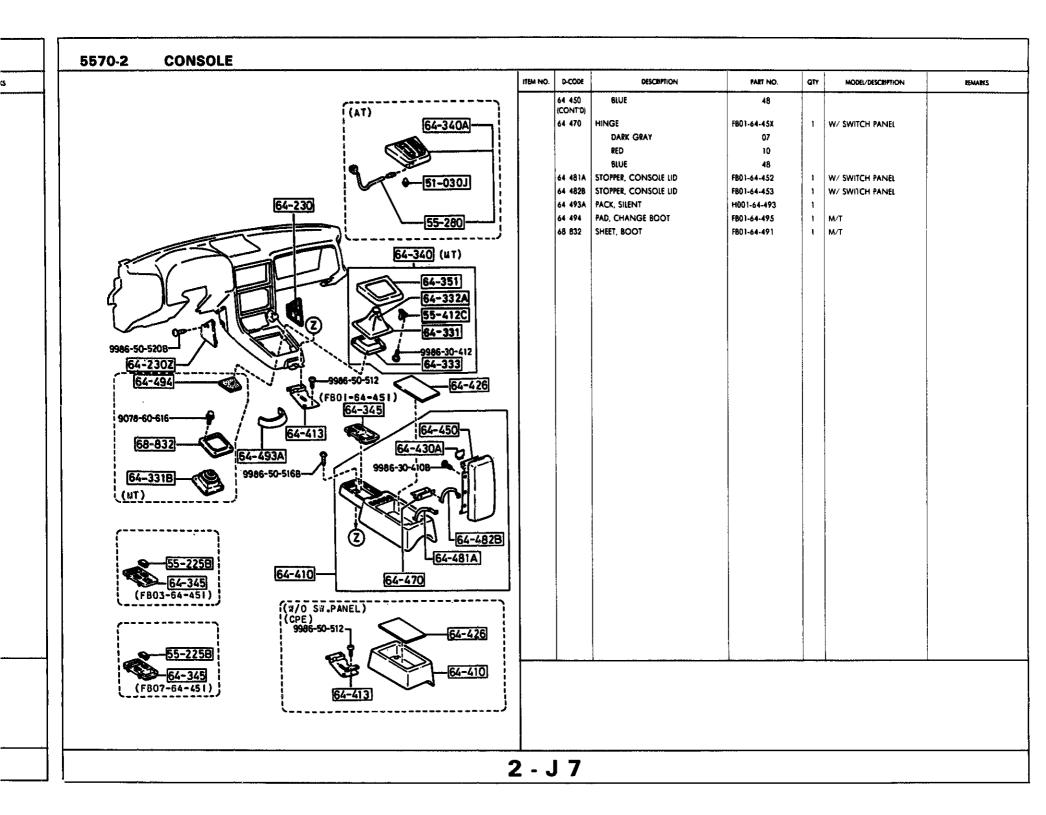


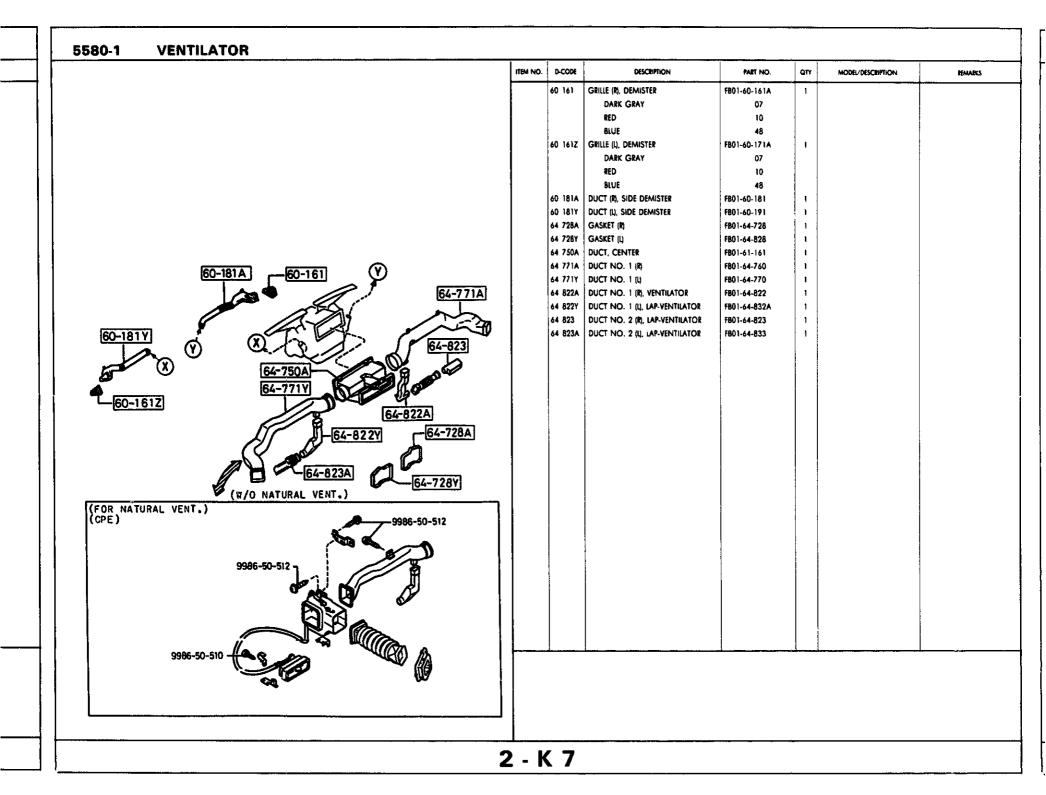
ITEM NO.	D-CODE	DESCRIPTION	PART NO.	QfY	MODEL/DESCRIPTION	REMARKS
	64 911B	RED	10			
	(CONT'D)	BLUE	48			
	64 911X	PANEL (L), SIDE-CRUSH PAD	FB01-64-921A	1		
	" " " " " " " " " " " " " " " " " " "	DARK GRAY	07	1'1		
		RED	10			
		BLUE	48			
	64 911Y	COVER (L), SIDE	FB01-64-922	1		
	1	DARK GRAY	07			
	,	RED	10			
		BLUE	48			
	64 913	RUBBER (R), SEAL-SIDE PANEL	FB01-64-913	11		
	64 913Z	RUBBER (L), SEAL-SIDE PANEL	FB01-64-923	11		
	64 914	COVER (R), SIDE NO. 2	FB01-64-914	1 1		
		DARK GRAY	07			
		RED	10			
		BLUE	48			
	64 914Z	COVER (L), SIDE NO. 2	FB01-64-924	1		
		DARK GRAY	07			
	ļ	RED	10			
		BLUE	48			
	64 996	NUT, EXPANSION	H043-64-996A	13		
	64 998	SCREW, GLOVE LID	H199-64-998	10		SA01-
	64 999	SCREW, GLOVE LID	H199-64-999	10		-5A01
	67 052D	CLIP	B545-67-052	2		
	67 072A	CUP	GC77-67-072	2		
	67 365B	COVER, SEAL	FB34-67-365	1 1		
	ļ					
	1					
	İ					
				1		
	1	<u> </u>				<u> </u>
5A01	FC33*	-107570				

5A01 FC33* -107570

(FB07-64-451)

64-413





SECTION INDEX -- BODY

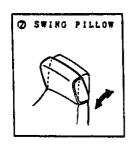
PARTING OCHRON	907.140.	SCION HINE	STANDAG SCARCIN	SECT. NO.	SICTION HAVE	STATING LOCATION	SECT. NO.	SECTION HAVE
- C 3	0900A		2 - L 6	5530	SPEEDOMETER CABLE	2 - LT4	6230	LIFT GATE MECHANISMS
· E 3	5000	FRONT BUMPER	2 - M 6	5540	METER COMPONENTS			(COUPE)
- F 3	5005	RADIATOR GRILLE			(COUPE) (W/O ANTI-LOCK BRAKE SYSTEM)	2 - N14	6300A	WINDOW GLASSES
. G 3	5010A	REAR BUMPER	2 - C 7	5540A	METER COMPONENTS (COUPE) (ANTI-LOCK BRAKE SYSTEM)	2 - C15	6330	SUNROOF (COUPE)
• н з	5030A	WINDOW MOULDINGS	2 - E 7	5540B	METER COMPONENTS	2 - E15	6330A	SOFT TOP
-13	5040A	BODY MOULDINGS	2 - F 7	5560	(CONVERTIBLE) DASHBOARD & RELATED PARTS	2 - G15	66008	(CONVERTIBLE) SWITCHES & RELAYS (ENGINE)
٠ ١ ٦	5060A	SIDE PROTECTORS	2-17	5570	CONSOLE		*****	(W/O TURBO)
· K 3	5100	HEAD LAMPS	2 - K 7	5580	VENTILATOR	2 - J15	6600BA	SWITCHES & RELAYS (ENGINE) (TURBO)
- L 3	5103	HEAD LAMP RETRACTORS				2 - M15	6610	DASHBOARD SWITCHES (MANUAL OPERATING)
- M 3	5105		2 - C 8	5700A	FRONT SEATS	2 - N15	6611	COMBINATION SWITCH
- C 4	5110A	REAR COMBINATION LAMPS			(COUPE)	2 - C16	6612	CLUSTER SWITCH
- E 4	5120	LICENSE LAMPS				2 - D16	6615	POWER WINDOW SWITCHES
· F 4	5125	INTERIOR LAMPS	2 - C 9	5700AA	FRONT SEATS (COUPE) (LEATHER)	2 - E16	6620	DOOR SWITCH
- G 4	5130		2 - C10	5700AB		2 - F16	6630	RELAYS & CPU (BODY)
- H 4	5170	ORNAMENTS			(CONVERTIBLE) (CLOTH)	2 - G16	6635	HORNS
-14	5180		2 - F10	5700AC	FRONT SEATS (CONVERTIBLE) (LEATHER)	2 - H16	6640	AUTO CRUISE CONTROL SYSTEM
- K 4	5230		2 - J10	5750A	REAR SEATS	2 - 116	6680	AUDIO SYSTEMS (RADIO & TAPE DECK)
-14	5260	TRUNK LID (CONVERTIBLE)			(CLOTH)			
- M 4	5310	BODY PANELS (FRONT) (COUPE)	2 - C11	5750AA	REAR SEATS (LEATHER)			
- N 4	53 10A	BODY PANELS (FRONT) (CONVERTIBLE)	2 - H11	5790A	SEAT BELTS			
2 - C 5	5320	BODY PANELS (FENDER & WHEEL APRON) (COUPE)	2 - J11	5800A	FRONT DOORS (COUPE)			
- D 5	5320B	BODY PANELS (FENDER & WHEEL APRON) (CONVERTIBLE)	2 - K11	5800AA	FRONT DOORS (CONVERTIBLE)			
? - E \$	5330	BODY PANELS (DASH & COWL PANEL)	2 - C12	5830A	FRONT DOOR MECHANISMS (COUPE)			
2 - f S	5340A	BODY PANELS (SIDE) (COUPE)	2 - H12	5830AA				
- H 5	5340AA	BODY PANELS (SIDE) (CONVERTIBLE)	2 - C13	5840A	FRONT DOOR TRIMS & RELATED PARTS			
? - K 5	5360A	BODY PANELS (ROOF) (COUPE)	2 - K13	5840AB	FRONT DOOR TRIMS & RELATED PARTS (CONVERTIBLE)			
2-15	5370	BODY PANELS (FLOOR) (COUPE)	2 - N13	6100	HEATER			
2 - M 5	5370A	BODY PANELS (FLOGR) (CONVERTIBLE)	2 - C14	6110	HEATER UNIT COMPONENTS			
2 - C 6	5390	FLOOR ATTACHMENTS	2 - D14	6115	HEATER CONTROLS COMPONENTS			
		(COUPE)	2 - E14	6120	HEATER BLOWER COMPONENTS			
2 - € 6	5390A	FLOOR ATTACHMENTS (CONVERTIBLE)	2 - F14	6130	AIR CONDITIONER (W/O AIR CONDITIONER)			
2 - G 6	5500	DASHBOARD EQUIPMENTS [COUPE] (W/O ANTI-LOCK BRAKE SYSTEM)	2 - G14	6132A	CONDENSER PACKAGE			
2 - 1 6	5500A	DASHBOARD EQUIPMENTS (COUPE) (ANTI-LOCK BRAKE SYSTEM)	2 - 114	6142A	COMPRESSOR MOUNTING KIT, COMPRESSOR/CLUTCH ASSEMBLY & REPAIR PARTS			
5-16	5500B	DASHBOARD EQUIPMENTS	2 - J14	6152A	EVAPORATOR PACKAGE			
		(CONVERTIBLE)	2 - K14	6200	LIFT GATE			
2 - K 6	5520	METER HOOD						

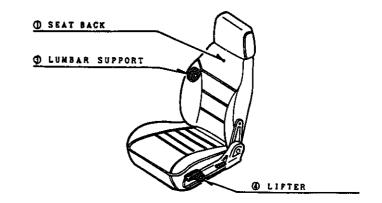
(THIS ILLUSTRATION CONSISTS OF 4 PAGES)

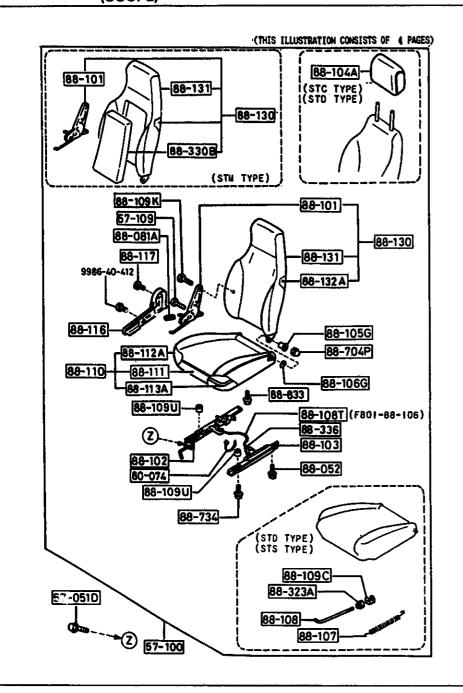
(THIS ILLUSTRATION CONSISTS OF 4 PAGES)

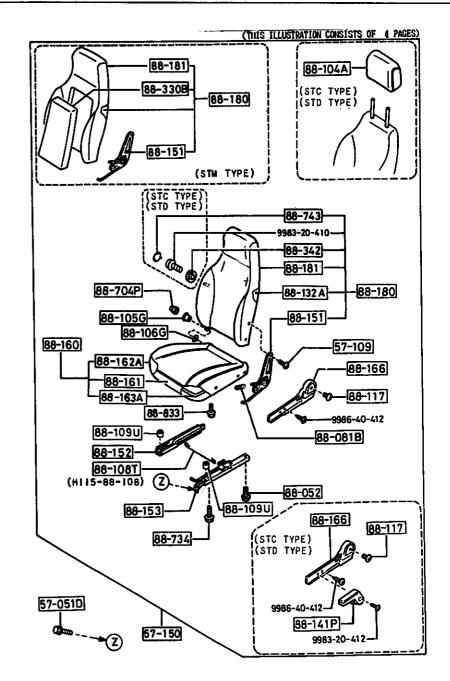
	SEAT TYPE	STB STD-2-SEAT USA-SE-2-SEAT '87-SPORT-PKG CAN-GX-2-SEAT				
SPECIFICATIO	GRADE					
		(CLOTH'A')	(CLOTH'A')			
SEAT	TRIM	((-7701)) (-7701)	(7701-)			
	,					
D SEAT BACK	HI GH	×	×			
- 35M1 BACK	LOW	_	-			
2 SHING PILL)e	-	-			
DRIVER'S SEAT	SLUMBER SUPPORT	_	-			
DE14ER 2 2EV!	OLIFTER	_	-			
3 REAR SEAT		_	_			

STC	STD	s	T S	STM
GXL-2-SEAT	GXL-4-SEAT	STD-	4-SEAT E-4-SEAT	SPORT-PKG TURBO USA-GTU
(CLOTH'B')	(CLOTH'B')	(CLOTH'A')	(CLOTH'A')	(CLOTH "C")
		(Gnot)	5 (7701 -) (25)	
		×	. ×	×
×	×	-	-	
×	×	-	_	_
×	×		_	-
×	×			_
	×	×	×	









5700A-3	FRONT SEATS (COUPE)							
		ITEM NO.	D-CODE	DESCRIPTION	PART NO.	QTY	MODEL/DESCRIPTION	REMARKS
			57 051D		UB40-57-05X	8		
		İ	57 100	SÉAT (R), FRÓNT	FB44-57-100A	1	SPT, TURBO STM TYPE	
				GRAY/DARK GRAY	07		SIM ITTE	
				RED	10		·	
				BLUE	48			
		1			FB02-57-100B	1	STD, SE, SPT. STB TYPE	
				DARK GRAY/GRAY	07			
				RED	10			
				BLUE	48			
					FB03-57-100B	1	GXL, 2-SEATER STC TYPE	
		ļ		DARK GRAY/GRAY	07		3.0 1116	
				RED	10			
				BLUE	48			
					FB04-57-100B	ו	GXL, 2 2 STD TYPE	
				DARK GRAY/GRAY	07		SID ITEE	
				RED	10			
				BLUE	48			
					FB08-57-100B	1	SE, 22 STS TYPE	
				DARK GRAY/GRAY	07	1	313 1112	
	SEE ILLUSTRATION/S AT FRAME 2 - C 8			RED	10	1		
				BLUE	48			
			57 109	SCREW, KNUCKLE	0259-57-109	4		
			57 150	SEAT (I), FRONT	FB44-57-150A	1	SPT, TURBO STM TYPE	
				GRAY/DARK GRAY	07			
				RED	10			
				BLUE	48			
					FB02-57-150B	יו	STD, SE, SPT STB, STS TYPE	
		1		DARK GRAY/GRAY	07			
				RED	10			
				BLUE	48			
		1			F803-57-150B	'	GXL STC, STD TYPE	
				DARK GRAY/GRAY	07		"	
				RED	10			
		1		BLUE	48			
			88 052	BOLT	8093-88-818	2	GXL STC, STD TYPE	
			. 1	l	L	<u>.i</u>		
		2 - E	8					

	(COUPE)	ITEM NO.	D-CODE	DESCRIPTION	PART NO.	QTY	MODEL/DESCRIPTION	REMARKS
			88 052			+	STD, SE, STP, TURBO	
			(CONT.D)		ŀ			
			88 081A	KNOB (R), KNUCKLE	6001-68-081	1	STB, STM, STS TYPE	
				DARK GRAY	09	'		
				RED	10			
				BLUE	48			
		ŀ	88 0818	KNOB (L), KNUCKLE	8001-88-091	1		
				DARK GRAY	09			
				RED	10			
				BLUE	48		ļ	
			88 101	KNUCKLE (R), RECLINING	8F80-88-101	1	'87 SPT, SE 2-SEAT, GXL 2-SEAT STB, STC TYPE	
					8F82-88-101	1	SE 2 2, GXL 22 STD, STS TYPE	
			1		FB01-88-101	۱ ا	SPT. PKG., TURBO STM TYPE	
			88 102	ADJUSTER, NO. 1	FB01-88-102B	1	'87 SPT, SE 2-SEAT, GXL 2-SEAT STB, STC TYPE	
					FB04-88-102B	1	GXL 22, SE 22 STD, STS TYPE	
		1	88 103	ADJUSTER, NO. 2	FB01-88-103B	1		
			88 104A	RESTRAINT, HEAD	FB03-88-140	2	GXL STC, STD TYPE	
	SEE ILLUSTRATION/S AT FRAME 2 - C 8			DARK GRAY/GRAY	07			
		İ		RED	10			
		İ		BLUE	48			
				BUSHING, HINGE WASHER, HINGE	FB01-88-107 FB01-88-105	2 2		
			88 107	SPRING, RETURN	F032-88-107	1	SE 22, GXL 22 STD, STS TYPE	
			88 108	ROD	FB04-88-109	1	SE 22, GXL 22 STD, STS TYPE	
					FB44-88-109	4	SPT. PKG., TURBO STM TYPE	
			88 108T	WIRE, RELEASE	FB01-88-106	ו		
					H115-88-108	1		
			88 109C	STOPPER	8643-88-109	1	SE 22, GXL 22 STD, STS TYPE	
				SCREW, KNUCKLE	B095-88-109	4		
			88 110	CUSHION (R), FRONT SEAT	FB44-88-110	1	SPT. PKG., TURBO STM TYPE	
			1	GRAY	07		ļ	

		ITEM NO.	D-C008	DESCRIPTION	PART NO.	QTY	MODEL/DESCRIPTION	REMARKS
			88 110 (CONT'D)	RED	10			
				BLUE	48			
					FB02-88-110A	1	SE	
		ļ					STB, STS TYPE	
		1		DARK GRAY/GRAY	07			
				RED	10			
		1		BLUE	48			
					FB03-88-110A	ו ו	GXL STC, STD TYPE	
				DARK GRAY/GRAY	07			
				RED	10			
]	BLUE	48			
			88 111	TRIM (R), SEAT CUSHION	FB03-88-111	1	GXL STC, STD TYPE	
		İ		DARK GRAY/GRAY	07			
				RED	10			
			:	BLUE	48			
		1			FB44-88-111	1	SPT. PKG., TURBO STM TYPE	
				GRAY	07			
				RED	10			
				BLUE	48			
					FB02-88-111	1	SE STB, STS TYPE	
	SEE ILLUSTRATION/S AT FRAME 2 - C 8			DARK GRAY/GRAY	07			
		i		RED	10			
				BLUE	48			
			88 116	COVER (R), KNUCKLE	F044-88-127A	1		
			İ	DARK GRAY	07			
		ĺ		RED	10			
			00 117	BLUE	48]	
			1	SCREW, KNUCKLE BACK (R), FRONT SEAT	1243-88-117 F803-88-130	2	GXL 2-SEAT	
			00 130	BACK (K), PROINT SEAT	1003-00-130	'	STC TYPE	
				DARK GRAY/GRAY	07			
		ļ		RED	10			
		1		BLUE	48			
					FB04-88-130	ו	GXL, 2 2 STD TYPE	
			ļ	DARK GRAY/GRAY	07		3.3 1112	
		ı	Ì	RED	10			
		I	1					

5700A-6	FRONT SEATS (COUPE)							
·		ITEM NO.	D-CODE	DESCRIPTION	PART NO.	QTY	MODEL/DESCRIPTION	REMARKS
			88 130		FB44-88-130	1	SPT. PKG., TURBO	•
			(CONT'D)				STM TYPE	
				GRAY	07			
				RED	10			
				BLUE	48	١.		
					F802-88-130	ן י	'87 SPT, SE 2-SEAT STB TYPE	
			:	DARK GRAY/GRAY	07			
			}	RED	10			
				BLUE	48			
					F808-88-130	1	SE 22 STS TYPE	
				DARK GRAY	07			
				RED	10			
				BLUE	48			
			88 131	TRIM (R), SEAT BACK	FB03-88-131	1	GXL STC, STD TYPE	
				DARK GRAY/GRAY	07			
				RED	10			
				BLUE	48	١.		
					FB44-68-131	1	SPT, TURBO STM TYPE	
				GRAY	07			
	SEE ILLUSTRATION/S AT FRAME 2 - C 8			RED	10			
				BLUE	48	Ì		
					FB02-88-131	1	SE STB, STS TYPE	
		İ		DARK GRAY/GRAY	07			
				RED	10			
				BLUE	48			
			88 141P	LEVER, LIFTER	FA58-88-831	1	GXL STC, STD TYPE	
				DARK GRAY	07			
				RED	10			
				BLUE	48	١.		
			88 151	KNUCKLE (L), RECLINING	BF80-88-151	'	STD, SE, SPT, GXL STB, STC, STD, STS	
					FB01-88-151	1	SPT. PKG., TURBO STM TYPE	
			88 152	ADJUSTER, NO. 3	FB01-88-152B	1		
				ADJUSTER, NO. 4	FB01-88-153B	1		
			88 160	CUSHION (L), FRONT SEAT	FB44-88-160	1	SPT. PKG., TURBO STM TYPE	
					4,	•		
		2 - F	1 0					<u></u>

REN NO. DOCKER	5700A-7	FRONT SEATS (COUPE)							
CONTS ED 10 46 46 46 46 46 46 46 4			ITEM NO.	D-CODE	DESCRIPTION	PART NO.	QTY	MODEL/DESCRIPTION	REMARKS
RD BUE 48 BUE 58					GRAY	07			
BULE 48 B 1402-86-140A 1 510, 515 517 516, 515 1776 516, 5				CONT	BED	10			
DARK GRAY/GRAY ERD BILLE DARK GRAY/GRAY ERD BILLE BILLE BILLE DARK GRAY/GRAY ERD BILLE BILLE DARK GRAY/GRAY ERD BILLE BILLE DARK GRAY/GRAY ERD BILLE GRAY ERD BILLE GRAY ERD BILLE GRAY ERD BILLE GRAY ERD BILLE GRAY ERD BILLE GRAY ERD BILLE AS BILLE GRAY ERD BILLE GRAY ERD BILLE GRAY ERD BILLE DARK GRAY/GRAY ERD BILLE AS BILLE DARK GRAY/GRAY ERD BILLE BILLE BILLE GRAY ERD BILLE									
RED 10 48 10 5TC STD TYPE 10 5TC							1	STD, SE, SPT STB, STS TYPE	
BULE 48 FR03-88-160A 1 GZI STC. STD TYPE BBUE 48 FR03-88-161 0 GZI STC. STD TYPE BBUE 48 FR03-88-161 1 GZI STC. STD TYPE BBUE 48 FR03-88-161 1 GZI STC. STD TYPE BBUE 48 FR03-88-161 1 GZI STC. STD TYPE BBUE 48 FR03-88-161 1 STC. STD TYPE BBUE 48 FR03-88-161 1 STC. STD TYPE BBUE 48 FR03-88-161 1 STC. STD TYPE BBUE 48 FR03-88-161 1 STC. STD TYPE BBUE 48 FR03-88-161 1 STC. STD TYPE BBUE 48 FR03-88-161 1 STC. STD TYPE BBUE 48 FR03-88-161 1 STC. STD TYPE BBUE 48 FR03-88-17A 1 GZI STC. STD TYPE BBUE 48 FR03-88-17A 1 GZI STC. STD TYPE BBUE 48 FR03-88-17A 1 GZI STC. STD TYPE BBUE 48 FR03-88-17A 1 GZI STC. STD TYPE BBUE 48 FR03-88-17A 1 GZI STC. STD TYPE BBUE 48 FR03-88-17A 1 GZI STC. STD TYPE BBUE 48 FR03-88-17A 1 GZI STC. STD TYPE BBUE 48 FR03-88-17A 1 GZI STC. STD TYPE BBUE 48 FR03-88-17A 1 GZI STC. STD TYPE BBUE 48 FR03-88-17A 1 GZI STC. STD TYPE BBUE 48 FR03-88-17A 1 GZI STC. STD TYPE BBUE 48 FR03-88-17A 1 GZI STC. STD TYPE BBUE 48 FR03-88-17A 1 GZI STC. STD TYPE BBUE 48 FR03-88-17A 1 GZI STC. STD TYPE BBUE 48 FR03-88-17A 1 GZI STC. STD TYPE BBUE 48 FR03-88-17A 1 GZI STC. STD TYPE BBUE 48 FR03-88-17A 1 GZI STC. STD TYPE BBUE 48 FR03-88-17A 1 GZI STC. STD TYPE BBUE 48 FR03-88-17A 1 GZI STC. STD TYPE BBUE 48 FR03-88-161 1 G					DARK GRAY/GRAY	07			
DARK GRAY/GRAY 07 10 10 10 10 10 10 10						10	ŀ		
DARK GRAY/GRAY RED BULE BEB 146 BEB					BLUE				
RED 10 8U 10							1	GXL STC, STD TYPE	
BILLE 88 141 TRIM BL. SEAT CUSHION DARK GRAY/GRAY RED BLUE GRAY RED DARK GRAY/GRAY RED DARK GRAY/GRAY RED BLUE DARK GRAY/GRAY RED BLUE BLUE BLUE A8 BASE ILLUSTRATION/S AT FRAME 2 - C 8 BASE ILLUSTRATION GRAY RED DARK GRAY/GRAY RED DARK GRAY/GRAY RED DARK GRAY BASE GRAY/GRAY RED DARK GRAY BASE GRAY GRAY BASE GRAY GRAY BASE GRAY BASE GRAY/GRAY BASE GRAY BASE GRAY/GRAY BASE GRAY BASE GRAY/GRAY BASE GRAY BASE GRAY/GRAY BASE GRAY BASE GRAY BASE GRAY BASE GRAY/GRAY BASE GRAY BASE GRAY BASE GRAY BASE GRAY BASE GRAY BASE GRAY BASE GRAY BASE GRAY BASE GRAY BASE GRAY BASE GRAY									
BB 161 TRIM ILL SEAT CUSHION									
DARK GRAY/GRAY PRED 10 BULE 48 FR84-8B-141 1 STI, PKG, TURBO STM. TYPE GRAY 07 RED 10 BULE 48 FR80-8B-141 1 STI, SKS, STI STR BULE 48 FR80-8B-141 1 STI, SKS, STI STR STS, STS TYPE DARK GRAY/GRAY 07 RED 10 BULE 48 R8 166 COVER III, KNUCKLE FR803-8B-177A 1 STIC, STD TYPE DARK GRAY 07 RED 10 BULE 48 RD 10 BULE 48 FR84-8B-177A 1 STIC, STD TYPE DARK GRAY 07 RED 10 BULE 48 FR84-8B-177A 1 STIC, STD TYPE DARK GRAY 07 RED 10 BULE 48 R0 10 BULE 48 FR84-8B-177A 1 STIC, STD TYPE DARK GRAY 07 RED 10 BULE 48 R0 10 BULE 48 BACK III, FRONT SEAT FR803-8B-180 1 STIC, STD TYPE DARK GRAY/GRAY 07 RED 10 BULE 48 BACK III, FRONT SEAT FR803-8B-180 1 STIC, STD TYPE DARK GRAY/GRAY 07 RED 10 BULE 48 BACK III, FRONT SEAT FR803-8B-180 1 STIC, STD TYPE DARK GRAY/GRAY 07 RED 10				98 141		1	,	CAI	
RED 8IUE 48 10 10 8IUE 7684-88-161 1 SFT. PKG., TUBBO STM TYPE 77 PKG. TUBBO STM TYPE 77 PKG. TUBBO STM TYPE 78 PK				30 101				STC, STD TYPE	
BULE 48 F844-88-161 1 STT. FKG., TURBO STM. TYPE									
GRAY 07 BED 10 BIUE 48 FB02-88-161 1 STD. SE. SPT. STD. SE. SPT. STD. SE. SPT. STD. SE. SPT. STD. STD. STD. SE. SPT. STD. STD. STD. STD. STD. STD. STD. ST			i						
RED 6IUE 48 7802-88-161 1 5TD, SE, SPT 5TB, STS TYPE DARK GRAY/GRAY 07 RED 10 BIUE 48 8 166 COVER (I), KNUCKLE F803-88-177A 1 STC, STD TYPE DARK GRAY 07 RED 10 BIUE 48 F044-88-177A 1 STC, STD TYPE DARK GRAY 07 RED 10 STB, STM, STS DARK GRAY 07 RED 10 STB, STM, STS DARK GRAY 07 RED 10 BIUE 48 F044-88-177A 1 STD, SE, SPT, TURBO STB, STM, STS DARK GRAY 07 RED 10 BIUE 48 8 8 8 80 BACK (I), FRONT SEAT F803-88-180 1 GXL STC, STD TYPE DARK GRAY/GRAY 07 RED 10 BIUE 48 8 10 GXL STC, STD TYPE DARK GRAY/GRAY 07 RED 10 GXL STC, STD TYPE							1		
SEE ILLUSTRATION/S AT FRAME 2 - C 8 SEE ILLUSTRATION/S AT FRAME 2 - C 8					GRAY	07			
DARK GRAY/GRAY DARK GRAY/GRAY DARK GRAY/GRAY DARK GRAY DARK GRAY DARK GRAY DARK GRAY DARK GRAY DARK GRAY O7 RED DARK GRAY O7 RED DARK GRAY O7 RED DARK GRAY O7 RED DARK GRAY O7 RED DARK GRAY O7 RED DARK GRAY O7 RED DARK GRAY O7 RED DARK GRAY O7 RED DARK GRAY O7 RED DARK GRAY O7 RED DARK GRAY O7 RED DARK GRAY O7 RED DARK GRAY O7 RED DARK GRAY O7 RED DARK GRAY/GRAY O7 DARK GRAY/GRAY O7 DARK GRAY/GRAY O7 DARK GRAY/					RED	10			
DARK GRAY/GRAY 07 RED 10 BIUE 48 STB, STS TYPE STB, STS TYPE STB, STS TYPE STB, STS TYPE STB, STS TYPE STB, STS TYPE STB, STS TYPE STB, STS TYPE STB, STS TYPE STB, STS TYPE STB, STS TYPE STB, STS TYPE STB, STS TYPE STB, STS TYPE STB, STS TYPE STB, STS TYPE STB, STS, STS TYPE STB, STS, STS, STD, STB, STS, STD, STB, STB, STB, STB, STB, STB, STB, STB					BLUE	48			
RED BIUE BIUE BIUE BRICE BROWNICKIE FB03-88-177A DARK GRAY RED DARK GRAY RED DARK GRAY F044-88-177A DARK GRAY RED DARK GRAY RED DARK GRAY RED DARK GRAY RED DARK GRAY RED DARK GRAY RED DARK GRAY RED DARK GRAY RED DARK GRAY RED DARK GRAY RED DARK GRAY RED DARK GRAY RED DARK GRAY/GRAY RED DARK GRAY		SEE ILLUSTRATION/S AT FRAME 2 - C 8				FB02-88-161	1		
BIUE 48 COVER (IL), KNUCKLE FB03-88-177A 1 STC, STD TYPE DARK GRAY 07 RED 10 BIUE 48 F044-88-177A 1 STD, SE, SPT, TURBO STB, STM, STS DARK GRAY 07 RED 10 BIUE 48 BIUE 48 F044-88-177A 1 STD, SE, SPT, TURBO STB, STM, STS DARK GRAY 07 RED 10 BIUE 48 BACK (IL, FRONT SEAT F803-88-180 1 STC, STD TYPE DARK GRAY/GRAY 07 RED 10 DARK GRAY/GRAY 07 RED 10									
B8 166 COVER (I), KNUCKLE						1			
DARK GRAY RED BLUE DARK GRAY RED DARK GRAY RED DARK GRAY RED BLUE BLUE BACK (I), FRONT SEAT DARK GRAY/GRAY RED DARK GRAY/GRAY RED DARK GRAY/GRAY DARK GRAY/GRAY RED DARK GRAY/GRAY DARK GRAY/GRAY RED DARK GRAY/GRAY RED DARK GRAY/GRAY RED STC, STD TYPE STC, STD TYPE STC, STD TYPE				l		1			
RED 10 48 7644-88-177A 1 5TD, SE, SPT, TURBO STB, STM, STS DARK GRAY 07 8ED 10 10 8BLUE 48 8 180 BACK (L), FRONT SEAT FB03-88-180 1 GXL STC, STD TYPE DARK GRAY/GRAY 07 RED 10 10 10 10 10 10 10 10 10 10 10 10 10				88 166			1	STC, STD TYPE	
BLUE 48 F044-88-177A 1 STD, SE, SPT, TURBO STB, STM, STS DARK GRAY 07 RED 10 BLUE 48 88 180 BACK (L), FRONT SEAT F803-88-180 1 GXL STC, STD TYPE DARK GRAY/GRAY 07 RED 10				ļ					
DARK GRAY 07 RED 10 BLUE 48 88 180 BACK (L), FRONT SEAT FB03-88-180 1 GXL STC, STD TYPE DARK GRAY/GRAY 07 RED 10						ì			
RED 10 48 48 48 8180 BACK (II), FRONT SEAT F803-88-180 1 GXL STC, STD TYPE DARK GRAY/GRAY 07 RED 10					BIOL	1	1	STD, SE, SPT, TURBO STB, STM, STS	
BLUE 48 88 180 BACK (L), FRONT SEAT F803-88-180 1 GXL STC, STD TYPE DARK GRAY/GRAY 07 RED 10			1		DARK GRAY	07			
88 180 BACK (L), FRONT SEAT F803-88-180 1 GXL STC, STD TYPE DARK GRAY/GRAY 07 RED 10					RED	10			
DARK GRAY/GRAY 07 RED 10			Į			1			
RED 10				88 180			1	GXL STC, STD TYPE	
						}			
BLUE 48									
					BLUE	48		<u> </u>	
			2 - 1	8					

	ITEM NO.	D-CODE	DESCRIPTION	PART NO.	QTY	MODEL/DESCRIPTION	REMAIKS
		68 180		FB44-88-180	1	SPT PKG., TURBO	
	•	(CONT'D)				STM TYPE	
			GRAY	07		3.00	
			RED	10			
			BLUE	48			
				FB02-88-180	1	STD, SPT, SE STB, STS TYPE	
			DARK GRAY/GRAY	07		319, 313 TIFE	
			RED	10			
			BLUE	48			
		88 181	TRIM (L), SEAT BACK	F803-88-181	1	GXL STC, STD TYPE	
			DARK GRAY/GRAY	07		SIC, SID THE	
			RED	10			
			BLUE	48			
				FB44-88-181	1	SPT., TURBO	
			GRAY	07	1	STM TYPE	
			RED	10			
			BLUE	48			
				F802-88-181	1	SE, STD, SPT. STB, STS TYPE	
			DARK GRAY/GRAY	07		318, 313 11PE	
			RED	10			
			BLUE	48			
SEE ILLUSTRATION/S AT FRAME 2 - C 8		88 257Q	PAD, SPACER	H001-88-257	ו	GXL 2 2, SE 22, STD, 22 STD, STS	
	:	88 323A	V-NUT	1243-88-323	'	GXL 22, SE 22, STD 22 STD, STS	
		88 336	RING, STOPPER	FA58-88-336	ı		
		88 342	DIAL, LUMBAR SUPPORT	F803-88-385	1	GXL STC, STD TYPE	
			GRAY	07			
			RED BLUE	10 48			
		88 704P	1	8092-88-519	2		
		88 734	BOLT	8092-88-818	2	GXL STC, STD TYPE	
	1				4	SE, SPT. STB, STS TYPE	
		88 743	COVER, DIAL	FB03-88-386	1	GXL STC, STD TYPE	

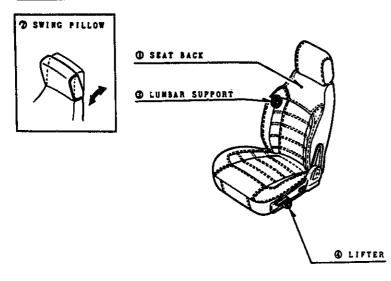
5700A-9	FRONT SEATS (COUPE)							
			88 743 (CONT'D)	DESCRIPTION GRAY RED BLUE BOIT, ADJUSTER-FRT. SEAT	PART NO. 07 10 48 F044-88-833	4	MODEL/DESCRIPTION SPT. PKG., TURBO STM TYPE	REMARKS
	SEE ILLUSTRATION/S AT FRAME 2 - C 8							
		2 - K	7 0					

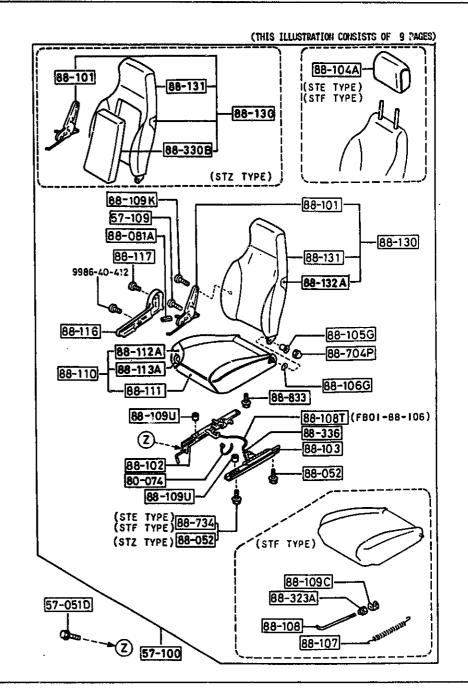
SECTION INDEX -- BODY

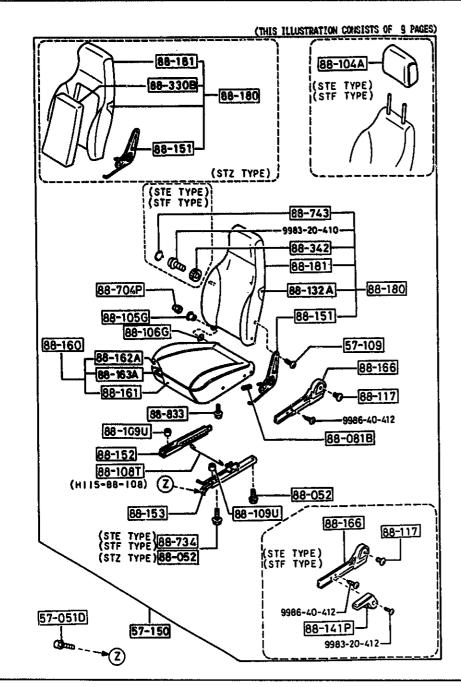
STANDAG LOCKRON	90(T. NO.	SCIÓN HAVE	STARING LOCATION	98 (7, HO.	SECTION NAME	STATING LOCATION	SECT. NO.	SECTION MAKE
1 · C 3	0900A	KEY SETS	2-16	5530	SPEEDOMETER CABLE	2 - L14	6230	LIFT GATE MECHANISMS
2 - E 3	5000	·	2 - M 6	5540	METER COMPONENTS (COUPE) (W/O ANTI-LOCK BRAKE SYSTEM)	2 - N14	6300A	(COUPE) WINDOW GLASSES
1-F3 2-G3	5005 5010A	RADIATOR GRILLE REAR BUMPER	2 · C 7	5540A	METER COMPONENTS (COUPE) (ANTI-LOCK BRAKE SYSTEM)	2 - C15	6330	SUNROOF (COUPE)
2-#3	5030A	WINDOW MOULDINGS	2 - E 7	5540B	METER COMPONENTS (CONVERTIBLE)	2 - E15	6330A	SOFT TOP [CONVERTIBLE]
2 - 13	5040A 5060A	BODY MOULDINGS SIDE PROTECTORS	2 - F 7	5560	DASHBOARD & RELATED PARTS	2 - G15	6600B	SWITCHES & RELAYS (ENGINE)
	1		2-17	5570	CONSOLE	2 116	6600BA	(W/O TURBO)
2 K 3	5100	HEAD LAMPS	2 - K 7	5580	VENTILATOR	2 - 115	OBUUDA	SWITCHES & RELAYS (ENGINE) (TURBO)
1 - 1 3	5103	HEAD LAMP RETRACTORS	2 - C B	5700A	FRONT SEATS	2 - M15	6610	DASHBOARD SWITCHES (MANUAL OPERATING)
- M 3	5105	FRONT COMBINATION LAMPS			(COUPE)	2 - N15	6611	COMBINATION SWITCH
C4	5110A	REAR COMBINATION LAMPS				2 - C16	6612	CLUSTER SWITCH
2 - E 4	5120	LICENSE LAMPS	2 - C 9	5700AA	FRONT SEATS (COUPE) (LEATHER)	2 - D16	6615	POWER WINDOW SWITCHES
- F 4	5125	INTERIOR LAMPS	,			2 - E16	6620	DOOR SWITCH
- G 4	5130	OVERHEAD CONSOLE (COUPE)	2 - C10	5700AB	FRONT SEATS	2 - F16	6630	RELAYS & CPU (BODY)
- H 4	5170	ORNAMENTS			(CONVERTIBLE) (CLOTH)	2 - G16	6635	HORNS
-14	5180	COWL & EXTRACTOR GILLES	2 - F10	5700AC	FRONT SEATS (CONVERTIBLE) (LEATHER)	2 - H16	6640	AUTO CRUISE CONTROL SYSTEM
- K 4	5230	HOOD	2 - 110	5750A	REAR SEATS	2 - 116	6680	AUDIO SYSTEMS (RADIO & TAPE DECK)
-14	5260	TRUNK LID (CONVERTIBLE)			(CLOTH)			
2 - M 4	5310	BODY PANELS (FRONT) (COUPE)	2 - C11	5750AA	REAR SEATS			
2 · N 4	5310A	BODY PANELS (FRONT) (CONVERTIBLE)	2 - H11	5790A	(LEATHER) SEAT BELTS			
- C 5	5320	BODY PANELS (FENDER & WHEEL APRON) (COUPE)	2 - J11	5800A	FRONT DOORS (COUPE)			
? - D 5	5320B	BODY PANELS (FENDER & WHEEL APRON) (CONVERTIBLE)	2 - K11	5800AA	FRONT DOORS {CONVERTIBLE}			
2 - E 5	5330	BODY PANELS (DASH & COWL PANEL)	2 - C12	5830A	FRONT DOOR MECHANISMS (COUPE)			
2 - F S	5340A	BODY PANELS (SIDE) (COUPE)	2 - H12	5830AA	FRONT DOOR MECHANISMS (CONVERTIBLE)			
2 - H 5	5340AA	BODY PANELS (SIDE) (CONVERTIBLE)	2 - C13	5840A	FRONT DOOR TRIMS & RELATED PARTS (COUPE)			
2 - K 5	5360A	BODY PANELS (ROOF) (COUPE)	2 - K13	5840AB	FRONT DOOR TRIMS & RELATED PARTS (CONVERTIBLE)			
2 - 1 5	5370	BODY PANELS (FLOOR)	2 - N13	6100	MEATER			
2 - M 5	5370A	BODY PANELS (FLOOR) (CONVERTIBLE)	2 - C14	6110	HEATER UNIT COMPONENTS			
2 - C 6	5390	FLOOR ATTACHMENTS	2 - 514	611š	HEATER CONTROLS COMPONENTS			
		(COUPE)	2 - E14	6120	HEATER BLOWER COMPONENTS			
2 - E 6	5390A	FLOOR ATTACHMENTS (CONVERTIBLE)	2 - F14	6130	AIR CONDITIONER (W/O AIR CONDITIONER)			
2 - G 6	5500	DASHBOARD EQUIPMENTS (COUPE) (W/O ANTI-LOCK BRAKE SYSTEM)	2 - G14	6132A	CONDENSER PACKAGE			
2-16	5500A	DASHBOARD EQUIPMENTS (COUPE) (ANTI-LOCK BRAKE SYSTEM)	2 - 114	6142A	COMPRESSOR MOUNTING KIT, COMPRESSOR/CLUTCH ASSEMBLY & REPAIR PARTS			
2 - J 6	5500B	DASHBOARD EQUIPMENTS	2 - J14 2 - K14	6152A 6200	EVAPORATOR PACKAGE LIFT GATE			
2 - K 6	5520	METER HOOD				i		

(THIS ILLUSTRATION CONSISTS OF 9 PAGES)

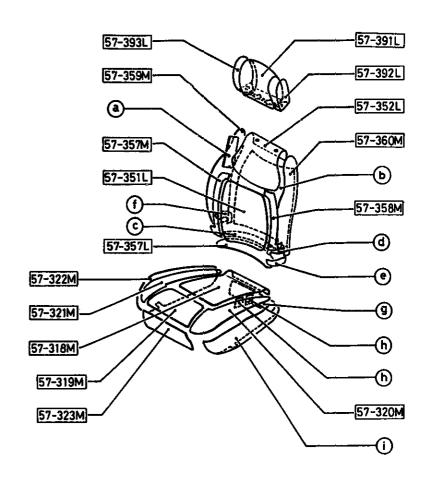
STAT	TYPE	STE	STF	STZ
SPECIFICATION	GRADE	GXL-2-SEAT	GXL-4-SEAT	'88-TURBO, IOTH-ANNIV
		LEATHER	LEATHER	LEATHER
SEAT	TRIM			
	HI GH	-		×
1 SEAT BACK	LOW	×	×	-
D SWING PILLO	7	×	×	
	DLUMBAR SUPPORT	×	×	<u> </u>
DRIVER'S SEAT	OLIFTER	×	×	
D REAR SEAT		-	×	- <u>- </u>







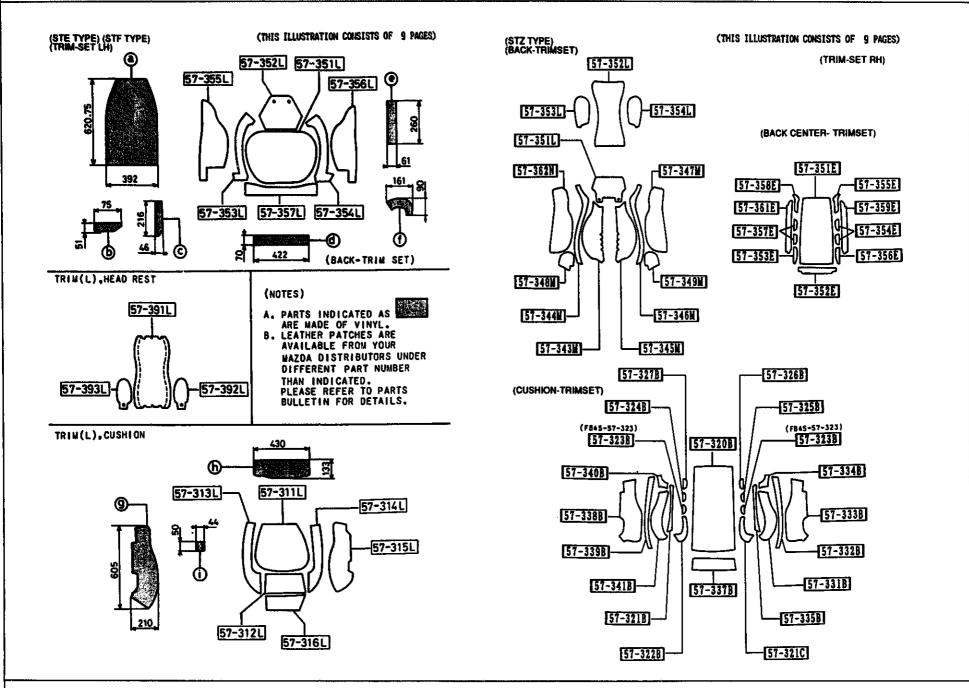
(STE TYPE)(STF TYPE) (THIS ILLUSTRATION CONSISTS OF 9 PAGES) (TRIM-SET RH)

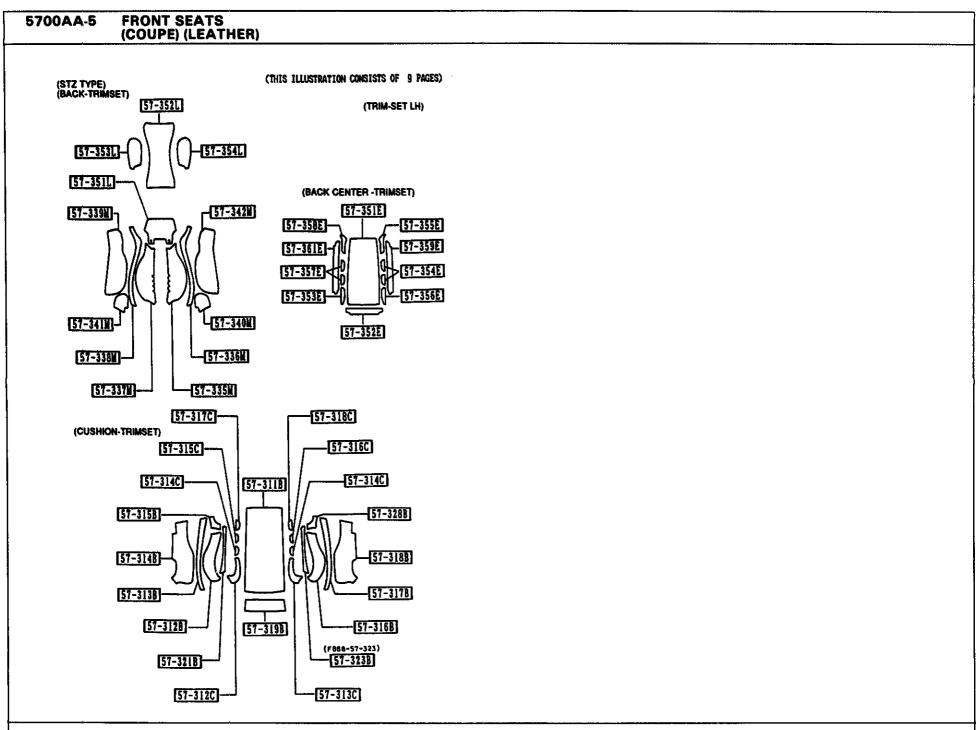


57-322N

57-319M

57-323M





## 100 DIT ST		FRONT SEATS (COUPE) (LEATHER)	ITEM NO.	D-CODE	DESCRIPTION	PART NO.	QTY	MODEL/DESCRIPTION	REMARK
### SEE ILLUSTRATION/S AT FRAME 2 - C 9 #### SEE ILLUSTRATION/S AT FRAME 2 - C 9 #### SEE ILLUSTRATION #### SEE ILLUSTRATION #### SEE ILLUSTRATION #### SEE ILLUSTRATION #### SEE ILLUSTRATION #### SEE ILLUSTRATION ### SEE ILLUSTRATION ### SEE ILLUSTRATION #### SEE ILLUSTRATION #### SEE ILLUSTRATION ### SEE ILLUSTRATION #### SEE ILLUSTRATION ### SEE I									
DARK CRAY 90 DARK CRAY 91 DARK CRAY 91 DARK CRAY 91 DARK CRAY 91 DARK CRAY 91 DARK CRAY 91 DARK CRAY 91 DARK CRAY 91 DARK CRAY 92 DARK CRAY 93 DARK CRAY 94 DARK CRAY 94 DARK CRAY 95 DARK CRAY 96 DARK CRAY 96 DARK CRAY 97 BED DARK CRAY 98 DARK CRAY 97 BED DARK CRAY 97 BED DARK CRAY 98 DARK CRAY 97 BED DARK CRAY 98 DARK CRAY 97 BED DARK CRAY 98				, ,				GYI 2 SEAT	
### 10 10 10 10 10 10 10 10 10 10 10 10 10			İ	" "			'	STE TYPE	
MUI 48 Fibi-13-100 1 CIL 228311 TYR DARK GRAY 07 10 10 BUI 48 10 10 10 BUI 48 10 10 10 BUI 48 27 100 10 10 BUI 48 27 100 10 10 BUI 48 27 100 10 10 BUI 48 27 100 10 BUI 48 27 100 10 BUI 48 27 100 10 BUI 48 27 100 10 BUI 48 27 100 10 BUI 48 27 100 10 BUI 48 27 100 10 BUI 48 27 100 10 BUI 48 27 100 10 BUI 48 27 100 10 BUI 48 27 100 10 BUI 48 27 100 10 BUI 48 27 27 27 BUI 48 27 27 27 BUI 48 27 27 27 BUI 48 27 27 27 BUI 48 27 27 27 BUI 48 27 27 27 BUI 48 27 27 27 BUI 48 27 27 27 BUI 48 27 27 27 BUI 48 27 27 27 BUI 48 27 27 27 BUI 48 27 27 27 BUI 48 27 27 27 BUI 48 27 27 27 BUI 48 27 27 27 BUI 48 27 27 27 BUI 48 27 27 27 BUI 48 27 27 27 BUI 58 27 27 BUI 58 27 27 BUI 68 27 27 BUI 78 27 BUI 78 27 27 BUI 78 27 27 BUI 78			İ						
DARK GRAY MD DARK GRAY MD DARK GRAY MD DARK GRAY MD DARK GRAY MD DARK GRAY MD SCHIN, NINCCUE STATUR, NINCCUE STATUR, NINCCUE STATUR, NINCCUE STATUR, NINCCUE STATUR, NINCCUE STATUR, NINCCUE STATUR, NINCCUE STATUR, NINCCUE STATUR, NINCCUE STATUR, NINCCUE STATUR, NINCCUE STATUR, NINCCUE STATUR, NINCCUE STATUR, NINCCUE STATUR, NINCCUE STATUR, NINCCUE STATUR DARK GRAY MD MU STATUR SEE ILLUSTRATION/S AT FRAME 2 - C 9 STATUR SEE ILLUSTRATION/S AT FRAME 2 - C 9 STATUR SEE ILLUSTRATION SEE ILLUSTRAT									
DARC GRAY BU					BLUE			CVI 204 STE TVRE	
MO BUE 44 48 1 37 107 107 107 107 107 107 107 107 107 10					DARK GRAY			GM1, 224511 11FE	
DARK GRAY 810 13 8UE 817 109 818 SEE ILLUSTRATION/S AT FRAME 2 - C 9 817 313. TRIM NO. 2, CUSHION 818 SEE ILLUSTRATION						ļ			
DANK GRAY 810 97 109 98 SERW, KNUCKIE 97 109 98 SERW, KNUCKIE 97 109 98 SERW, KNUCKIE 97 100 98 SERW, KNUCKIE 10 0AK GRAY 10 0									
DANK GRAY 810 97 109 98 SERW, KNUCKIE 97 109 98 SERW, KNUCKIE 97 109 98 SERW, KNUCKIE 97 100 98 SERW, KNUCKIE 10 0AK GRAY 10 0			1			F846-57-100	1	188 TURBO	
BLUE 37 109 SCRW, KNUCKE 9259-27-109 4 57 150 SAT II, BONT PBAD-27-150 1 58 SAT II, BONT PBAD-27-150 1 58 SAT II, BONT PBAD-27-150 1 58 SAT II, BONT PBAD-27-150 1 59 SAT II, BONT PBAD-27-150 1 50 SUE 48 57 3181 TEM MO. 1, CUSHION PBID-27-211 1 51 STE TYPE 51					DARK GRAY	00		312 1772	
BUE 49 57 106 SEEN, KNUCKIE 0059-37-109 4 57 107 SEEN KNUCKIE 0059-37-109 4 57 107 SEEN KNUCKIE 0059-37-109 1 DARK GRAY 07 8ED 10 BUE 48 57 311L TEM NO. 1, CUSHION 7610-37-311 1 DARK GRAY 07 8ED 10 BUE 48 57 312L TEM NO. 2, CUSHION 7610-37-312 1 DARK GRAY 07 8ED 10 DARK GRAY 07 8ED 10 DARK GRAY 07 8ED 10 DARK GRAY 07 8ED 10 DARK GRAY 07 8ED 10 BUE 48 57 313L TEM NO. 2, CUSHION 7610-37-313 1 SEE ILLUSTRATION/S AT FRAME 2 - C 9 37 312L TEM NO. 3, CUSHION 7610-37-313 1 DARK GRAY 07 8ED 10 BUE 48 57 313L TEM NO. 4, CUSHION 7610-37-314 1 SEE STE TYPE 10 BUE 48 57 314L TEM NO. 4, CUSHION 7610-37-314 1 SEE STE TYPE 10 BUE 48 57 315L TEM NO. 4, CUSHION 7610-37-314 1 BUE 48 57 315L TEM NO. 4, CUSHION 7610-37-314 1 BUE 48 57 315L TEM NO. 5, CUSHION 7610-37-315 1 BUE 48 57 315L TEM NO. 5, CUSHION 7610-37-315 1 BUE 76 TYPE 37L STE TYPE									
37 109 3									
DARK GRAY 9ED 10 8IUE 46 57 311L TEM NO. 1, CUSHION F810-57-311 1 DARK GRAY 9ED 10 DARK GRAY 97 8ED 10 DARK GRAY 97 8ED 10 DARK GRAY 97 8ED 10 DARK GRAY 97 8ED 10 DARK GRAY 97 8ED 10 DARK GRAY 97 8ED 10 DARK GRAY 97 8ED 10 DARK GRAY 97 8ED 10 DARK GRAY 97 8ED 10 STE. STE TYPE CALL STE. STE TYPE ARE STE. STE TYPE ARE STE. STE TYPE TEM NO. 2, CUSHION F810-57-313 1 STE. STE TYPE ARE STE. STE TYPE TEM NO. 4, CUSHION F810-57-314 1 STE. STE TYPE TEM NO. 4, CUSHION F810-57-314 1 DARK GRAY 97 8ED 10 BAUE 48 ST. 315L TEM NO. 5, CUSHION F810-57-315 1 STE. STE TYPE TEM NO. 6, CUSHION F810-57-315 1 DARK GRAY 97 8ED 10 BAUE 48 STE. STE TYPE TEM NO. 5, CUSHION F810-57-315 1 DARK GRAY 97 8ED 10 BAUE 48 STE. STE TYPE TEM NO. 5, CUSHION F810-57-315 1 DARK GRAY 97 8ED 10 BAUE 48 STE. STE TYPE			ĺ	57 109		1	4		
DARK GRAY RED ST 311L DARK GRAY RED DARK GRA				57 150	SEAT (U), FRONT	FB60-57-150	1	GXI CTE CTE TYPE	
### RED 10 48 48 57 311 TRIM NO. 1, CUSHION F810-57-311 1 GEL STE TYPE 57 312 1 GEL STE TYPE 57 313 TRIM NO. 2, CUSHION F810-57-312 1 GEL STE TYPE 57 313 TRIM NO. 2, CUSHION F810-57-313 1 GEL STE TYPE 57 313 TRIM NO. 3, CUSHION F810-57-313 1 GEL STE TYPE 57 313 TRIM NO. 3, CUSHION F810-57-313 1 GEL STE TYPE 57 314 TRIM NO. 4, CUSHION F810-57-314 1 GEL STE TYPE 57 315 TRIM NO. 4, CUSHION F810-57-314 1 GEL STE TYPE 57 315 TRIM NO. 5, CUSHION F810-57-315 1 GEL STE TYPE 57 315 TRIM NO. 5, CUSHION F810-57-315 1 GEL STE TYPE 57 315 TRIM NO. 5, CUSHION F810-57-315 1 GEL STE TYPE 57 315 TRIM NO. 5, CUSHION F810-57-315 1 GEL STE TYPE 57 315 TRIM NO. 5, CUSHION F810-57-315 1 GEL STE TYPE 57 315 TRIM NO. 5, CUSHION F810-57-315 1 GEL STE TYPE 57 315 TRIM NO. 5, CUSHION F810-57-315 1 GEL STE TYPE 57 315 TRIM NO. 5, CUSHION F810-57-315 TRIM NO. 5, CUSHION F810-57-315 TRIM NO. 5, CUSHION TRIN STE STE TYPE 57 315 TRIM NO. 5, CUSHION TRIN STE STE TYPE 57 315 TRIM NO. 5, CUSHION TRIN STE STE TYPE 57 315 TRIM NO. 5, CUSHION TRIN STE STE TYPE 57 315 TRIM NO. 5, CUSHION TRIN STE STE TYPE 57 315 TRIM NO. 5, CUSHION TRIN STE STE TYPE 57 315 TRIM NO. 5, CUSHION TRIN STE STE TYPE 57 315 TRIM NO. 5, CUSHION TRIN STE STE TYPE 57 315 TRIM NO. 5, CUSHION TRIN STE STE TYPE 57 315 TRIM NO. 5, CUSHION TRIN STE STE TYPE 57 315 TRIM NO. 5, CUSHION TRIN STE STE TYPE 57 315 TRIM NO. 5, CUSHION TRIN STE STE TYPE 57 315 TRIM NO. 5, CUSHION TRIN STE STE TYPE 57 315 TRIM NO. 5, CUSHION TRIN STE STE TYPE 57 315 TRIM NO. 5, CUSHION TRIN STE STE TYPE 57 315 TRIM NO. 5, CUSHION TRIN STE STE TYPE TRIN STE STE TYPE TRIN STE STE TYPE TRIN STE STE TYPE TRIN STE STE TYPE TRIN STE STE TYPE TRIN TRIN STE STE TYPE TRIN TRIN STE STE TYPE TRIN TRIN TRIN TRIN TRIN TRIN TRIN TRIN				[DARK GRAY	0.7		ore, oir life	
ST 311L SUE 48 1 GRI STE TYPE			ŀ			į.			
DARK GRAY RED RIUE SEE ILLUSTRATION/S AT FRAME 2 - C 9 S7 312L TRIM NO. 2, CUSHION F810-57-312 DARK GRAY RED RIUE 48 57 313L TRIM NO. 3, CUSHION F810-57-313 DARK GRAY RED DARK GRAY RED DARK GRAY RED DARK GRAY RED DARK GRAY RED DARK GRAY RED DARK GRAY RED DARK GRAY RED DARK GRAY RED DARK GRAY RED DARK GRAY RED DARK GRAY RED DARK GRAY RED GRIL STE STF TYPE GRIL STE STF TYPE						l .			
DARK GRAY RED RIUE SEE ILLUSTRATION/S AT FRAME 2 - C 9 S7 312L TRIM NO. 2, CUSHION F810-57-312 DARK GRAY RED RIUE 48 57 313L TRIM NO. 3, CUSHION F810-57-313 DARK GRAY RED DARK GRAY RED DARK GRAY RED DARK GRAY RED DARK GRAY RED DARK GRAY RED DARK GRAY RED DARK GRAY RED DARK GRAY RED DARK GRAY RED DARK GRAY RED DARK GRAY RED DARK GRAY RED GRIL STE STF TYPE GRIL STE STF TYPE				57 311L	TRIM NO. 1, CUSHION	FB10-57-311	1	GXI.	
SEE ILLUSTRATION/S AT FRAME 2 - C 9 ST 312L TRIM NO. 2, CUSHION F810-57-312 1 STE STF TYPE			1		DARK GRAV	07		SIE, SIF ITPE	
SEE ILLUSTRATION/S AT FRAME 2 - C 9 S7 312L TRIM NO. 2, CUSHION F810-57-312 1 STE, STF TYPE STE, STF TYPE STE, STF TYPE STE, STF TYPE STE, STF TYPE STE, STF TYPE STE, STF TYPE STE, STF, STF, TYPE STE, STF, STF, STF, STF, STF, STF, STF, STF		EF ULUOTRATION/O AT ERABIE O . O O							
DARK GRAY RED BILUE 57 313L TRIM NO. 3, CUSHION DARK GRAY TRIM NO. 3, CUSHION BILUE 57 314L TRIM NO. 4, CUSHION DARK GRAY DARK GRAY TRIM NO. 4, CUSHION DARK GRAY DARK GRAY TRIM NO. 4, CUSHION BILUE DARK GRAY TRIM NO. 5, CUSHION BILUE BILUE DARK GRAY TRIM NO. 5, CUSHION BILUE TRIM NO. 5, CUSHION BILUE TRIM NO. 5, CUSHION BILUE TRIM NO. 5, CUSHION BILUE TRIM NO. 5, CUSHION BILUE TRIM NO. 5, CUSHION BILUE TRIM NO. 5, CUSHION BILUE TRIM NO. 5, CUSHION BILUE TRIM NO. 5, CUSHION TRIM NO. 5, CUSHI									
DARK GRAY RED BILUE 57 313L TRIM NO. 3, CUSHION DARK GRAY TRIM NO. 3, CUSHION BILUE 57 314L TRIM NO. 4, CUSHION DARK GRAY DARK GRAY TRIM NO. 4, CUSHION DARK GRAY DARK GRAY TRIM NO. 4, CUSHION BILUE DARK GRAY TRIM NO. 5, CUSHION BILUE BILUE DARK GRAY TRIM NO. 5, CUSHION BILUE TRIM NO. 5, CUSHION BILUE TRIM NO. 5, CUSHION BILUE TRIM NO. 5, CUSHION BILUE TRIM NO. 5, CUSHION BILUE TRIM NO. 5, CUSHION BILUE TRIM NO. 5, CUSHION BILUE TRIM NO. 5, CUSHION BILUE TRIM NO. 5, CUSHION TRIM NO. 5, CUSHI				57 3121	TRIM NO. 2, CUSHION	FB10-57-312	1	GXL	a.
RED 110 48 48 1 57 313L TRIM NO. 3, CUSHION FB10-57-313 1 GAL STE, STF TYPE DARK GRAY 07 10 48 48 1 GAL STE, STF TYPE 57 314L TRIM NO. 4, CUSHION FB10-57-314 1 GAL STE, STF TYPE DARK GRAY 07 RED 10 BIUE 48 48 1 GAL STE, STF TYPE 57 315L TRIM NO. 5, CUSHION FB10-57-315 1 GAL STE, STF TYPE DARK GRAY 07 RED 48 5TE, STF TYPE OARK GRAY 07 RED 10 OARK GRAY 07 RED 10 OARK GRAY 07 RED 10 OARK GRAY 07 RED 10 OARK GRAY 07 RED 10 OARK GRAY 07 RED 10 OARK GRAY 07 RED 10 OARK GRAY 07 RED 10 OARK GRAY 07 RED 10 OARK GRAY 07 RED 10 OARK GRAY 07 RED 10 OARK GRAY 07 RED 10 OARK GRAY 07 RED 10 OARK GRAY 07 RED 10 OARK GRAY 10 OARK GR		SEE ILLUSTRATION/S AT FRAME 2 · C S			DARK GRAV	07		SIE, SIF ITTE	
BILLE 48 57 313L TRIM NO. 3, CUSHION FB10-57-313 1 GKL DARK GRAY 07 RED 10 BILLE 48 57 314L TRIM NO. 4, CUSHION FB10-57-314 1 GKL TRIM NO. 4, CUSHION FB10-57-314 1 GKL DARK GRAY 07 RED 10 BILLE 48 57 315L TRIM NO. 5, CUSHION FB10-57-315 1 GKL TRIM NO. 5, CUSHION FB10-57-315 1 GKL									
DARK GRAY RED BIUE S7 314L TRIM NO. 4, CUSHION DARK GRAY BED S10.57-314 TRIM NO. 5, CUSHION FB10-57-315 DARK GRAY O7 RED DARK GRAY O7 RED DARK GRAY O7 RED DARK GRAY O7 RED DARK GRAY O7 RED DARK GRAY O7 RED DARK GRAY O7 RED DARK GRAY O7 RED									
DARK GRAY RED BIUE S7 314L TRIM NO. 4, CUSHION DARK GRAY BED S10.57-314 TRIM NO. 5, CUSHION FB10-57-315 DARK GRAY O7 RED DARK GRAY O7 RED DARK GRAY O7 RED DARK GRAY O7 RED DARK GRAY O7 RED DARK GRAY O7 RED DARK GRAY O7 RED DARK GRAY O7 RED				57 313L	TRIM NO. 3, CUSHION	FB10-57-313	1	GXL	
RED 10 48 48 57 314L TRIM NO. 4, CUSHION FB10-57-314 1 GXL STE, STF TYPE DARK GRAY 07 10 81UE 48 57 31SL TRIM NO. 5, CUSHION F810-57-315 1 GXL STE, STF TYPE DARK GRAY 07 RED 07 RED 10 0 51E, STF TYPE					DARK GRAV	07		SIE, SIF 117E	
BIUE 48 57 314L TRIM NO. 4, CUSHION FB10-57-314 1 GXL STE, STF TYPE DARK GRAY 07 RED 10 BIUE 48 57 315L TRIM NO. 5, CUSHION F810-57-315 1 GXL STE, STF TYPE DARK GRAY 07 RED 10									
S7 314L TRIM NO. 4, CUSHION FB10-57-314 1 GXL STE, STF TYPE						ř .			}
DARK GRAY RED BLUE ST 31SL TRIM NO. S, CUSHION DARK GRAY DARK GRAY TRIM OF TRIM OF TRIM STE, STF TYPE DARK GRAY RED DO TRIM OF TRIM OF TRIM STE, STF TYPE				57 314L			1	GXL	
RED 10 48 48 57 315L TRIM NO. 5, CUSHION FB10-57-315 1 STE, STF TYPE DARK GRAY 07 RED 10					DARK GRAV	07		SIE, SIF ITTE	
BIUE									
S7 315L TRIM NO. 5, CUSHION FB10-57-315 1 STE, STF TYPE									
DARK GRAY 07 RED 10			1	57 3151			1,	GXL	
AED 10			1					STE, STF TYPE	
							1		
			1						

	ITEM NO.	p-cope	DESCRIPTION	FART NO.	977	MODEL/DESCRIPTION	BEMARKS
		57 3161	TRIM NO. 6, CUSHION	F810-57-316	,	GXI STE, STF TYPE	
			DARK GRAY	07		SIE, SIF TYPE	
			RED	10	ŀ		
			GLŲE	48			
		57 318M	TRIM NO. 1 (R), CUSHION-FRT.	FB10-57-318	1	GXL STE, STF TYPE	
			DARK GRAY	07		Sie, sir lire	
			RED	10	İ		
			BLUE	48			
		57 319M	TRIM NO. 2 (E), CUSHION-FRT.	FB10-57-319	1	GXL STE, STF TYPE	
			DARK GRAY	07		SIE, SIF TIPE	
			RED	10			
			BLUE	48			
		57 320M	TRIM NO. 3 (R), CUSHION-FRT.	FB10-57-320	1	GXL STE, STF TYPE	
		i	DARK GRAY	07		SIE, SIF ITPE	
			RED .	10			
			BLUE	48			
		57 321M	TRIM NO. 4 (R), CUSHION-FRT.	FB10-57-321	1	GXL STE, STF TYPE	
			DARK GRAY	07		SIE, SIF ITPE	
	-		RED	10			
	1	}	BLUE	48			
		57 322M	TRIM NO. 5 (B), CUSHION-FRT.	FB10-57-322	1	GXL STE, STF TYPE	
			DARK GRAY	07		SIE, SIF ITTE	
SEE ILLUSTRATION/S AT FRAME 2 - C 9			RED	10			
			BLUE	48	İ		
		57 323M	TRIM NO. 6 (R), CUSHION-FRT.	FB10-57-323	1	GXL STE, STF TYPE	
			DARK GRAY	07		SIE, SIF TITE	
			RED	10			
			BLUE	48			
		57 351L	TRIM NO. 1, BACK	FB10-57-351	2	GXL STE, STF TYPE	
	l		DARK GRAY	07		arc, 31r i re	
			RED	10			
			BLUE	48			
	1	57 352L	TRIM NO. 2, BACK	FB10-57-352	2	GXL STE, STE TYPE	
			DARK GRAY	07		ore, air rire	
			RED	10			
			BLUE	48			
		57 353L	TRIM NO. 3, BACK	FB10-57-353	1	GXL STE, STF TYPE	
	<u> </u>	<u> </u>				Sic, Sir (Ire	
	j						

	ITEM NO.	D-CODE	DESCRIPTION	PART NO.	GTY	MODEL/DESCRIPTION	REMARKS
		57 353L (CONT'D)	DARK GRAY	07			
		(COIN, U	RED	10			
	Ì		BLUE	46			
		57 354L	TRM NO. 4, BACK	FB10-57-354	1	GNL STE, STF TYPE	
	1		DAIK GRAY	07			
			RED	10			
		57 355L	BLUE TBM NO. 5, BACK	48 FB10-57-355	,	GIL	
			DARK GRAY		`	STE, STF TYPE	
			DAIK GRAY RED	07			
	-		MUE	48			
		57 356L	TRM NO. 6, BACK	FB10-57-356	1	GIL STE, STF TYPE	
			DARK GRAY	07			
			RED	10			
		57 357L	BLUE TBM NO. 7, BACK	48 FB10-57-361	_	Cn.	
	1	Jr 33/1			2	GXL STE, STF TYPE	
			DARK GRAY RED	07 10			
			BLUE	48			
		57 357M		F810-57-357		GKL STE, STF TYPE	
			DARK GRAY	07	1	gis, dir tirk	
SEE ILLUSTRATION/S AT FRAME 2 - C 9			RED	10			
			BLUE	48			
		57 358M	TIMA NO. 4 (B), BACK-FRT.	FB10-57-358	'	STE, STF TYPE	
			DARK GRAY	07			
			RED Blue	10 48			
		57 359M	TEM NO. 5 (B), BACK-PET.	FB10-57-359	1	GILL STE, STF TYPE	
			DARK GRAY	07		SIE, SIF ITPE	
	1		RED	10			
			BLUE	48			
		57 360M	TRIAL NO. 6 (R), BACK-FET.	FB10-57-360	1	GILL STE, STF TYPE	
			DARK GRAY	07			
			MED BLUE	10 48			
		57 391L	TRM NO. 1, HEAD REST	46 FB10-57-391	2	GXL STE, STF TYPE	
]		DARK GRAY	07		STE, STF TYPE	
	 		Aure Ares				
	ĺ						

5700AA-9	FRONT SEATS (COUPE) (LEATHER)							
		ITEM NO.	D-CODE	DESCRIPTION	PART NO.	QTY	MODEL/DESCRIPTION	REMARKS
			57 391L (CONT'D)	RED	10			
		i	(COM O	BLUE	48			
			57 3921	TIM NO. 2, HEAD REST	FB10-57-392	2	GAL STE, STE TYPE	
		1		DARK GRAY	07		STE, STF TYPE	
				MED DARK GRAF	10			
				MUE	46			
			57 3931	TRIM NO. 3, HEAD REST	FB10-57-393	2	GILL STE, STF TYPE	
				DAPK GRAY	07		SIE, SIF ITPE	-
		İ		RED.	10			
				BLUE	48			
			88 052	80 (7	1073-88-618	2	GIL STE, STF TYPE	
								7701-
							'89 TURNO STZ TYPE	1
			86 081A	KNOS (II), KNUCKLE	B001-88-081	1		
		1		DABK GRAY RED	10			
				BLUE	48]		
			88 0619	KNOB (I), KNUCKIE	8001-88-091		•	
				DARK GRAY	09			
				RED	10			
		1		SLUE	48			
			88 101	KNUCKLE (R), RECLINING	GF80-88-101	1	GXL 2-SEAT STE TYPE	
	SEE ILLUSTRATION/S AT FRAME 2 · C 9				GF62-66-101	1	GXL 2.2 STF TYPE	
					FB01-88-101	1	'88 TURBO STZ TYPE	7701-
			88 102	ADJUSTER, NO. 1	FB01-88-1028	1	GXL 2-SEAT STE TYPE	
					FB04-88-102B	1	GXL 22 STF TYPE	
			86 103	ADJUSTER, NO. 2	FB01-58-1038	T		
			88 104A	RESTRAINT, HEAD	FB10-88-140	2	GXL STE, STF TYPE	
				DARK GRAY	07			ĺ
		1		eED	10			
				BLUE	46			
		1	1	BUSHING, HINGE	F801-88-107	2		
		1	88 106G 88 107	WASHER, HINGE SPRING, RETURN	F801-88-105 F032-88-107	2	Gri 33	
		1				Ì	GXL 22 STF TYPE	
			85 108	ROD	FB04-88-109	1	GXI, 22 STF TYPE	
					F844-88-109	2	'88 TURBO STZ TYPE	
		7701	FC33*	-550169		<u> </u>	i	<u> </u>
		<u> </u>			,			
		2 - K	(9					

	ITEM NO.	D-CODE	DESCRIPTION	PART NO.	QTY	MODEL/DESCRIPTION	REMARKS
		88 108T	WIRE, RELEASE	F851-88-106	1	GXL 22, '88 TURBO STF, STZ TYPE	······················
		88 109C	STOPPER	8643-86-109	1	GKI 22 STF TYPE	
		88 109K	SCREW, KNUCKLE	B095-88-109	4	SIF ITE	
		88 110	CUSHION (R), FRONT SEAT	FB41-88-110A	1	GAL STE, STF TYPE	
			DARK GRAY	07		310, 310, 7112	
			RED	10			
		}	BLUE	46			
				FB46-88-111	'	188 TURBO STZ TYPE	
			DARK GRAY	09			
			RED	13			
	1	88 111	BLUE TRIM (R), SEAT CUSHION	49 FB10-88-111	١,	GXI	
		96 111			'	GXL STE, STF TYPE	
			DARK GRAY	07			
			RED BLUE	10			
				F845-66-111	,	188 TURBO STZ TYPE	
			DARK GRAY	09	1	STZ TYPE	
	İ		RED	13			
			BLUE	49			
	1	88 116	COVER (R), KNUCKLE	F044-88-127A	1		
			DARK GRAY	07			
SEE ILLUSTRATION/S AT FRAME 2 - C 9			RED	10			
	j	88 117	BLUE SCREW, KNUCKLE	48 1243-88-117	2		
		88 130	BACK (B), FRONT SEAT	f810-88-130	;	GRL 2-SEAT STE TYPE	
			DARK GRAY	07		STE TYPE	
			RED	10			
			BLUE	48			
				F811-88-130	,	GXL 22 STF TYPE	
	j		DARK GRAY	07		air tirs	
			RED	10			
			BLUE	48			
				FB45-68-130	'	'86 TURBO STZ TYPE	
			DARK GRAY	09			
			RED	13			
			BLUE	49	Ι.		
		88 131	TRIM (R), SEAT BACK	FB10-88-131	1	GXL STE, STF TYPE	
	ļ	1	<u> </u>	·····	•		

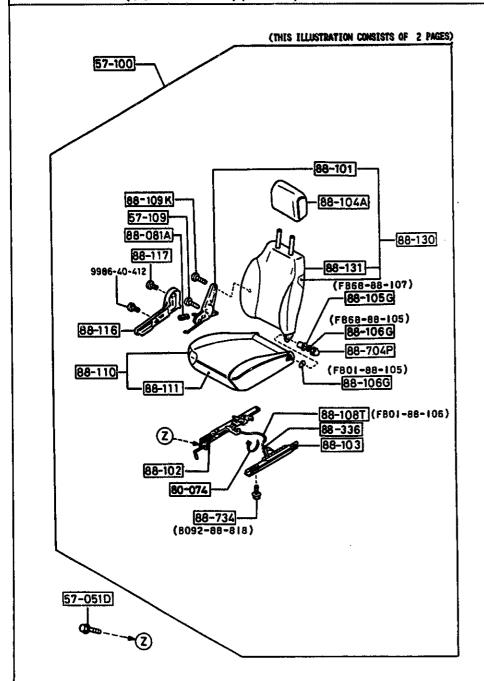
			88 131 (CONT'D)	DARK GRAY RED BLUE	07 10 48			
			(CONT'D)		49			
					49			
						_ I		
		l l			FB45-88-131	1	'88 TURSO STZ TYPE	
				DARK GRAY	09		JIE ITTE	
				#ED	13			
				N UE	49			
			88 141P	LEVER, LIFTER	FAS8-88-131	١,	GAL STE, STF TYPE	
				DARK GRAY	07			
				BED	10	ł		
			88 151	BLUE KNUCKLE RU, RECLINANG	43 9780-88-151	,	Gn	
			up 191	MANAGER REPROMES		- 1	GXL STE, STF TYPE	
					FB01-58-151	1	'88 TURBO STZ TYPE	
			48 152	ADJUSTER, NO. 3	FB01-88-1528	۱ ا		
			88 153	ADJUSTER, NO. 4	FB01-88-1538	!		
			88 160	CUSHION (L), FRONT SEAT	FB41-88-140A	'	STE, STF TYPE	
		ĺ		DARK GRAY	07	-		
				RED Blue	10 48			
				NO.	FB45-88-160		'88 TURBO STZ TYPE	
				DARK GRAY	09		SIZ TYPE	
SEE ILLUSTRA	ATION/S AT FRAME 2 - C 9			DAIK GENT BED	13			
				MUR	47			
			88 161	TIBM (I), SEAT CUSHION	FB10-66-161	1	GKL STE, STF TYPE	
				DARK GRAY	07			
				MED	10			
		ļ		BLUE	48	Ι.	700 714000	
					FB45-88-161	'	188 TURBO STZ TYPE	
				DARK GRAY	09			
				RED Blue	13 49			
			88 166	COVER FIL KNUCKLE	FB03-88-177A	,	GILL STE, STF TYPE	
				DARK GRAY	07		SIE, SIP ITPE	
				eed const	10			
		1		BLUE	48			
					F044-88-177A	1	'68 TURBO STZ TYPE	

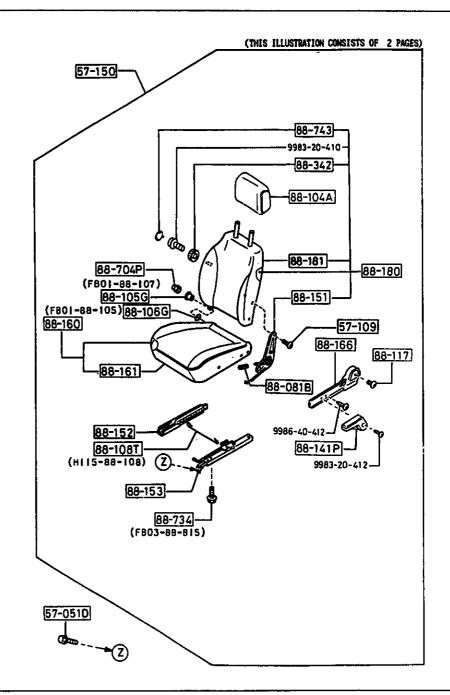
00AA-12 FRONT SEATS (COUPE) (LEATHER)	ITEM NO.	D-CODE	DESCRIPTION	PAIT NO.	QTY	MODEL/DESCRIPTION	REMARKS
		88 166	DARK GRAY	07	+		
		(CONT'D)	Jima Carl	"			
			RED	10		1	
	İ		NUE	48			
	ĺ	88 180	BACK (U. PRONT SEAT	FB10-66-180	1	GAL STE, STF TYPE	
		ł	DANK GRAY	67			
			BED	10			
		1	BLUE	48			
				F945-88-180	1	188 TURRO STZ TYPE	
			DARK GRAY	09			
			RED	13			
			BLUE	49			
	ļ	88 181	TRIM BL SEAT BACK	FB10-86-181	1	GRI STE, STF TYPE	
			DARK GRAY	07			
			MED	10	Ì		
	[İ	BLUE	4			
				FB45-88-161	1	'88 TURBO STZ TYPE	
		ł	DARK GRAY	09		SIZ TIPE	
			RED	13			
			BLUE	49			
	i	88 323A	U-NUT	1243-88-323	1	GXL 2 2 STF TYPE	
		88 334	RING, STOPPER	FA58-88-336	,	1	
SEE ILLUSTRATION/S AT FRAME 2: - C 9	1					GXL 22, '88 TURBO STF, STZ TVPE	
SEE ILLOSTRATION/S AT FRAME 2 C S		88 342	DIAL LUMBAR SUPPORT	FB03-88-385	1	GXL STE, STF TYPE	
			GRAY	07			
			RED	10			
			BLUE	48			
		58 704P	NUT	B092-88-519	2		
		88 734	BOLT	8092-88-818	2	GRL STE, STF TYPE	
		88 743	COVER, DIAL	FB03-88-384	1	GAL STE, STF TYPE	
			GRAY	07		SIE, SIF TIPE	
			RED .	10			
			BLUE	48			
		88 833	SOLT, ADJUSTER-FRT. SEAT	f044-88-833	4	'68 TURSO STZ TYPE	

SECTION INDEX - BODY

Guille.	, ,		STANFOLD			STAIFTING		
IOCIACH	807. NO.	SCHOH HINE	PONDH	ECCT. NO.	SECTION NAME	ICCATION	SECT. NO.	SECTION NAME
2 - C 3	0900A	KEY SETS	2-16	5530	SPEEDOMETER CABLE	2 - L14	6230	UFT GATE MECHANISMS (COUPE)
2 - E 3	5000	FRONT BUMPER	2 · M 6	5540	METER COMPONENTS [COUPE] (W/O ANTI-LOCK BRAKE SYSTEM)	2 - N14	6300A	WINDOW GLASSES
2 · F 3 2 · G 3	5005 5010A	RADIATOR GRILLE REAR BUMPER	2-C7	5540A		2 - C15	6330	SUNROOF (COUPE)
2 - H 3	5030A	WINDOW MOULDINGS	2 - € 7	5540B	METER COMPONENTS (CONVERTIBLE)	2 - E15	6330A	SOFT TOP (CONVERTIBLE)
2 - 13	5040A	BODY MOULDINGS	2-17	5560	DASHBOARD & RELATED PARTS	2 - G15	6600B	SWITCHES & RELAYS (ENGINE)
5 - 13	5060A	SIDE PROTECTORS	2-17	5570	CONSOLE			(W/O TURBO)
2 K 3	5100	HEAD LAMPS	2 · K 7	5580	VENTILATOR	2 - J15	6600BA	SWITCHES & RELAYS (ENGINE) (TURBO)
5-12	5103	HEAD LAMP RETRACTORS	2 - C 8	5700A	FRONT SEATS	2 - M15	6610	DASHBOARD SWITCHES (MANUAL OPERATING)
2 · M 3	5105	FRONT COMBINATION LAMPS			(COUPE)	2 - N15	6611	COMBINATION SWITCH
2 C I	5110A	REAR COMBINATION LAMPS	3 - C 9	5700AA	FRONT SEATS [COUPE] (LEATHER)	2 - C16	6612	CLUSTER SWITCH
2 · E 4	5120	IICENSE LAMPS				2 - D16	6615	POWER WINDOW SWITCHES
2-64	5125	INTERIOR LAMPS	2 - C10	5700AB	FRONT SEATS	2 - E16	6620	DOOR SWITCH
2 · G 4	5130	OVERHEAD CONSOLE (COUPE)	0 510	6700 A.C	(CONVERTIBLE) (CLOTH)	2 - F16	6630	RELAYS & CPU (BODY)
2 · H 4	5170	ORNAMENTS	2 - F10	5700AC	FRONT SEATS {CONVERTIBLE} (LEATHER)	2 - G16	6635	HORNS
2 - 14	5180	COWL & EXTRACTOR GILLES	2 - J10	5750A	REAR SEATS	2 - H16	6640	AUTO CRUISE CONTROL SYSTEM
2 · K 4	5230	HOOD			(CLOTH)	2 - 116	6680	AUDIO SYSTEMS (RADIO & TAPE DECK)
2 · L 4	5260	TRUNK LID (CONVERTIBLE)	2 - C11	5750AA	REAR SEATS			
2 · M 4	5310 5310A	BODY PANELS (FRONT) (COUPE) BODY PANELS (FRONT)	2 - C11	3/3044	(LEATHER)			
3.44	331UA	(CONVERTIBLE)	2 - H11	5790A	SEAT BELTS			
2 · C 5	5320	BODY PANELS (FENDER & WHEEL APRON) (COUPE)	2 - J11	5800A	FRONT DOORS (COUPE)			
2 - D 5	5320B	BODY PANELS (FENDER & WHEEL APRON) (CONVERTIBLE)	2 - K11	5800AA	FRONT DOORS (CONVERTIBLE)			
2 · E 5	5330	BODY PANELS (DASH & COWL PANEL)	2 - C12	5830A	FRONT DOOR MECHANISMS (COUPE)			
2 - F 5	5340A	BODY PANELS (SIDE) (COUPE)	2 - H12	5830AA	FRONT DOOR MECHANISMS (CONVERTIBLE)			
2 - H 5	5340AA	BODY PANELS (SIDE) (CONVERTIBLE)	2 - C13	5840A	FRONT DOOR TRIMS & RELATED PARTS (COUPE)			
2 - K 5	5360A	BODY PANELS (ROOF) (COUPE)	2 - K13	5840A8				
2-15	5370	BODY PANELS (FLOOR) (COUPE)	2 - N13	6100	HEATER			
2 - M 5	5370A	BODY PANELS (FLOOR) (CONVERTIBLE)	2 - C14	6110	HEATER UNIT COMPONENTS			
2 · C 6	5390	FLOOR ATTACHMENTS (COUPE)	2 - D14 2 - E14	6115 6120	HEATER CONTROLS COMPONENTS HEATER BLOWER COMPONENTS			
2 - E 6	5390A	FLOOR ATTACHMENTS (CONVERTIBLE)	2 - F14	6130	AIR CONDITIONER (W/O AIR CONDITIONER)			
2 - G 6	5500	DASHBOARD EQUIPMENTS (COUPE) (W/O ANTI-LOCK BRAKE SYSTEM)	2 - G14		CONDENSER PACKAGE			
2-16	5500A	DASHBOARD EQUIPMENTS (COUPE) (ANTI-LOCK BRAKE SYSTEM)	2 - 114	6142A	COMPRESSOR MOUNTING KIT, COMPRESSOR/CLUTCH ASSEMBLY & REPAIR PARTS			
2 - 16	5500B	DASHBOARD EQUIPMENTS (CONVERTIBLE)	2 - J14 2 - K14	6152A 6200	EVAPORATOR PACKAGE LIFT GATE			
2 - K 6	5520	METER HOOD						
<u> </u>	<u> </u>	1	L	<u> </u>	<u> </u>	— —	<u> </u>	<u> </u>

5700AB-1 FRONT SEATS (CONVERTIBLE) (CLOTH)

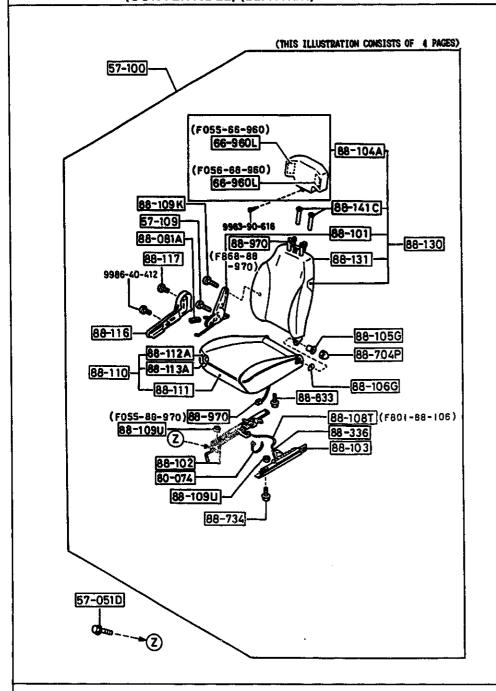


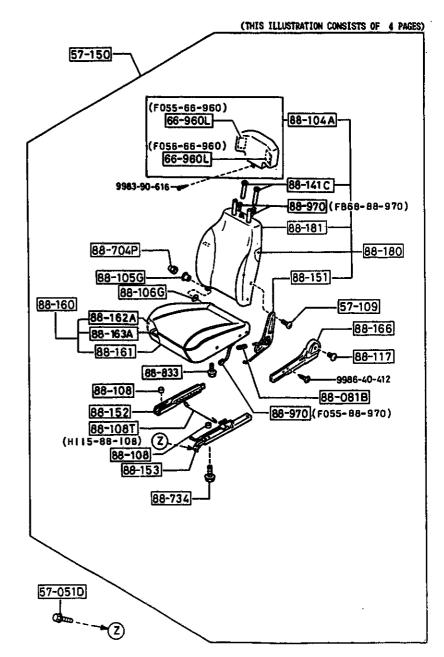


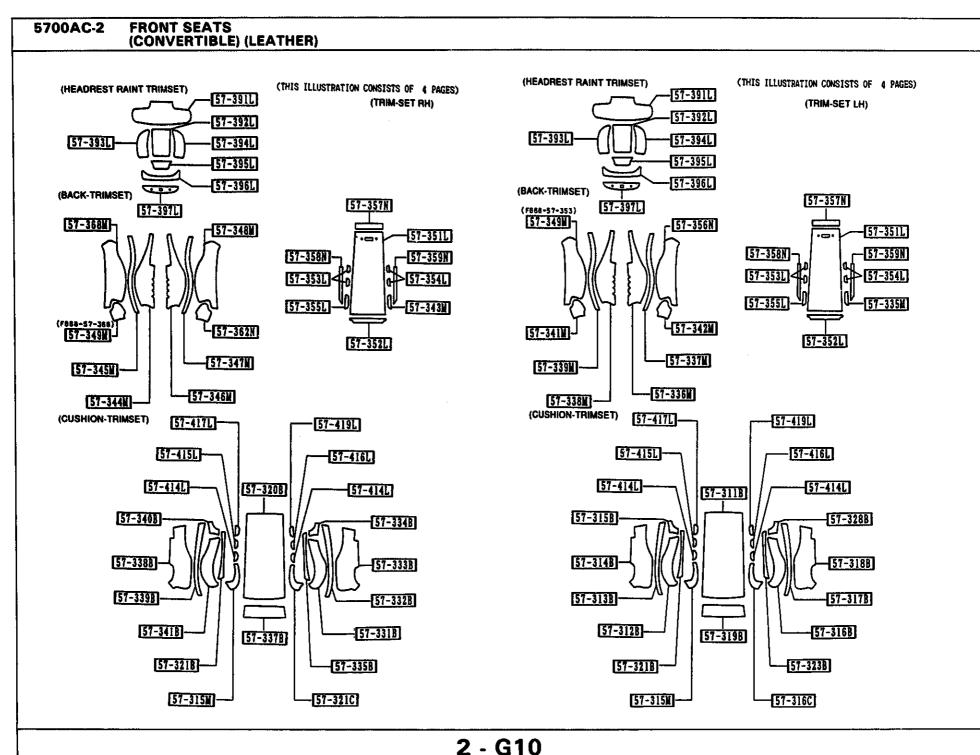
	ITEM NO.	D-CODE	DESCRIPTION	PART NO.	Q1Y	MODEL/DESCRIPTION	BENA
		57 051D	BOLT, SET	UB40-57-05X	8	·	
		57 100	SEAT (R), FRONT	FB67-57-100	1		
			DARK GRAY/GRAY	07			
			BLUE	48			
		57 109	SCREW, KNUCKLE	0259-57-109	4	i	
		57 150	SEAT (L), FRONT	FB67-57-150	1,1		
			DARK GRAY/GRAY	07		i	
	ļ		BLUE	48			
		88 081A	KNOB (R), KNUCKLE	8001-88-081	1		
	j	Į	DARK GRAY	09		ļ	
			BLUE	48	i i		
		88 081B	KNOB (L), KNUCKLE	8001-88-091	1		
			DARK GRAY	09			
			BLUE	48			
		88 101	KNUCKLE (R), RECLINING	F801-88-101	1		
		88 102	ADJUSTER, NO. 1	FB67-88-102	1		
		88 103	ADJUSTER, NO. 2	FB01-88-103B	1	ļ	
	ŀ	88 104A	RESTRAINT, HEAD	FB67-88-140	2		
	İ		DARK GRAY/GRAY	07			
		ļ	BLUE	48			
		88 105G	BUSHING, HINGE	FB01-88-107	1		
				FB68-88-107	1		
		88 106G	WASHER, HINGE	FB01-88-105	2		
	1			FB68-88-105	1		
SEE ILLUSTRATION/S AT FRAME 2 - C10	1	88 109T	WIRE, RELEASE	FB01-88-106	1		
		1		H115-88-108	1		
		88 109K	SCREW, KNUCKLE	8095-88-109	2		
		88 110	CUSHION (R), FRONT SEAT	FB67-88-110	1		
			DARK GRAY/GRAY	07			
			BLUE	48			
	l	88 111	TRIM (R), SEAT CUSHION	FB67-88-111	11		
		İ	DARK GRAY/GRAY	07			
	İ		BLUE	48			
		88 116	COVER (R), KNUCK 5	F044-88-127A	1		
			DARK GRAY	07			
			BLUE	48			
		88 117	SCREW, KNUCKLE	1243-88-117	2		
		88 130	BACK (R), FRONT SEAT	F867-88-130	1		
			DARK GRAY/GRAY	07			
			BLUE	48			
		88 131	TRIM (R), SEAT BACK	FB67-88-131	1		
		88 131	TRIM (R), SEAT BACK	F867-88-131	111		· · · · · · ·

5700AB-3 (RONT SEATS CONVERTIBLE) (CLOTH)	····	ı			· 1 · · · · · · ·		
		ITEM NO.	D-CODE	DESCRIPTION	PART NO.	QIY	MODEL/DESCRIPTION	REMARKS
			88 131	DARK GRAY/GRAY	07			
		İ	(CONT'D)	Biller				
			49 1419	BLUE LEVER, LIFTER	48 FA58-88-831	,		
			00 1417	DARK GRAY	07	'		
				BLUE	48			
			88 151	KNUCKLE (L), RECLINING	FB01-88-151	,		
			88 152	ADJUSTER, NO. 3	FB01-88-152B	11		
			88 153	ADJUSTER, NO. 4	FB67-88-153	1		
	•		88 160	CUSHION (L), FRONT SEAT	FB67-88-160	1		
	•		}	DARK GRAY/GRAY	07			
				BLUE	48			
			88 161	TRIM (L), SEAT CUSHION	FB67-88-161	1		
				DARK GRAY/GRAY	07	1		
				BLUE	48			
			88 166	COVER (U), KNUCKLE	FB03-86-177A	1		
				DARK GRAY	07			
		1	00.100	BLUE	48	1,1		
			86 180	BACK (L), FRONT SEAT	FB67-88-180	1		
				DARK GRAY/GRAY BLUE	07 48			
			89 181	TRIM (I), SEAT BACK	FB67-88-181	,		
			00 101	DARK GRAY/GRAY	07	'		
				BLUE	48			
			88 336	RING, STOPPER	FA58-88-336	,		
S	EE ILLUSTRATION/S AT FRAME 2 - C10	4	1	DIAL, LUMBAR SUPPORT	FB03-88-385	11		
				GRAY	07			
		ļ	}	BLUE	48	1	1	
			88 704P	NUT	8092-88-519	2		
			88 734	BOLT	FB03-88-815	4		
					8092-88-818	4		
			88 743	COVER, DIAL	F803-88-386	1		
				GRAY	07			
				BLUE	48			
		i						
		·	<u></u>	I				· · · · · · · · · · · · · · · · · · ·
		İ						
		2 - E	10					

5700AC-1 FRONT SEATS (CONVERTIBLE) (LEATHER)







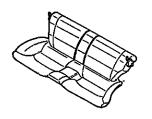
	5	57 100 57 109	BOLT, SET SEAT (R), FRONT DARK GRAY BLUE SCREW, KNUCKLE SEAT (L), FRONT	UB40-57-05X FB69-57-100 07 48 2155-57-109	B 1		
	5	57 100 57 109	SEAT (R), FRONT DARK GRAY BLUE SCREW, KNUCKLE	07 48	1		
	1		BLUE SCREW, KNUCKLE	48			
	1		SCREW, KNUCKLE				
	1			2155-57-109	4		
	5	57 150	SEAT (I), FRONT			}	
				FB69-57-150	1		
	-		DARK GRAY	07	1	į	
			BLUE	48		İ	
	6	66 960L	SPEAKER (L), W/ BOX & AMP.	0000-81-5822	2		
				0000-81-5823	2	İ	
	6	66 965A	CORD, SPEAKER	f055-66-970	2	ŀ	
	8	88 081A	KNOB (R), KNUCKLE	8001-88-081	11		
			DARK GRAY	09			
			BLUE	48		İ	
	8	88 061B	KNOB (I), KNUCKLE	B001-88-091	1		
	1		DARK GRAY	09			
	İ		BLŲE	48			
			KNUCKLE (R), RECLINING	FB01-88-101	1 1	İ	
	8	88 102	ADJUSTER, NO. 1	FB67-B8-102	11	į	
•		88 103	ADJUSTER, NO. 2	FB01-88-103B	1 1		
	8	88 104A	RESTRAINT, HEAD	FB68-88-140	2		
			DARK GRAY	07			
	1		BLUE	48			
SEE ILLUSTRATION/S AT FRAME 2 - F10			BUSHING, HINGE	FB68-88-107	2		
SEE ILLUSIKATION/S AT FRAME 2 - FTU			WASHER, HINGE	FB01-88-105	2		
		88 108	ROD	FB44-88-109	4		
	8	88 108T	WIRE, RELEASE	FB01-88-106	1	1	
	I.			H115-88-108	1		
			SCREW, KNUCKLE	8095-88-109	4		
	8	88 110	CUSHION (R), FRONT SEAT	FB68-86-110	11		
			DARK GRAY	07			
	١.		BLUE	48			
	8	46 111	TRIM (R), SEAT CUSHION	FB68-88-111	1		
1			DARK GRAY	07			
			BLUE	48	1.1		
	8	88 116	COVER (R), KNUCKLE	f044-88-127A			
			DARK GRAY	07			
	ا	00 117	SCREW, KNUCKLE	48	2		
			BACK (R), FRONT SEAT	1243-88-117 FB68-88-130			
	}*	00 130	DARK GRAY	07	'		

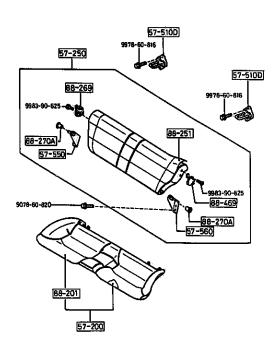
	ITEM NO.	D-CODE	DESCRIPTION	PART NO.	QTY	MODEL/DESCRIPTION	PEMARKS
		88 130	BLUE	48			÷
		(CONT'D) 88 131	TRIM (R), SEAT BACK	FB68-88-131	١, ١		
		30 131	DARK GRAY	07	1'1		
			BLUE	48			
		88 141C	GUIDE, POLE-NO. 1	FB68-88-134	4		
			DARK GRAY	07			
			BLUE	48			
	I		KNUCKLE (L), RECLINING	FB01-88-151	1		
		88 152	ADJUSTER NO. 3	FB01-88-152B	1		
		88 153	ADJUSTER NO. 4	FB67-88-153	1		
		88 160	CUSHION (U, FRONT SEAT	FB68-88-160	1		
			DARK GRAY	07	1		
	1		BLUE	48	1.1		
		88 161	TRIM (L), SEAT CUSHION DARK GRAY	fB68-88-161	1		
			BLUE	07 48			
		88 166	COVER (L), KNUCKLE	F044-88-177A			
	[100 100	DARK GRAY	07	1 ' 1		
			BLUE	48			
		88 180	BACK (L), FRONT SEAT	FB68-88-180	1		
			DARK GRAY	07			
			BLUE	48			
		88 181	TRIM (L), SEAT BACK	FB68-88-181	1 1		
SEE ILLUSTRATION/S AT FRAME 2 - F10			DARK GRAY	07			
SEE ILLUSINATION/S AT FRAME 2 - FTU	İ		BLUE	48			
		88 336	RING, STOPPER	FA58-88-336	1 1		
		88 704P	NUT	8092-88-519	2		
	1	88 734	BOLT	8092-88-818	4		
		88 833	BOLT, ADJUSTER-FRT. SEAT	F044-88-833	4		
		88 970	CORD, SHORT-FRT. SEAT BACK	F868-88-970	2		
					1 1		
						į	
	İ						
		-				· · · · · · · · · · · · · · · · · · ·	

(THIS ILLUSTRATION CONSISTS OF 2 PAGES)

(THIS ILLUSTRATION CONSISTS OF 2 PAGES)

SEAT TYPE	STD	STS
GRADE SPECIFICATIONS	GXL	STD-4 SE-4
SEAT TRIM	(CLOTHA)	(CLOTHY) (CLOTHY)





	ITEM NO.	D-CODE	DESCRIPTION	FART NO.	QTY	MODEL/DESCRIPTION	BEMARKS
		57 200	CUSHION, REAR SEAT	FB09-57-200	1	GXL STD TYPE	
			DARK GRAY/GRAY	07			
			RED	10			
			BLUE	48	1		
				FB38-57-200	1	STD, SE	
			DARK GRAY/GRAY	07			
			RED	10			
			BLUE	48			
		57 250	BACK, REAR SEAT	FB09-57-250	1	GXL STD TYPE	
			DARK GRAY/GRAY	07	1		
			RED	10			
			BLUE	48			
				FB38-57-250	1	STD, SE STS TYPE	
	1		DARK GRAY/GRAY	07		SIS TIFE	
			RED	10			
			BLUE	48			
		57 510D	STRIKER, RR. SEAT CUSHION	FB10-57-510	2		
		57 550	HINGE (R), REAR BACK	FB10-57-550	1		
		57 560	HINGE (U. REAR BACK	FB10-57-560	1		
		88 201	TRIM, REAR SEAT CUSHION	FB09-88-201A	1	GXL STD TYPE	
			DARK GRAY/GRAY	07			
SEE ILLUSTRATION/S AT FRAME 2 - J10			RED	10	-		
			BLUE	48			
				FB38-88-201A	1	STD, SE STS TYPE	
			DARK GRAY/GRAY	07			
			RED	10			
			BLUE	48			
		88 251	TRIM, REAR SEAT BACK	F809-88-251	1	GXL STD TYPE	
			DARK GRAY/GRAY	07			
			RED BLUE	10 48			
			BLUE	FB38-88-251	١,	STD, SE	
				1000-00-201	'	STS TYPE	
	9		DARK GRAY/GRAY	07			
	1		RED	10			
			BLUE	48	1		
			CATCH (R), RR. SEAT BACK	FB10-88-269	1		

 REAR SEATS (CLOTH)	ITEM NO.	D-CODE	DESCRIPTION	PART NO.	QTY	MODEL/DESCRIPTION	REMARKS
		88 270A		8001-88-270 FB10-88-469	2	MUDEL/DESCRIPTION	REMARKS
					:		
SEE ILLUSTRATION/S AT FRAME 2 - J10							
					i i		

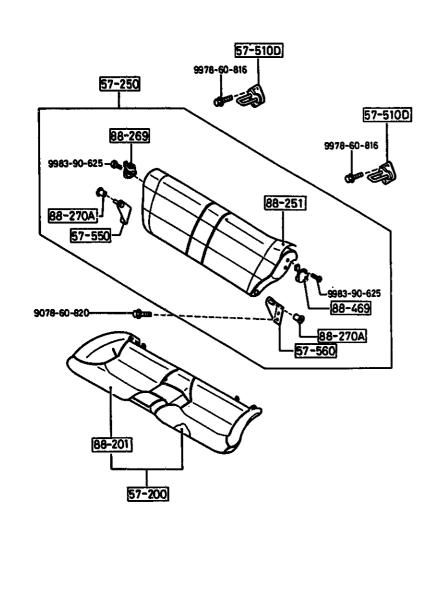
SECTION INDEX - BODY

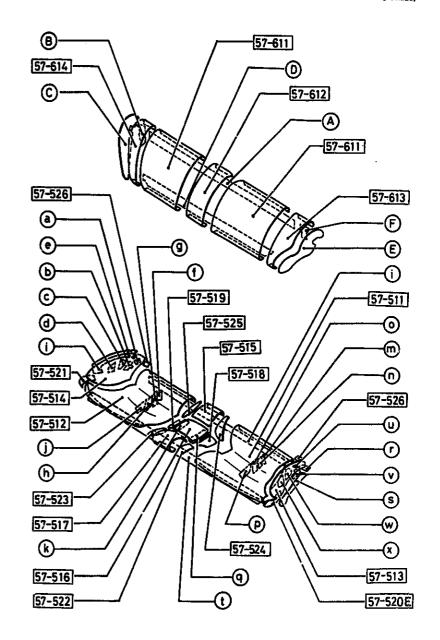
CHANG CONON	947. NO.	SECTION HAVE	STATING	SICT. NO.	SECTION NAME	STAIRTING LOCATION	SECT. NO.	SECTION NAME
- C 3	0900A	KEY SETS	2-16	5530	SPEEDOMETER CABLE	2 - L14	6230	LIFT GATE MECHANISMS
· E 3	5000	FRONT BUMPER	2 - M 6	5540	METER COMPONENTS (COUPE) (W/O ANTI-LOCK BRAKE SYSTEM)	2 - N14	6300A	(COUPE) WINDOW GLASSES
- F 3	5005	RADIATOR GRILLE	2-C7	5540A	(444-4)	2 - C15	6330	SUNROOF
- G 3	5010A	REAR BUMPER			(COUPE) (ANTI-LOCK BRAKE SYSTEM)	- •		(COUPE)
· H 3	5030A		2 - E 7	5540B	METER COMPONENTS (CONVERTIBLE)	2 - E15	6330A	SOFT TOP (CONVERTIBLE)
-13	5040A	BODY MOULDINGS	2- 7	5560	DASHBOARD & RELATED PARTS	2 - G15	6600B	SWITCHES & RELAYS (ENGINE)
-13	5060A	SIDE PROTECTORS	2-17	5570	CONSOLE	0 116	440004	(W/O TURBO)
- K3 - K3	5100 5103	HEAD LAMPS HEAD LAMP RETRACTORS	2 - K 7	5580	VENTILATOR	2 - 115	6600BA	SWITCHES & RELAYS (ENGINE) (TURBO)
- M 3	5105	FRONT COMBINATION LAMPS	2 - C 8	5700A		2 - M15	6610	DASHBOARD SWITCHES (MANUAL OPERATING)
-C4	5110A	REAR COMBINATION LAMPS	2 - C 9	5700AA	(COUPE) FRONT SEATS	2 - N15	6611	COMBINATION SWITCH
- E 4	5120	LICENSE LAMPS				2 - C16	6612	CLUSTER SWITCH
- F 4	5125	INTERIOR LAMPS	5 - CI0	5700AB	FRONT SEATS {CONVERTIBLE} (CLOTH}	2 - D16	6615	POWER WINDOW SWITCHES
- G 4	5130	OVERHEAD CONSOLE (COUPE)	2 - F10	5700AC	FRONT SEATS	2 - E16	6620	DOOR SWITCH
- H 4	5170	ORNAMENTS			(activities) (activities)	2 - F16	6630	RELAYS & CPU (BODY)
1-14	5180	COWL & EXTRACTOR GILLES	2 - J10	5750A	REAR SEATS (CLOTH)	2 - G16	6635	HORNS
. K 4	5230	HOOD			1,000	2 - H16	6640	AUTO CRUISE CONTROL SYSTEM
l- L4	5260	TRUNK LID (CONVERTIBLE)	2 - C11	5750AA	REAR SEATS	2 - 116	6680	AUDIO SYSTEMS (RADIO & TAPE DECK)
- M 4	5310	BODY PANELS (FRONT) (COUPE)			(LEATHER)			
2 - N 4	5310A	BODY PANELS (FRONT)	2 - H11	5790A	SEAT BELTS			
		(CONVERTIBLE)	2 - 311	5800A	FRONT DOORS (COUPE)			
2 - C 5	5320	BODY PANELS (FENDER & WHEEL APRON) (COUPE)	2 - K11	5800AA	FRONT DOORS			
2 - D 5	5320B	BODY PANELS (FENDER & WHEEL APRON)			(CONVERTIBLE)			
2 · E 5	5330	(CONVERTIBLE) BODY PANELS (DASH & COWL PANEL)	2 - C12	5830A	FRONT DOOR MECHANISMS			
2 · F 5	5340A	BODY PANELS (SIDE)		COOCI	(COUPE)			
		(COUPE)	2 - H12	5830AA	FRONT DOOR MECHANISMS (CONVERTIBLE)			
2 · H 5	5340AA	BODY PANELS (SIDE) (CONVERTIBLE)	2 - C13	5840A	FRONT DOOR TRIMS & RELATED PARTS			
2 - K 5	5360A	BODY PANELS (ROOF)			(COUPE)			
	1	(COUPE)	2 - K13	5840AB	FRONT DOOR TRIMS & RELATED PARTS [CONVERTIBLE]			
2 - L 5	5370	BODY PANELS (FLOOR) (COUPE)	2 - N13	6100	HEATER			
2 - M 5	5370A	BODY PANELS (FLOOR)	2 - C14	6110	HEATER UNIT COMPONENTS			
	5000	(CONVERTIBLE)	2 - D14	6115	HEATER CONTROLS COMPONENTS			
2.60	5390	FLOOR ATTACHMENTS (COUPE)	2 - E14	6120	HEATER BLOWER COMPONENTS			
2 - E 6	5390A	FLOOR ATTACHMENTS (CONVERTIBLE)	2 - F14	6130	AIR CONDITIONER W/O AIR CONDITIONER			
2 - G 6	5500	DASHBOARD EQUIPMENTS	2 - G14	6132A	1			
2-16	5500A	(COUPE) (W/O ANTI-LOCK BRAKE SYSTEM) DASHBOARD EQUIPMENTS	2 - 114	6142A	COMPRESSOR MOUNTING KIT, COMPRESSOR/CLUTCH ASSEMBLY & REPAIR PARTS			
		(COUPE) (ANTI-LOCK BRAKE SYSTEM)	2 - J14	6152A	EVAPORATOR PACKAGE			
2 - 1 6	5500B	DASHBOARD EQUIPMENTS (CONVERTIBLE)	2 - K14	6200	UFT GATE			
2 - K 6	5520	METER HOOD				l	1	

2 - B11

(THIS ILLUSTRATION CONSISTS OF (PAGES)

(THIS ILLUSTRATION CONSISTS OF 4 PAGES)





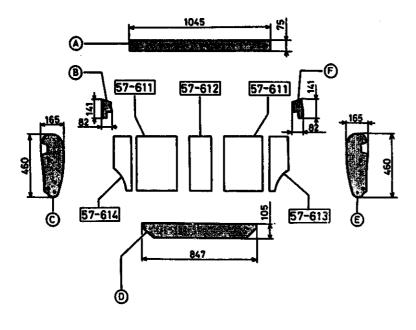
TRIM REAR BACK

(THIS ILLUSTRATION CONSISTS OF 4 PAGES)

(NOTES)

A. PARTS INDICATED AS ARE MADE OF VINYL. B. LEATHER PATCHES ARE AVAILABLE FROM YOUR

MAZDA DISTRIBUTORS UNDER DIFFERENT PART NUMBER THAN INDICATED. PLEASE REFER TO PARTS BULLETIN FOR DETAILS.



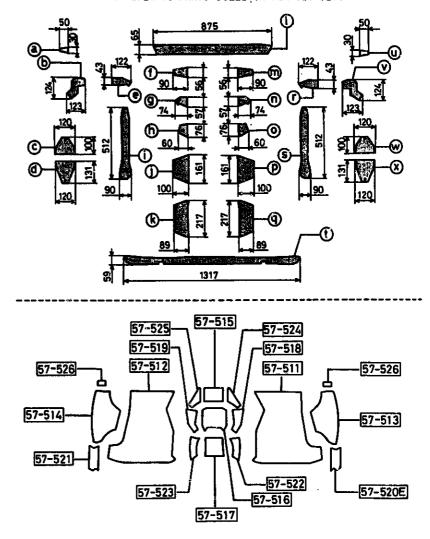
TRIM REAR CUSHION

(THIS ILLUSTRATION CONSISTS OF 4 PAGES)

(NOTES)

A. PARTS INDICATED AS ARE MADE OF VINYL.
B. LEATHER PATCHES ARE AVAILABLE FROM YOUR

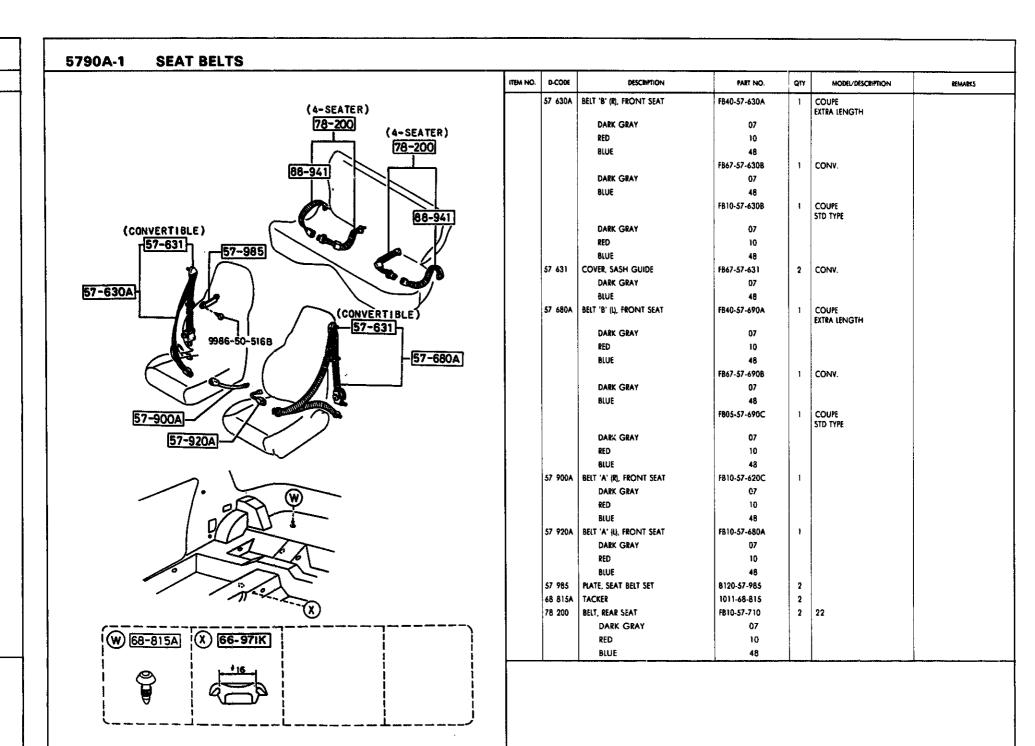
MAZDA DISTRIBUTORS UNDER DIFFERENT PART NUMBER THAN INDICATED. PLEASE REFER TO PARTS BULLETIN FOR DETAILS.

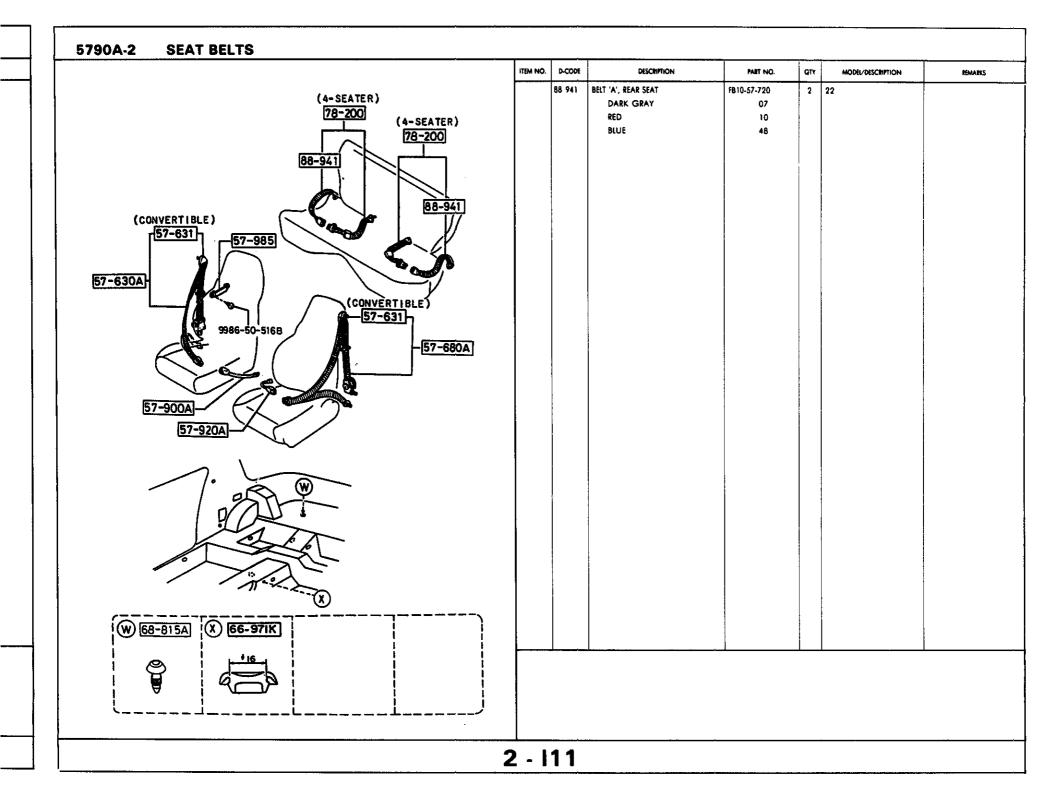


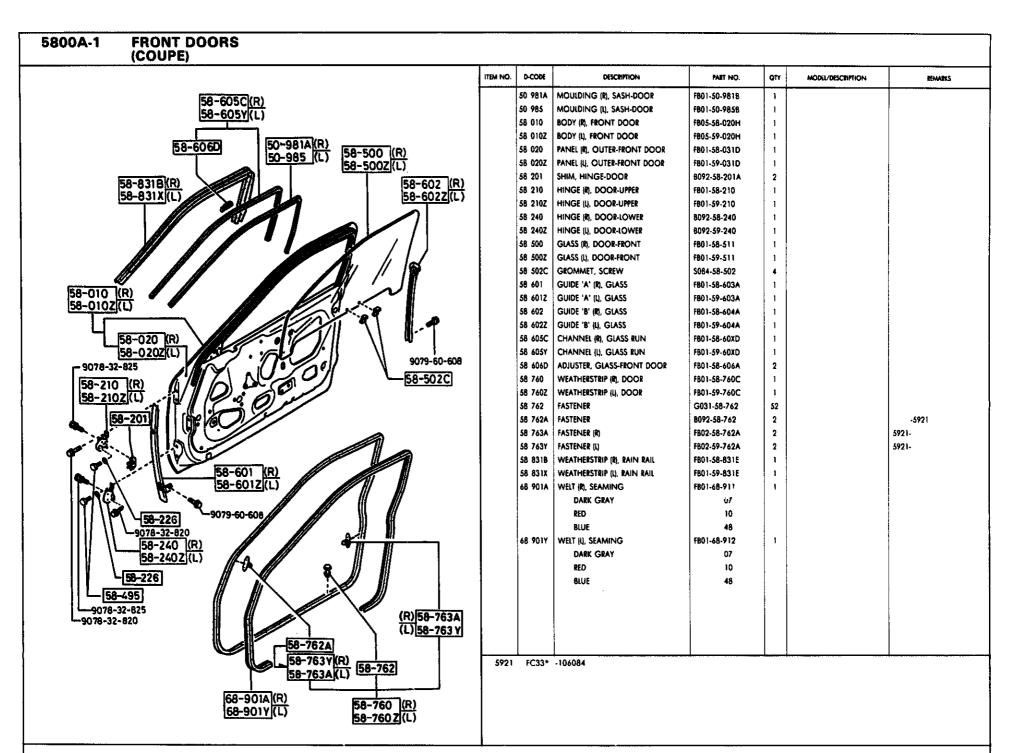
		ITEM NO.	D-CODE	DESCRIPTION	PART NO.	QTY	MODEL/DESCRIPTION	REMARKS
			57 200	CUSHION, REAR SEAT	FB41-57-200	1	•	
				DARK GRAY	07			
				RED	10			
				BLUE	48			
			57 250	BACK, REAR SEAT	FB41-57-25Y	1 1		
				DARK GRAY	07			
				RED	10			
				BLUE	48			
			57 510D	STRIKER, RR. SEAT CUSHION	FB10-57-510	2		
			57 511	TRIM NO. 1, CUSHION-REAR	FB10-57-511	1		
				DARK GRAY	07			
			ļ	RED	10] [
				BLUE	48			
			57 512	TRIM NO. 2, CUSHION REAR	FB10-57-512	1		
				DARK GRAY	07			
				RED	10			
				BLUE	48			
			57 513	TRIM NO. 3, CUSHION-REAR	FB10-57-513	1		
				DARK GRAY	07			
				RED	10			
				8LUE	48 *			
			57 514	TRIM NO. 4, CUSHION-REAR	FB10-57-514	1		
				DARK GRAY	07			
	DEE II I IICTBATION /C AT EDANG A OGA		ĺ	RED	10			
•	SEE ILLUSTRATION/S AT FRAME 2 - C11			BLUE	48			
			57 515	TRIM NO. 5, CUSHION-REAR	FB10-57-515	1		
				DARK GRAY	07	l i		
				RED	10			
		ļ		BLUE	48			
		- 1	57 516	TRIM NO. 6, CUSHION-REAR	FB10-57-516	1		
		İ		DARK GRAY	07			
				RED	10			
				BLUE	48			
			5/ 517	TRIM NO. 7, CUSHION-REAR	FB10-57-517	1 1		
				DARK GRAY	07			
				RED	10			
		ļ	67 510	TRIM NO. 8, CUSHION-REAR	48 FR10 67 618	\mid , \mid		
		1	37 310	DARK GRAY	FB10-57-518 07	1		
				RED RED	I			
				; RCD	10	1 1	1	

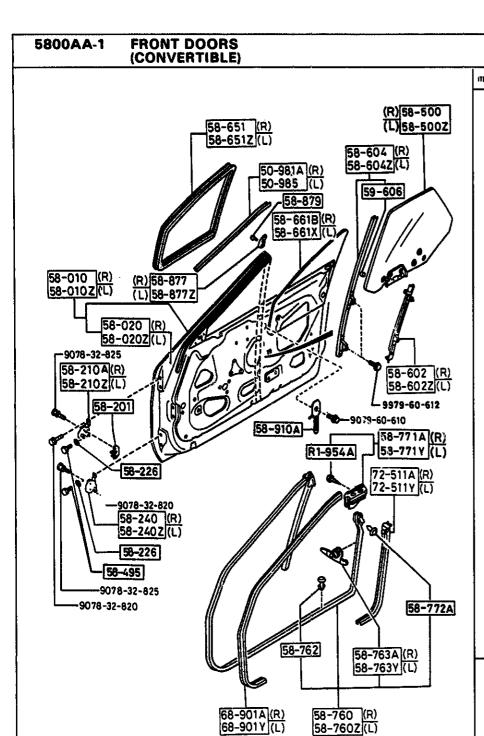
SEE ILLUSTRAT			57 519 57 520E 57 521 57 522 57 523	TRIM NO. 9, CUSHION-REAR DARK GRAY RED BLUE TRIM NO. 10, CUSHION-REAR DARK GRAY RED BLUE TRIM NO. 11, CUSHION-REAR DARK GRAY RED BLUE TRIM NO. 12, CUSHION-REAR DARK GRAY RED BLUE TRIM NO. 13, CUSHION-REAR DARK GRAY RED BLUE TRIM NO. 13, CUSHION-REAR DARK GRAY RED BLUE	FB10-57-519 07 10 48 FB10-57-520 07 10 48 FB10-57-521 07 10 48 FB10-57-522 07 10 48 FB10-57-523 07 10 48	1 1 1 1 1 1 1 1 1 1 1 1 1 1 1 1 1 1 1		REMAR
SEE ILLUSTRAT			57 520E 57 521 57 522 57 523	DARK GRAY RED BLUE TRIM NO. 10, CUSHION-REAR DARK GRAY RED BLUE TRIM NO. 11, CUSHION-REAR DARK GRAY RED BLUE TRIM NO. 12, CUSHION-REAR DARK GRAY RED BLUE TRIM NO. 12, CUSHION-REAR DARK GRAY RED BLUE TRIM NO. 13, CUSHION-REAR DARK GRAY RED	07 10 48 FB10-57-520 07 10 48 FB10-57-521 07 10 48 FB10-57-522 07 10 48 FB10-57-523	1		
SEE ILLUSTRAT			57 521 57 522 57 523	RED BLUE TRIM NO. 10, CUSHION-REAR DARK GRAY RED BLUE TRIM NO. 11, CUSHION-REAR DARK GRAY RED BLUE TRIM NO. 12, CUSHION-REAR DARK GRAY RED BLUE TRIM NO. 13, CUSHION-REAR DARK GRAY RED BLUE TRIM NO. 13, CUSHION-REAR	10 48 FB10-57-520 07 10 48 FB10-57-521 07 10 48 FB10-57-522 07 10 48 FB10-57-523 07	1		
SEE ILLUSTRAT			57 521 57 522 57 523	BLUE TRIM NO. 10, CUSHION-REAR DARK GRAY RED BLUE TRIM NO. 11, CUSHION-REAR DARK GRAY RED BLUE TRIM NO. 12, CUSHION-REAR DARK GRAY RED BLUE TRIM NO. 13, CUSHION-REAR DARK GRAY RED BLUE TRIM NO. 13, CUSHION-REAR DARK GRAY	48 FB10-57-520 07 10 48 FB10-57-521 07 10 48 FB10-57-522 07 10 48 FB10-57-523 07 10	1		
SEE ILLUSTRAT			57 521 57 522 57 523	TRIM NO. 10, CUSHION-REAR DARK GRAY RED BLUE TRIM NO. 11, CUSHION-REAR DARK GRAY RED BLUE TRIM NO. 12, CUSHION-REAR DARK GRAY RED BLUE TRIM NO. 13, CUSHION-REAR DARK GRAY RED BLUE TRIM NO. 13, CUSHION-REAR DARK GRAY RED	FB10-57-520 07 10 48 FB10-57-521 07 10 48 FB10-57-522 07 10 48 FB10-57-523 07 10	1		
SEE ILLUSTRAT			57 521 57 522 57 523	DARK GRAY RED BLUE TRIM NO. 11, CUSHION-REAR DARK GRAY RED BLUE TRIM NO. 12, CUSHION-REAR DARK GRAY RED BLUE TRIM NO. 13, CUSHION-REAR DARK GRAY RED BLUE TRIM NO. 13, CUSHION-REAR	07 10 48 FB10-57-521 07 10 48 FB10-57-522 07 10 48 FB10-57-523 07	1		
SEE ILLUSTRAT			57 522 57 523	RED BLUE TRIM NO. 11, CUSHION-REAR DARK GRAY RED BLUE TRIM NO. 12, CUSHION-REAR DARK GRAY RED BLUE TRIM NO. 13, CUSHION-REAR DARK GRAY RED BLUE TRIM NO. 13, CUSHION-REAR	10 48 FB10-57-521 07 10 48 FB10-57-522 07 10 48 FB10-57-523 07	1		
SEE ILLUSTRAT			57 522 57 523	TRIM NO. 11, CUSHION-REAR DARK GRAY RED BLUE TRIM NO. 12, CUSHION-REAR DARK GRAY RED BLUE TRIM NO. 13, CUSHION-REAR DARK GRAY RED	48 FB10-57-521 07 10 48 FB10-57-522 07 10 48 FB10-57-523 07 10	1		
SEE ILLUSTRAT			57 522 57 523	DARK GRAY RED BLUE TRIM NO. 12, CUSHION-REAR DARK GRAY RED BLUE TRIM NO. 13, CUSHION-REAR DARK GRAY RED	07 10 48 FB10-57-522 07 10 48 FB10-57-523 07	1		
SEE ILLUSTRAT			57 523	DARK GRAY RED BLUE TRIM NO. 12, CUSHION-REAR DARK GRAY RED BLUE TRIM NO. 13, CUSHION-REAR DARK GRAY RED	07 10 48 FB10-57-522 07 10 48 FB10-57-523 07			
SEE ILLUSTRAT			57 523	RED BLUE TRIM NO. 12, CUSHION-REAR DARK GRAY RED BLUE TRIM NO. 13, CUSHION-REAR DARK GRAY RED	10 48 FB10-57-522 07 10 48 FB10-57-523 07			
SEE ILLUSTRAT			57 523	BLUE TRIM NO. 12, CUSHION-REAR DARK GRAY RED BLUE TRIM NO. 13, CUSHION-REAR DARK GRAY RED	48 FB10-57-522 07 10 48 FB10-57-523 07			
SEE ILLUSTRAT			57 523	DARK GRAY RED BLUE TRIM NO. 13, CUSHION-REAR DARK GRAY RED	FB10-57-522 07 10 48 FB10-57-523 07			
SEE ILLUSTRAT			57 523	DARK GRAY RED BLUE TRIM NO. 13, CUSHION-REAR DARK GRAY RED	07 10 48 FB10-57-523 07 10			
SEE ILLUSTRAT				RED BLUE TRIM NO. 13, CUSHION-REAR DARK GRAY RED	10 48 FB10-57-523 07 10	1		
SEE ILLUSTRAT				BLUE TRIM NO. 13, CUSHION-REAR DARK GRAY RED	48 FB10-57-523 07 10	1		
SEE ILLUSTRAT				DARK GRAY RED	07 10	1		
SEE ILLUSTRAT			57 524	RED	10			
SEE ILLUSTRAT			57 524		i			
SEE ILLUSTRAT			57 524	BLUE	48		i	
SEE ILLUSTRAT			57 524					
SEE ILLUSTRAT				TRIM NO. 14, CUSHION-REAR	FB10-57-524	1		
SEE ILLUSTRAT			1	DARK GRAY	07			
SEE ILLUSTRAT			-	RED	10			
SEE ILLUSTRAT				BLUE	48			
	ION/S AT FRAME 2 - C11	ł	57 525	TRIM NO. 15, CUSHION-REAR	FB10-57-525	1		
			i	DARK GRAY	07			
				RED	10			
				BLUE	48			
		į	57 526	TRIM NO. 16, CUSHION-REAR	FB10-57-526	2		
				DARK GRAY	07			
				RED	10			
				BLUE	48	1		
			57 550	HINGE (R), REAR BACK	FB10-57-550	1 1		
			57 560	HINGE (U, REAR BACK	FB10-57-560	1		
			57 611	TRIM NO. 1, BACK-REAR	FB10-57-611	2		
				DARK GRAY	07			
				RED	10		1	
				BLUE	48			
			57 612	TRIM NO. 2, BACK-REAR	FB10-57-612	1		
				DARK GRAY	07			
			<u> </u>	RED	10			

5750AA-5 REAR SEATS (LEATHER)							
	ITEM NO.	D-CODE	DESCRIPTION	PART NO.	QTY	MODEL/DESCRIPTION	REMARKS
		57 612 (CONT'D)	BLUE	48			***************************************
			TRIM NO. 3, BACK-REAR	FB10-57-613	1		
			DARK GRAY	07			
			RED	10			
	1		BLUE	48			
		57 614	TRIM NO. 4, BACK-REAR	FB10-57-614	1 1		
			DARK GRAY	07			
			RED	10	+ 1	İ	
		99 201	BLUE TRIM, REAR SEAT CUSHION	48	1,1		
		00 201	DARK GRAY	FB41-88-201A 07	1	İ	
			RED	10			
			BLUE	48			
		88 251	TRIM, REAR SEAT BACK	FB10-88-251	1		
			DARK GRAY	07			
	1		RED	10		j	
			BLUE	48			
			CATCH (R), RR. SEAT BACK	FB10-88-269	1		
		88 270A		8001-88-270	2		
		88 469	CATCH (U, RR. SEAT BACK	FB10-88-469	1		
SEE ILLUSTRATION/S AT FRAME 2 - C11				Ì	1 1		
		ŀ					
	i						
	ļ						
		<u> </u>	<u> </u>				
		-					
	2 - G	11					

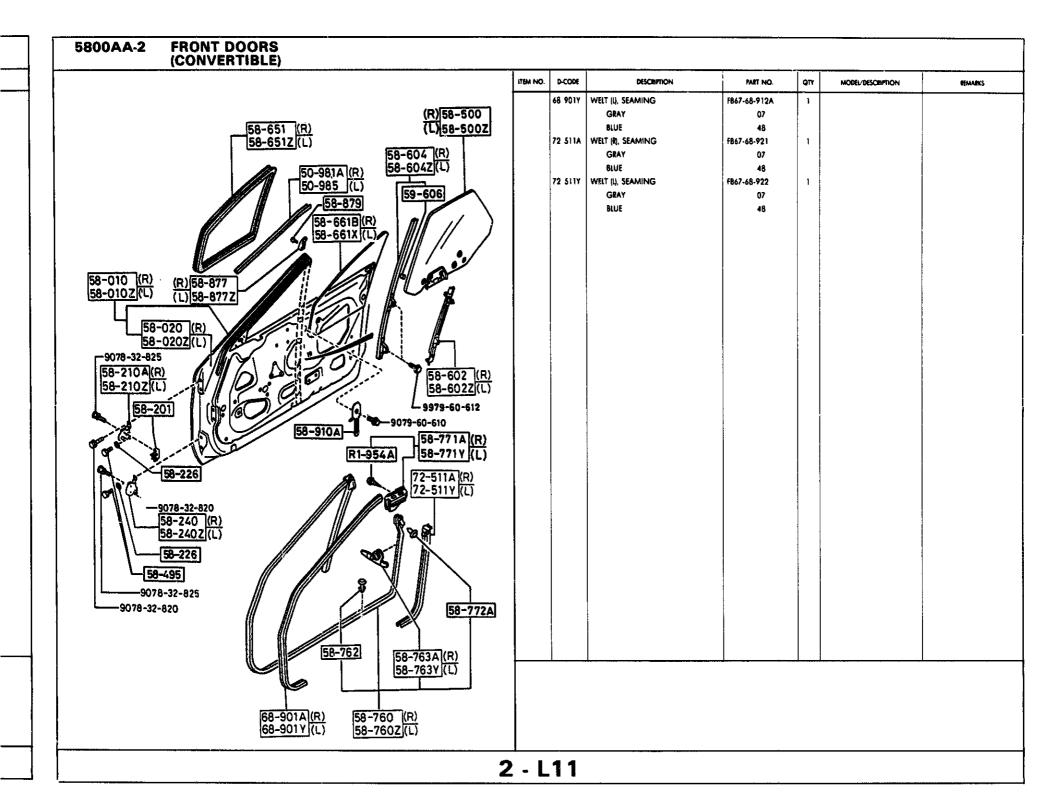






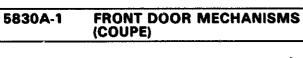


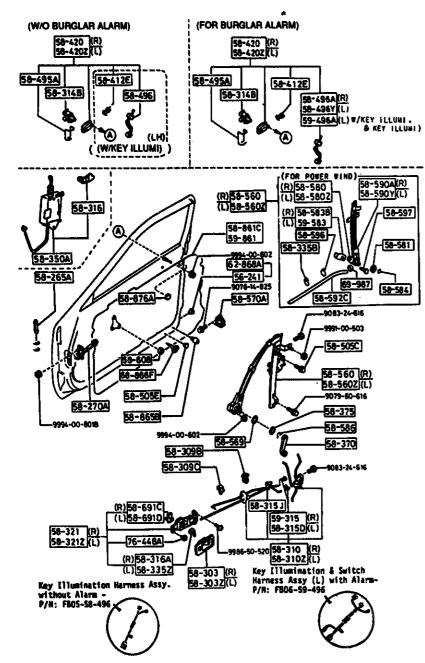
NO.	D-CODE	DESCRIPTION	PART NO.	QTY	MODEL/DESCRIPTION	REMARKS
	50 981A	MOULDING (R), SASH-DOOR	FB67-50-981	1		
		<c></c>	FB67-50-981A	1	REQUIRES PROTECTOR: FB67-58-877C	
	50 985	MOULDING (L), SASH-DOOR	F867-50-985	1		
		<c></c>	FB67-50-985A	1	REQUIRES PROTECTOR: FB67-58-877C	
	58 010	BODY (R), FRONT DOOR	FB67-58-020L	1		
	58 0 10Z	BODY (L), FRONT DOOR	FB67-59-020K	1		
	58 020	PANEL (R), OUTER-FRONT DOOR	FB67-58-031C	1		
	58 020Z	PANEL (L), OUTER-FRONT DOOR	FB67-59-031C	1		
	58 201	SHIM, HINGE-DOOR	B092-58-201	2		
	58 210	HINGE (R), DOOR-UPPER	FB01-58-210	1		
	58 210Z	HINGE (L), DOOR-UPPER	FB01-59-210	1		
	58 240	HINGE (R), DOOR-LOWER	B092-58-240	1		
	58 240Z	HINGE (L), DOOR-LOWER	B092-59-240	1		
	58 500	GLASS (R), DOOR-FRONT	FB67-58-510C	1		
	58 500Z	GLASS (U), DOOR-FRONT	FB67-59-510C	1		
		BLUE	48			
	58 602	GUIDE 'B' (R), GLASS	FB67-58-61XB	1		•
	58 602Z	GUIDE 'B' (L), GLASS	FB67-59-61XB	1		
	58 604	CHANNEL (R), DIVISION-DOOR	FB67-58-6A0A	1		
	58 604Z	CHANNEL (L), DIVISION-DOOR	FB67-59-6A0A	1		
	58 651	WEATHERSTRIP (R)	FB67-58-651	1		
	58 651Z	WEATHERSTRIP (L)	FB67-59-651	1		
	58 661B	GLASS (P), QUARTER-FRONT DOOR	FB67-58-661B	1		
	58 661X	GLASS (L), QUARTER-FRONT DOOR	FB67-59-661B	1		
	58 760	WEATHERSTRIP (R), DOOR	FB67-58-7608	1		
	58 760Z	WEATHERSTRIP (L), DOOR	FB67-59-760B	1		
	58 762	FASTENER	G031-58-762	52		
	58 763A	FASTENER (R)	FB02-58-762A	2		
	58 763Y	FASTENER (L)	FB02-59-762A	2		
	58 771	WEATHERSTRIP (R), ROOF	FB67-58-770B	1		
	58 77 IY	WEATHERSTRIP (L), CABIN SIDE	FB67-59-770F	1		
	58 772A	FASTENER	9926-40-5318	4		
	58 877	PROTECTOR (R), DOOR SASH	FB67-58-877B	1		
	58 877Z	PROTECTOR (L), DOOR SASH	FB67-59-877B	1		
	58 879	SCREW, PROTECTOR-SASH	FB67-58-879	4		
	58 910A	STOPPER, GLASS	FB67-58-910	2		
	68 901A	WELT (R), SEAMING	FB67-68-911A	1		
		GRAY	07			
		BLUE	48		1	



SECTION INDEX - BODY

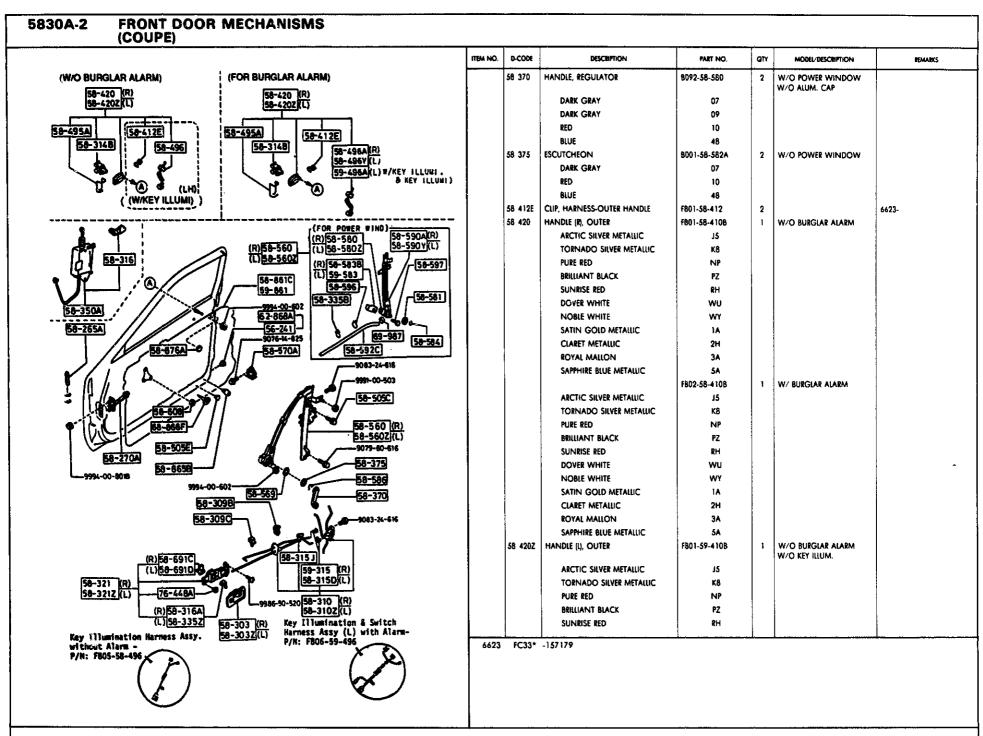
IMING CARCH	301.140.	SECTION FRAME	MARING MOCATOR	98CT. NO.	SCTION NAME	STAINING LOCATION	SECT. NO.	SECTION MAME
· C 3	0900A	KEY SETS	2 - l é	5530	SPEEDOMETER CABLE	2 - L14	6230	LIFT GATE MECHANISMS
- E 3	5000	FRONT BUMPER	2 - M 6	5540	METER COMPONENTS (COUPE) (W/O ANTI-LOCK BRAKE SYSTEM)	2 - N14	6360A	(COUPE) WINDOW: GLASSES
· F 3	5005	RADIATOR GRILLE	2-C7	5540A	METER COMPONENTS	2 - C15	6330	SUNROOF
- G 3	5010A	REAR BUMPER		CC40B	(COUPE) (ANTI-LOCK BRAKE SYSTEM)			(COUPE)
-H3	5030A 5040A	BODY MOULDINGS	2-E7	5540B	METER COMPONENTS (CONVERTIBLE)	2 - E15	6330A	SOFT TOP (CONVERTIBLE)
-13	5040A	SIDE PROTECTORS	2-F7	5560	DASHBOARD & RELATED PARTS	2 - G15	6600B	SWITCHES & RELAYS (ENGINE)
- K 3	5100	HEAD LAMPS	2-17	5570	CONSOLE	2 - J15	6600BA	(W/O TURBO) SWITCHES & RELAYS (ENGINE)
-13	5103	HEAD LAMP RETRACTORS	2 - K 7	5580	VENTILATOR	}		(TURBO)
- M 3	5105	FRONT COMBINATION LAMPS	2 - C 8	5700A	(COUPE)		6610	DASHBOARD SWITCHES (MANUAL OPERATING)
-C4	5110A	REAR COMBINATION LAMPS	2 - C 9	5700AA		2 - N15	6611	COMBINATION SWITCH
- E 4	5120	LICENSE LAMPS			(COUPE) (LEATHER)	2 - C16	6612	CLUSTER SWITCH
- F 4	5125	INTERIOR LAMPS	2 - C10	5700AB	FRONT SEATS (CONVERTIBLE) (CLOTH)	2 - D16	6615	POWER WINDOW SWITCHES
- G 4	5130	OVERHEAD CONSOLE (COUPE)	2 - F10	5700AC	FRONT SEATS	2 - £16	6620	DOOR SWITCH
- Н 4	5170	ORNAMENTS	0 110	£3.50.6	(CONVERTIBLE) (LEATHER)	2 - F16	6630	RELAYS & CPU (BODY)
-14	5180	COWL & EXTRACTOR GILLES	2 - J10	5750A	REAR SEATS (CLOTH)	2 - G16	6635	HORNS
- K 4	5230	HOOD	2 - C11	5750AA		2 - H16 2 - H16	6640 6680	AUTO CRUISE CONTROL SYSTEM
- L 4	5260	TRUNK LID (CONVERTIBLE)	2 - H11	5790A	(LEATHER) SEAT BELTS	2-110	8000	AUDIO SYSTEMS (RADIO & TAPE DECK)
- M 4	5310	BODY PANELS (FRONT) (COUPE)	2 - J11	5800A	FRONT DOORS			
- N 4	5310A	BODY PANELS (FRONT) (CONVERTIBLE)			(COUPE)			
- C 5	5320	BODY PANELS (FENDER & WHEEL APRON) (COUPE)	2 - K11	5800AA	FRONT DOORS (CONVERTIBLE)			
- D 5		BODY PANELS (FENDER & WHEEL APRON) (CONVERTIBLE)	2 - C12	5830A	FRONT DOOR MECHANISMS			
- E 5	5330	BODY PANELS (DASH & COWL PANEL)	2 - H12	5830AA	FRONT DOOR MECHANISMS			
- F S	5340A	BODY PANELS (SIDE) (COUPE)			(CONVERTIBLE)			
- H 5		BODY PANELS (SIDE) (CONVERTIBLE)	2 - C13	5840A	FRONT DOOR TRIMS & RÉLATED PARTS (COUPE)			
- K 5	5360A	BODY PANELS (ROOF) (COUPE)	2 - K13	5840AB	1 `			
1-15	5370	BODY PANELS (FLOOR) (COUPE)	2 - N13	6100	HEATER			
- M 5	5370A	BODY PANELS (FLOOR) (CONVERTIBLE)	2 - C14	6110	HEATER UNIT COMPONENTS			
- C 6	5390	FLOOR ATTACHMENTS	2 - 014	6115	HEATER CONTROLS COMPONENTS			
		(COUPE)	2 - £14	6120	HEATER BLOWER COMPONENTS			
- E 6	5390A	FLOOR ATTACHMENTS (CONVERTIBLE)	2 - F14	6130	AIR CONDITIONER [W/O AIR CONDITIONER]			
- G 6	5500	DASHBOARD EQUIPMENTS (COUPE) (W/O ANTI-LOCK BRAKE SYSTEM)	1	6132A				
2-16	5500A	DASHBOARD EQUIPMENTS (COUPE) (ANTI-LOCK BRAKE SYSTEM)	2 - 114	6142A	COMPRESSOR MOUNTING KIT, COMPRESSOR/CLUTCH ASSEMBLY & REPAIR PARTS			
2-16	5500B	DASHBOARD EQUIPMENTS	2 - J14	6152A	EVAPORATOR PACKAGE	1		
		(CONVERTIBLE)	2 - K14	6200	LIFT GATE			
2 - K 6	5520	METER HOOD		L				

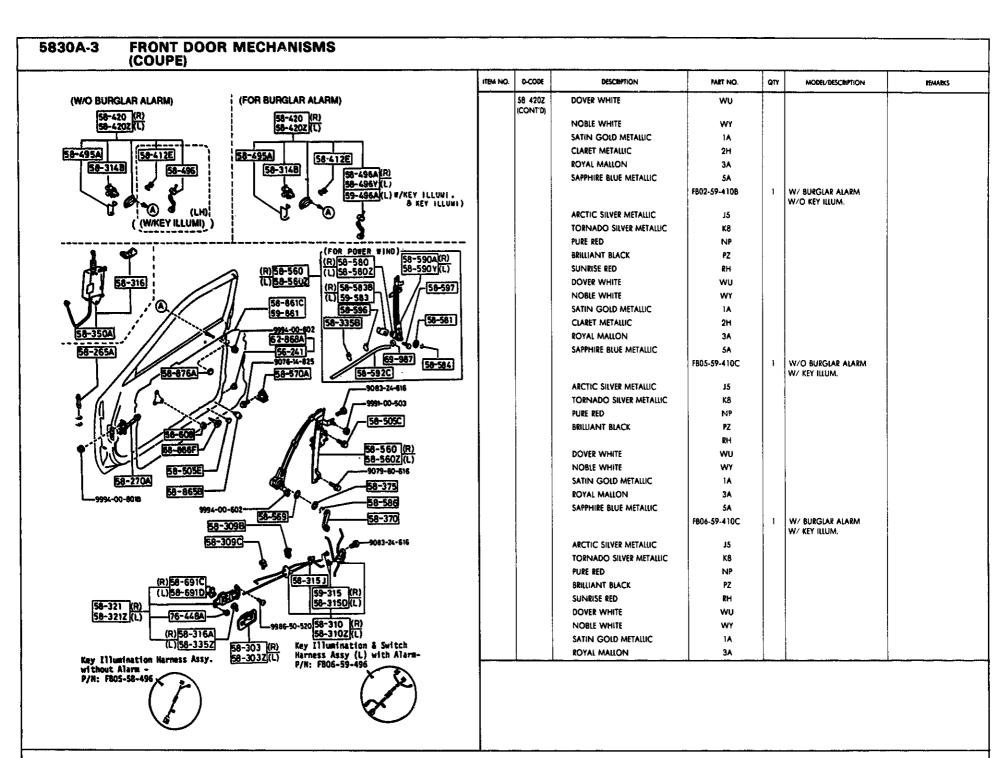




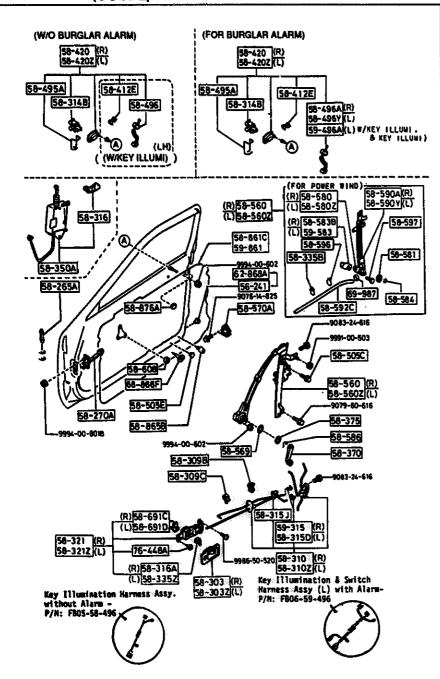
56 241 FILIG, DRAIN 0118-56-241 2 2 58 2656 FIRIN, CHECKER H240-58-265C 2 58 303 COVER (R), INNER HANDLE F801-58-3038 1 0 0 0 0 0 0 0 0 0	ITEM NO.	D-CODE	DESCRIPTION	PART NO.	QTY	MODEL/DESCRIPTION	REMARKS
SE 270A CHECKER, DOOR F801-S8-270B 2 2 58 303 COVER RI, INNEE HANDLE F801-S8-3038 1 1 1 1 1 1 1 1 1		56 241	PLUG, DRAIN	0118-56-241	2		
COVER (R), INNER HANDLE		58 265A	PIN, CHECKER	H260-58-265C			
DARK GRAY		58 270A	CHECKER, DOOR	FB01-58-2708	2		
RED 10 48 SS 3032 COYER (I), INNER HANDLE F801-59-303B 07 RED 20ARK GRAY 07 RED 10 48 SS 3098 HOLDER (IVR.), ROD-INNER F802-58-309A 2 HANDLE RIVR.), ROD-INNER F805-58-310A 1 SS 3102 LOCK (R), DOOR F805-58-310A 1 SS 3102 LOCK (R), DOOR F805-58-310A 1 SS 3102 LOCK (R), DOOR F805-58-310A 1 SS 315D CLIP R) G039-58-315 4 SS 315D CLIP R) G039-58-315 4 SS 316A CLIP B093-58-351 1 SS 316A CLIP B093-58-351 1 SS 316A CLIP B093-58-351 1 SS 316A CLIP B093-58-351 1 SS 316A CLIP B093-58-351 1 SS 316A CLIP B093-58-351 1 SS 316A CLIP B093-58-351 1 SS 316A CLIP B093-58-351 1 SS 316A CLIP B093-58-330B 1 DARK GRAY 07 RED 10 BULE 48 SS 321Z HANDLE (R), INNER F801-58-330B 1 DARK GRAY 07 RED 10 BULE 48 SS 321Z HANDLE (L), INNER F801-59-330B 1 DARK GRAY 07 RED 10 BULE 48 SS 321Z HANDLE (L), INNER F801-59-330B 1 DARK GRAY 07 RED 10 BULE 48 SS 321Z HANDLE (L), INNER F801-59-330B 1 DARK GRAY 07 RED 10 BULE 48 SS 321Z HANDLE (L), INNER F801-59-330B 1 DARK GRAY 07 RED 10 BULE 48 SS 321Z HANDLE (L), INNER F801-59-330B 1 DARK GRAY 07 RED 10 BULE 48 SS 321Z HANDLE (L), INNER F801-59-330B 1 DARK GRAY 07 RED 10 BULE 48 SS 321Z HANDLE (L), INNER HANDLE F801-59-333S 1 SS 335Z CLIP (L), INNER HANDLE F801-59-333S 1 SS 335Z CLIP (L), INNER HANDLE F801-59-333S 1 SS 335Z CLIP (L), INNER HANDLE F801-59-335S 1		58 303	COVER (R), INNER HANDLE	FB01-58-3038	1		
BILLE 48 58 3032 COYER ILI, INNER HANDLE F801-59-303B 1 DARK GRAY 07 RED 10 BILLE 48 58 309B HOLDER IUP1, ROD-INNER F802-58-309 2 HOLDER IUWR1, ROD-INNER F801-58-309A 2 HOLDER IUWR1, ROD-INNER F801-58-310A 1 58 3102 IOCK (R), DOOR F805-59-310A 1 58 3118 IOCK (R), DOOR F805-59-310A 1 58 315D CLIP (R) G939-58-315 4 W//O COMPACT DISC 58 316 CLIP HO01-58-315 2 CLIP HO01-58-315 2 CLIP B903-58-351 1 58 316A CLIP B903-58-351 1 58 316A SI CLIP B903-58-351 1 58 316 DARK GRAY 07 RED 10 BILLE 48 F802-58-330A 1 W//O BURGLAR ALARM DARK GRAY 07 RED 10 BILLE 48 F802-58-330A 1 W//O BURGLAR ALARM DARK GRAY 07 RED 10 BILLE 48 F802-59-330A 1 W//O BURGLAR ALARM DARK GRAY 07 RED 10 BILLE 48 F802-59-330A 1 W//O BURGLAR ALARM DARK GRAY 07 RED 10 BILLE 48 F802-59-330A 1 W//O BURGLAR ALARM DARK GRAY 07 RED 10 BILLE 48 F802-59-330A 1 W//O BURGLAR ALARM DARK GRAY 07 RED 10 BILLE 48 F802-59-330A 1 W//O BURGLAR ALARM DARK GRAY 07 RED 10 BILLE 48 F802-59-330A 1 W//O BURGLAR ALARM DARK GRAY 07 RED 10 BILLE 48 F802-59-330A 1 W//O BURGLAR ALARM DARK GRAY 07 RED 10 BILLE 48 F802-59-330A 1 W//O BURGLAR ALARM DARK GRAY 07 RED 10 BILLE 48 F802-59-330A 1 W//O BURGLAR ALARM DARK GRAY 07 RED 10 BILLE 48 F802-59-330A 1 W//O BURGLAR ALARM			DARK GRAY	07			
S8 3032 COYER (II, INNER HANDLE DARK GRAY RED 10 DARK GRAY BULE 48 BULE 48 BULE 48 BULE 48 BULE 48 BULE 48 BULE 48 BULE 48 BULE 64			RED	10			
DARK GRAY RED BLUE 48 58 309B HOLDER (UP), ROD-INNER FB02-58-309 HANDLE 58 310 LOCK (R), DOOR FB05-58-310A 58 3102 LOCK (R), DOOR FB05-58-310A 58 3102 LOCK (R), DOOR FB05-58-310A 58 314B LOCK (R), DOOR FB05-58-310A 58 315D CLIP (R) G030-58-315 CLIP (R) B093-58-351 58 316 CLIP B093-58-351 58 316 CLIP B093-58-351 58 316 CLIP B093-58-351 58 316 CLIP B093-58-351 58 316 CLIP B093-58-351 TO DARK GRAY TO RED TO DARK GRAY TO RED TO DARK GRAY TO RED TO DARK GRAY TO RED TO DARK GRAY TO RED TO DARK GRAY TO RED TO DARK GRAY TO RED TO DARK GRAY TO RED TO DARK GRAY TO RED TO DARK GRAY TO RED TO DARK GRAY TO RED TO DARK GRAY TO RED TO DARK GRAY TO RED TO DARK GRAY TO RED TO DARK GRAY TO RED TO DARK GRAY TO TO TO TO TO TO TO TO TO TO TO TO TO T			BLUE	48	}		
RED 10 48 48 58 3098 HOLDER (UP.), ROD-INNER FB02-58-309 2		58 3032	COVER (L), INNER HANDLE	FB01-59-303B] 1		
BILUE			DARK GRAY	07			
S8 3098		İ	RED	10	1		
## HANDLE HOUDER (ILVIR.), ROD-INNER F801-58-309A 2			BLUE	48			
HANDLE 58 310 58 310 58 3102 58 3148 JOINT G030-58-310A 1 58 315D CLIP (R) G030-58-315 58 315J CLIP H001-58-315 58 316A CUP B093-58-351 TOP RED BIUE BUE HANDLE (R), INNER DARK GRAY DARK GRAY DARK GRAY BUE HANDLE (R), INNER DARK GRAY DARK COLLAR LARM DARK COLLAR LARM DARK COLLAR LARM DARK COLLAR LARM DARK COLLAR LARM D		58 309B		FB02-58-309	2		
S8 3102 LOCK (L), DOOR		58 309C		FB01-58-309A	2		
58 3148 JOINT H043-72-411 2 CIP (R) G030-58-315 4 W/O COMPACT DISC W/ COMPACT		58 310	LOCK (R), DOOR	FB05-58-310A	1		
S8 315D CLIP (R) G030-58-315 4 W/O COMPACT DISC		58 3102	LOCK (L), DOOR	F805-59-310A	1		
SS 315J CLIP		58 314B	JOINT	H043-72-411	2		
S8 315J CLIP		58 315D	CLIP (R)	G030-58-315	4	W/O COMPACT DISC	
S8 316 CLIP					5	W/ COMPACT DISC	
SB 316A Clip		58 315J	CLIP	H001-58-315	2		
SB 321		58 316	CLIP	8093-58-351	ī		7701-
DARK GRAY RED BLUE BLUE FB02-58-330A DARK GRAY RED BLUE 48 FB01-59-330B M/O BURGLAR ALARM TO BURGLAR ALARM W/O BURGLAR ALARM W/O BURGLAR ALARM W/O BURGLAR ALARM W/O BURGLAR ALARM W/O BURGLAR ALARM W/O BURGLAR ALARM W/O BURGLAR ALARM W/O BURGLAR ALARM W/O BURGLAR ALARM DARK GRAY TO TO TO TO TO TO TO TO TO TO TO TO TO T		58 316A	CLIP	8001-59-335	1		
RED		58 321	HANDLE (R), INNER	FB01-58-330B	1	W/O BURGLAR ALARM	
BLUE			DARK GRAY	07			:
DARK GRAY 07 10 8 8 8 8 8 8 8 8 8			RED	10	-		
DARK GRAY RED BLUE 48 58 321Z HANDLE (I), INNER DARK GRAY RED BLUE 48 FB01-59-330B 1 W/O BURGLAR ALARM W/ BURGLAR ALARM DARK GRAY 07 RED 48 FB02-59-330A 1 W/ BURGLAR ALARM 07 RED 10 BLUE 48 58 335Z CLIP (I), INNER HANDLE FB01-58-335 1 58 350A ACTUATOR (R), POWER LOCK FB06-58-350A 1			BLUE	48			
RED 10 48 W/O BURGLAR ALARM 58 321Z HANDLE (L), INNER FB01-59-330B 1 W/O BURGLAR ALARM DARK GRAY 07 10 BLUE 48 FB02-59-330A 1 W/ BURGLAR ALARM DARK GRAY 07 W/ BURGLAR ALARM DARK GRAY 07 RED 10 BLUE 48 CLIP (L), INNER HANDLE FB01-58-335 1 ACTUATOR (R), POWER LOCK FB06-58-350A 1 B				FB02-58-330A	1	W/ BURGLAR ALARM	
BLUE			DARK GRAY	07			
S8 321Z			RED	10			
DARK GRAY 07 RED 10 BLUE 48 FB02-59-330A 1 W/ BURGLAR ALARM DARK GRAY 07 RED 10 BLUE 48 58 335Z CLIP (L), INNER HANDLE FB01-58-335 1 58 350A ACTUATOR (R), POWER LOCK FB06-58-350A 1			BLUE	48			
RED 10 48 FB02-59-330A 1 W/ BURGLAR ALARM DARK GRAY 07 10 BLUE 48 CLIP (以, INNER HANDLE FB01-58-335 1 58 350A ACTUATOR (例, POWER LOCK FB06-58-350A 3 1 5 5 5 5 5 5 5 5 5 5 5 5 5 5 5 5 5 5		58 321Z	HANDLE (L), INNER	FB01-59-330B	1	W/O BURGLAR ALARM	
BLUE 48 FB02-59-330A 1 W/ BURGLAR ALARM DARK GRAY 07 10 10 BLUE 48 CLIP (I), INNER HANDLE FB01-58-335 1 58 350A ACTUATOR (R), POWER LOCK FB06-58-350A 3			DARK GRAY	07			
DARK GRAY		İ	RED	10			
DARK GRAY 07 RED 10 BLUE 48 58 335Z CLIP (I), INNER HANDLE FB01-58-335 1 ACTUATOR (R), POWER LOCK FB06-58-350A 3			BLUE	_	-		
RED 10 8BUE 48 58 335Z CLIP (I), INNER HANDLE FB01-58-335 1 ACTUATOR (R), POWER LOCK FB06-58-350A 1					1	W/ BURGLAR ALARM	
BLUE			DARK GRAY	07			
58 335Z CLIP (I), INNER HANDLE F801-58-335 1 58 350A ACTUATOR (R), POWER LOCK F806-58-350A 1					1		
58 350A ACTUATOR (R), POWER LOCK F806-58-350A 1			BLUE				
			**	1	- 1		
		58 350A	ACTUATOR (R), POWER LOCK	FB06-58-350A	1		

7701 FC33* -550169

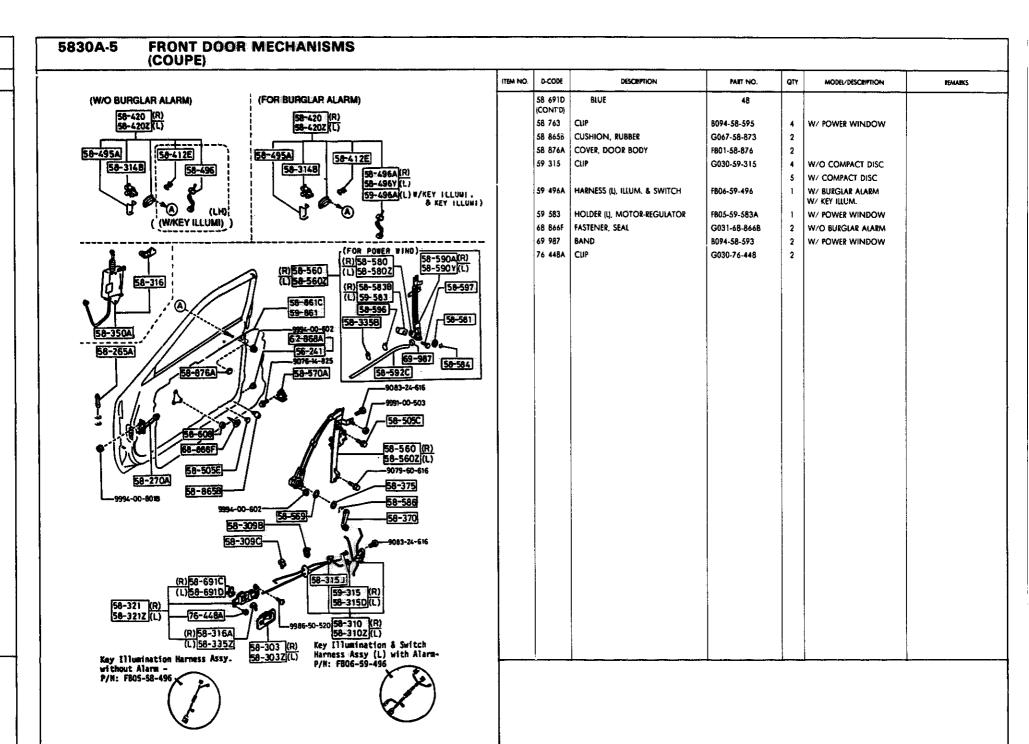


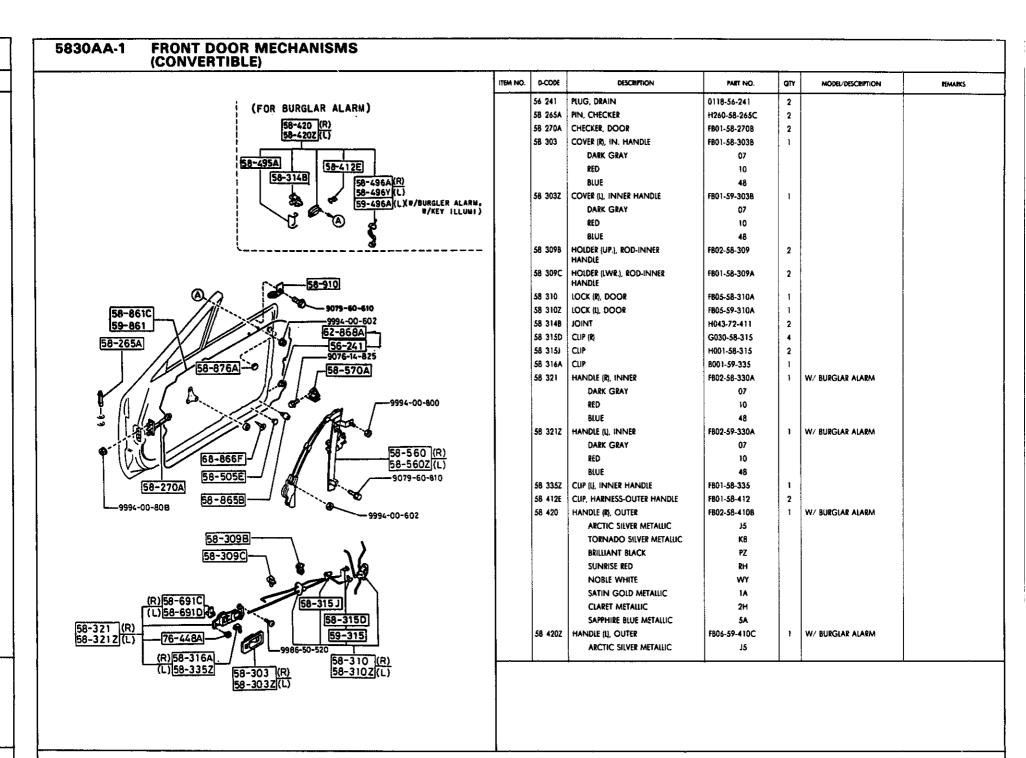


5830A-4 FRONT DOOR MECHANISMS (COUPE)

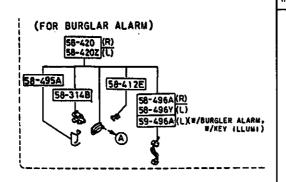


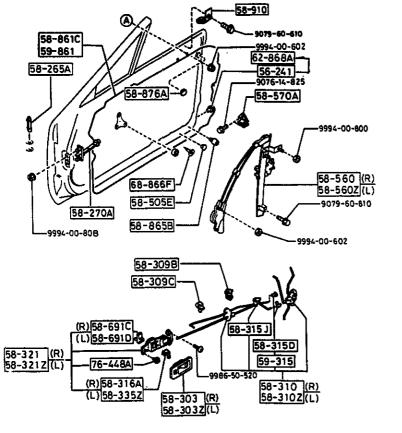
A NO.	D-CODE	DESCRIPTION	PART NO.	QΤΥ	MODEL/DESCRIPTION	PEMARKS
	58 420Z (CONT'D)	SAPPHIRE BLUE METALLIC	5A			
	58 495A	RETAINER, LOCK CYLINDER	FB01-58-495	2		
	58 496	HARNESS, KEY ILLUMINATION	FB05-58-496	1	W/O BURGLAR ALARM W/ KEY ILLUM.	
	58 496A	SWITCH (R), LOCK-CYLINDER	FB03-58-496	1	W/ BURGLAR ALARM	
	58 496Y	SWITCH (L), LOCK-CYLINDER	FB03-59-496	1	W/ BURGLAR ALARM	
	58 505C	SCREW, WINDOW REGULATOR	8092-58-505	4		
	58 505E	CAP	8092-58-355	2		
	58 560	REGULATOR (R), WINDOW	FB01-58-560E	1	W/O POWER WINDOW	
			FB05-58-560J	1	W/ POWER WINDOW	
	58 5602	REGULATOR (L), WINDOW	FB01-59-560E	1	W/O POWER WINDOW	
			FB05-59-560J	1	W/ POWER WINDOW	
	58 570A	STRIKER	B001-58-361	2		
	58 580	MOTOR (R), WINDOW	FB05-58-58X	1	W/ POWER WINDOW	
	58 580Z	MOTOR (L), WINDOW	FB05-59-58X	1	W/ POWER WINDOW	
	58 581	SPROCKET, REGULATOR GUIDE	F805-58-581	2	W/ POWER WINDOW	
	58 583B	HOLDER (R), MOTOR-REGULATOR	FB05-58-583A	1	W/ POWER WINDOW	
	58 584	RING 'C', SPROCKET-REGULATOR	8094-58-584	2	W/ POWER WINDOW	
	58 586	RING, SNAP	8001-58-585	2	W/O POWER WINDOW	
	58 590A	GUIDE (R), REGULATOR-POWER WINDOW	FB05-58-590B	1	W/ POWER WINDOW	
	58 590Y	GUIDE (L), REGULATOR-POWER WINDOW	FB05-59-590B	1	W/ POWER WINDOW	
	58 592C	TUBE, REGULATOR GUIDE	FB05-58-592	2	W/ POWER WINDOW	
	58 596	CLIP, TUBE-REGULATOR GUIDE	FB05-58-596	4	W/ POWER WINDOW	
	58 597	BOLT, COVER-REGULATOR GUIDE	FB05-58-597	6	W/ POWER WINDOW	
	58 608	PAD	B092-58-863A	2	W/O POWER WINDOW	
	58 691C	KNOB (R), DOOR LOCK	FB01-58-316B	1	W/O BURGLAR ALARM	1
		DARK GRAY	07			
	ļ	RED	10			
		BLUE	48			
]		FB02-58-316A	1	W/ BURGLAR ALARM	
		DARK GRAY	07			
		RED	10			
		BLUE	48			
	58 691D	KNOB (L), DOOR LOCK	F801-59-316B	1	W/O BURGLAR ALARM	
		DARK GRAY	07			
		RED	10			
		BLUE	48			
			FB02-59-316A	1	W/ BURGLAR ALARM	
		DARK GRAY	07			
		RED	10			





5830AA-2 FRONT DOOR MECHANISMS (CONVERTIBLE)



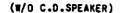


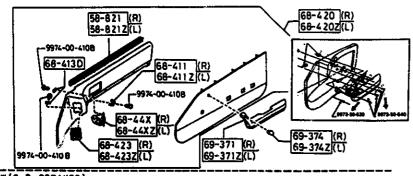
ITEM NO.	D-CODE	DESCRIPTION	PART NO.	QTY	MODEL/DESCRIPTION	REMARKS
	58 420Z (CONT'D)	TORNADO SILVER METALLIC	K8			
		BRILLIANT BLACK	PZ			
		SUNRISE RED	RH			
		NOBLE WHITE	WY			
		SATIN GOLD METALLIC	1A			
		CLARET METALLIC	2H			
		SAPPHIRE BLUE METALLIC	5A			
	58 495A	RETAINER, LOCK CYLINDER	FB01-58-495	2		
	58 496	HARNESS, KEY ILLUMINATION	FB05-58-496	1		
	58 496A	SWITCH (R), LOCK-CYLINDER	FB03-58-496	1	W/ BURGLAR ALARM	
	58 496Y	SWITCH (L), LOCK-CYLINDER	FB03-59-496	1	W/ BURGLAR ALARM	
	58 505E	CAP	8092-58-355	2		
	58 560	REGULATOR (R), WINDOW	FB67-58-560B	1		
	58 5602	REGULATOR (L), WINDOW	FB67-59-560B	1		
	58 570A	STRIKER	8001-58-361A	2		
	58 691C	KNOB (R), DOOR LOCK	FB02-58-316A	1	W/ BURGLAR ALARM	
		DARK GRAY	07			
		RED	10			
		BLUE	48			
	58 691D	KNOB (L), DOOR LOCK	FB02-59-316A	1	W/ BURGLAR ALARM	
		DARK GRAY	07			
		RED	10			
		BLUE	48			
	58 865B	CUSHION, RUBBER	G067-58-873	2		
	58 876A	COVER, DOOR BODY	FB01-58-876	2		
	58 910	STOPPER, GLASS	H272-58-911	2		
	59 315	Cup	G030-59-315	4		
	59 496A	HARNESS (L), ILLUM. & SWITCH	FB06-59-496	1	W/ BURGLAR ALARM	
	68 866F	FASTENER, SEAL	G031-68-866B	- 1		
	76 448A	CLIP	G030-76-448	2		
				1		
				ŀ		
				į		

SECTION INDEX -- BODY

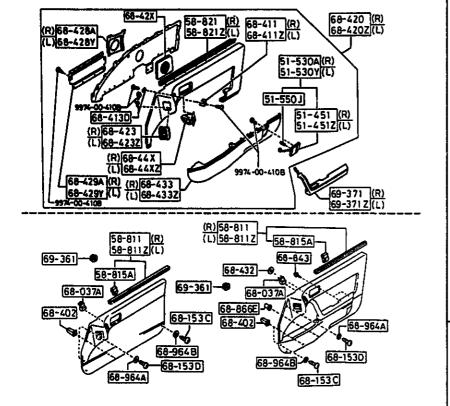
STATING LOCKTON	98CT. NO.	SCRON IMAG	STATING LOCATION	SECT. NO.	SECTION NAME	STATENG LOCATION	98CT. NQ.	SKTION NAME
· C 3	0900A	KEY SETS	2-16	5530	SPEEDGMETER CABLE	2 - L14	6230	LIFT GATE MECHANISMS
- E 3	5000	FRONT BUMPER	2 - M 6	5540	METER COMPONENTS	 		(COUPE)
2 - F 3	5005	RADIATOR GRILLE	2-C7	5540A	(COUPE) (W/O ANTI-LOCK BRAKE SYSTEM) METER COMPONENTS	2 - N14	6300A	WINDOW GLASSES
- G 3	5010A	REAR BUMPER	2.07	33407	[COUPE] (ANTI-LOCK BRAKE SYSTEM)	2 - C15	6330	SUNROOF (COUPE)
?-H3 ?-I3	5030A 5040A	WINDOW MOULDINGS BODY MOULDINGS	2 - E 7	5540B	METER COMPONENTS [CONVERTIBLE]	2 - E15	6330A	SOFT TOP (CONVERTIBLE)
2 - 13	5060A	SIDE PROTECTORS	2-F7	5560	DASHBOARD & RELATED PARTS	2 - G15	6600B	SWITCHES & RELAYS (ENGINE)
. K 3	5100	HEAD LAMPS	2-17	5570	CONSQLE			(W/O TURBO)
2-13	5103	HEAD LAMP RETRACTORS	2 - K 7	5580	VENTILATOR	2 - 115	6600BA	SWITCHES & RELAYS (ENGINE) (TURBO)
2 - M 3	5105	FRONT COMBINATION LAMPS	2 - C 8	5700A	FRONT SEATS	2 - M15	6610	DASHBOARD SWITCHES (MANUAL OPERATING)
2 - C 4	5110A	REAR COMBINATION LAMPS	2 - C 9	5700AA	(COUPE) FRONT SEATS	2 - N15	6611	COMBINATION SWITCH
2 - E 4	5120	LICENSE LAMPS	2-67	3/00///	(COUPE) (LEATHER)	2 - C16	6612	CLUSTER SWITCH
2 - F 4	5125	INTERIOR LAMPS	2 - C10	5700AB	FRONT SEATS	2 - D16	6615	POWER WINDOW SWITCHES
2 - G 4	5130	OVERHEAD CONSCIE (COUPE)	2 - F10	5700AC	(CONVERTIBLE) (CLOTH) FRONT SEATS	2 - E16	6620	DOOR SWITCH
2-H4	5170	ORNAMENTS	2 - 110	3700AC		2 - F16	6630	RELAYS & CPU (BODY)
2-14	5180	COWL & EXTRACTOR GILLES	2 - 110	5750A	REAR SEATS	2 - G16	6635	HORNS
} - K 4	5230	HOOD	2 - C11	5750AA	(CLOTH) REAR SEATS	2 - H16	6640	AUTO CRUISE CONTROL SYSTEM
2-14	5260	TRUNK LID (CONVERTIBLE)	2.011	3/3000		2 - 116	6680	AUDIO SYSTEMS (RADIO & TAPE DECK)
: - M 4	5310	BODY PANELS (FRONT) [COUPE]	2 - H11	5790A	SEAT BELTS			
2 - N 4	5310A	BODY PANELS (FRONT) (CONVERTIBLE)	2 - 111	5800A	FRONT DOORS (COUPE)			
2 - C 5	5320	(COUPE) (COUPE)	2 - K11	5800AA	FRONT DOORS (CONVERTIBLE)			
2 - D 5	5320B	BODY PANELS (FENDER & WHEEL APRON) (CONVERTIBLE)	2 - C12	5830A	FRONT DOOR MECHANISMS (COUPE)			
2 - E 5	5330	BODY PANELS (DASH & COWL PANEL)	2 - H12	5830AA	FRONT DOOR MECHANISMS (CONVERTIBLE)			
2 - F 5	5340A	BODY PANELS (SIDE) (COUPE)			100 Teach State St			
2 - H 5	5340AA		2 - C13	5840A	FRONT DOOR TRIMS & RELATED PARTS {COUPE}			
2 - K 5	5360A	BODY PANELS (ROOF) (COUPE)	2 - K13	5840AB	FRONT DOOR TRIMS & RELATED PARTS (CONVERTIBLE)			
2-15	5370	BODY PANELS (FLOOR) (COUPE)	2 - N13	6100	HEATER			
2 - M \$	5370A	BODY PANELS (FLOOR) (CONVERTIBLE)	2 - C14	6110	HEATER UNIT COMPONENTS			
2 - C 6	5390	FLOOR ATTACHMENTS (COUPE)	2 - D14 2 - E14	6115 6120	HEATER CONTROLS COMPONENTS HEATER BLOWER COMPONENTS			
2 - E 6	5390A	FLOOR ATTACHMENTS (CONVERTIBLE)	2 - F14	6130	AIR CONDITIONER [W/O AIR CONDITIONER]			
? - G 6	5500	DASHBOARD EQUIPMENTS {COUPE} {W/O ANTI-LOCK BRAKE SYSTEM}	2 - G14 2 - I14	1	CONDENSER PACKAGE			
2-16	5500A	DASHBOARD EQUIPMENTS {COUPE} (ANTI-LOCK BRAKE SYSTEM)		6142A	COMPRESSOR MOUNTING KIT, COMPRESSOR/CLUTCH ASSEMBLY & REPAIR PARTS			
? - J 6	55008	DASHBOARD EQUIPMENTS (CONVERTIBLE)	2 - 114 2 - K14	6152A 6200	EVAPORATOR PACKAGE LIFT GATE			
2 - K 6	5520	METER HOOD						

5840A-1 FRONT DOOR TRIMS & RELATED PARTS (COUPE)





(W/C.D.SPEAKER)

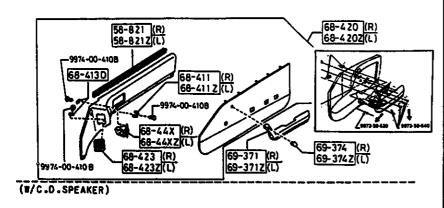


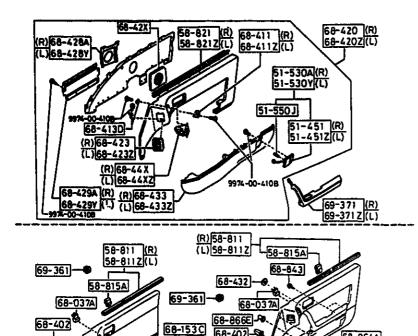
ITEM NO.	D-CODE	DESCRIPTION	PART NO.	QTY	MODEL/DESCRIPTION	REMARKS
	51 451	LENS (R), COURTESY LAMP	FB05-51-531	 	GXL, TURBO W/ COURTESY LAMP	
	51 451Z	LENS (L), COURTESY LAMP	FB05-51-591	1	GXL, TURBO W/ COURTESY LAMP	
	51 530A	LAMP (R), COURTESY-DOOR TR:M	FB05-51-530	1	GXL, TURBO W/ COURTESY LAMP	
	51 530Y	LAMP (R), COURTESY-DOOR TRIM	FB05-51-590	,	GXL, TURBO W/ COURTESY LAMP	
	51 550J	BULB	0000-11-0194	2	12Y, 3.8W GXL, TURBO W/ COURTESY LAMP	
	58 811	WEATHERSTRIP (R). OUTER	FB01-58-810	1		
	58 811Z	WEATHERSTRIP (L), OUTER	FB01-59-810	1		
	58 815A	CLIP, WEATHERSTRIP, OUTER	FB01-58-815	12		
	58 821	WEATHERSTRIP (R), INNER	FB01-58-821	1		
	58 821Z	WEATHERSTRIP (U), INNER	F801-59-821	1		
	68 037A	GROMMET, SCREW	FB01-68-403	2		
	68 153C	SCREW, TAPPING	FB01-68-425	6		8215-
		BLACK	02			
		GRAY	04			
		RED	11			
		BLUE	48			
	68 153D	SCREW, TAPPING	FA56-68-025B	2		-7401
			09			
			11			
			48	Ì		
	68 402	GROMMET, SCREW	FA54-68-402	8		
	68 411	BRACKET NO. 1 (R), GRILLE-TRIM	FB01-68-411	1	W/O POWER WINDOW	
			FB01-68-414	1	W/ POWER WINDOW	
	68 411Z	BRACKET NO. 1 (U), GRILLE-TRIM	FB01-68-412	1	W/O POWER WINDOW	
			FB01-68-415	1	W/ POWER WINDOW	
	68 413D	WASHER	FB01-68-413	10		
	68 420	TRIM (R), DOOR	F805-68-420B	1	GXL, CLOTH W/ PWR. WIND. & CD	-7701
		DARK GRAY	07			
		RED	10]
	!	BLUE	50			
			F809-68-420	1	GXL, CLOTH W/ PWR. WIND. & CD	7701-
		DARK GRAY	09			
		RED	10			
		BLUE	50			
7401	EC32*	-543100				<u> </u>

7401 FC33* -543109 7701 FC33* -550169 8215 FC33* -621379

5840A-2 FRONT DOOR TRIMS & RELATED PARTS (COUPE)







68-402

68-153D

68-964B

ITEM NO.	D-CODE	DESCRIPTION	PART NO.	QTY	MODEL/DESCRIPTION	REMARKS
	68 420 (CONT'D)		FB03-68-420A	1	GXI, CLOTH	-7701
	ICON 101				W/ PWR. WIND., W/O	
ŀ					CD	
	1	DARK GRAY	07			
	1	RED	10			
		BLUE	48			
	İ		FB07-68-420	1	GXL, CLOTH W/ PWR. WIND., W/O CD	7701-
ł		DARK GRAY	07			
ļ		RED	10			
		BLUE	48			
			FB04-68-420A	1	GXL, LEATHER W/ PWR. WIND., W/O CD	-7701
		DARK GRAY	07			
!		RED	10			
		BLUE	48			
			F808-68-420	1	GXL, TURBO, LEATHER W/ PWR. WIND., W/O CD	7701-
		DARK GRAY	07			
l		RED	13			
i		BLUE	48			
			FB45-68-420A	1	TURBO, CLOTH W/ PWR. WIND., W/O CD	-7701
!		DARK GRAY	07			
		RED	10			
		BLUE	49			
			FB60-68-420	1	TURBO, CLOTH W/ PWR. WIND., W/O CD	7701-
ĺ		DARK GRAY	07			
ļ		RED	10			
	1	BLUE	49			
			FB46-68-420B	ì	TURBO, CLOTH W/ PWR. WIND. & CD	-7701
]		DARK GRAY	09			
		RED	10			
		. BLUE	48			
			FB61-68-420	1	TURBO, CLOTH W/ PWR. WIND. & CD	7701-
7701		-550169	09		L	

7701 FC33* -550169

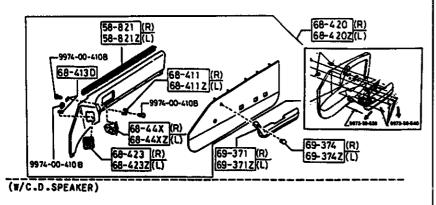
68-964A

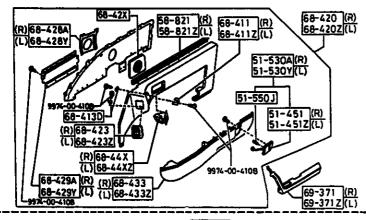
68-153D

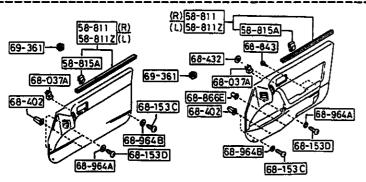
68-153C

5840A-3 FRONT DOOR TRIMS & RELATED PARTS (COUPE)







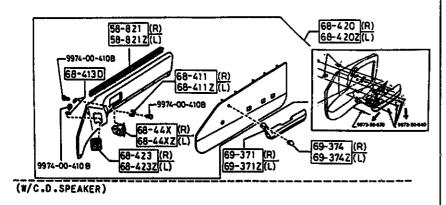


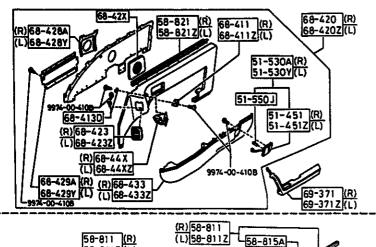
ITEM NO.	D-CODE	DESCRIPTION	PART NO.	QTY	MODEL/DESCRIPTION	PEMARKS
	68 420 (CONT'D)	RED	10		,	
		BLUE	50	1		
			FB02-68-420A	1	BASE, SE, CLOTH W/O PWR. WIND. & CD	-7701
		DARK GRAY	07			
		RED	10			
l		BLUE	48			
			FB41-68-420	ו	BASE, SE, CLOTH W/O PWR. WIND. & CD	7701-
		DARK GRAY	07			
		RED	10			
		BLUE	48			
			FB06-68-420B	1	GXL, LEATHER W/ PWR. WIND. & CD	-7701
	•	DARK GRAY	07			
ĺ		RED	13			
		BLUE	50		•	
			FB10-68-420	1	GXL, TURBO, LEATHER W/ PWR. WIND. & CD	7701-
1	1	DARK GRAY	09			
ĺ		RED	13	İ		
]		BLUE	50			
			FB44-68-420A	1	SPORT, GTU, CLOTH W/ PWR. WIND. & CD	
	ł	DARK GRAY	07			
	i	RED	10			
		BLUE	49			
			f879-68-420	1	10TH ANNIV. ED., LEATHER W/ PWR. WIND., W/O CD	8215-
	İ	BLACK	02			
	68 420Z	TRIM (L), DOOR	FB05-68-4508	1 .	GXL, CLOTH W/ PWR. WIND. & CD	-7701
		DARK GRAY	07			
		RED	10			
		BLUE	50			
			FB09-68-450	1	GXL, CLOTH W/ PWR. WIND. & CD	7701-
		DARK GRAY	09			
		RED	10	'		
l		BLUE	50			
7701	EC33*	-550169			<u> </u>	\

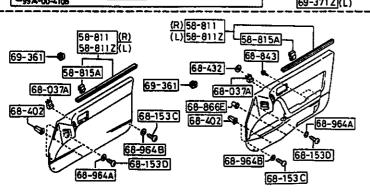
7701 FC33* -550169 8215 FC33* -621379

5840A-4 FRONT DOOR TRIMS & RELATED PARTS (COUPE)







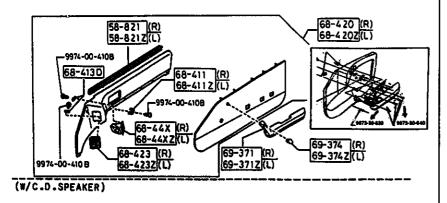


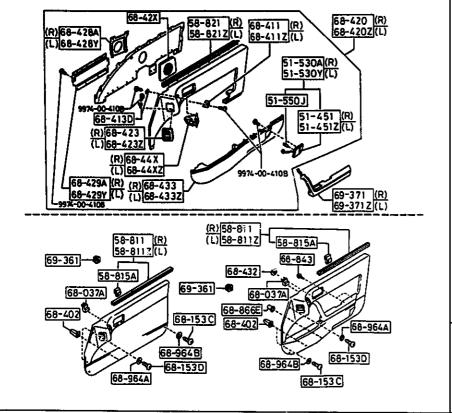
ITEM NO.	D-CODE	DESCRIPTION	PART NO.	QTY	MODEL/DESCRIPTION	REMARKS
	68 420Z (CONT'D)		FB03-68-450A	1	GXL, CLOTH	-7701
					W/ PWR. WIND., W/O	
		DARK GRAY	07			-
	;	RED	10			
		BLUE	48			
			FB07-67-450	1	GXL, CLOTH W/ PWR. WIND., W/O CD	7701-
		DARK GRAY	07			
		RED	10			
		BLUE	48			
			FB04-68-450A	1	GXL, LEATHÉR W/ PWR. WIND., W/O CD	-7701
		DARK GRAY	07			
		RED	13			
		BLUE	48			
			FB08-68-450	1	GXL, TURBO, LEATHER W/ PWR, WIND., W/O CD	7701-
		DARK GRAY	07			
		RED	13			
		BLUE	48			
			FB45-68-450A	ו	TURBO, CLOTH W/ PWR. WIND., W/O CD	-7701
		DARK GRAY	07			
		RED	10			
		BLUE	49			
			FB60-68-450	1	TURBO, CLOTH W/ PWR. WIND., W/O CD	7701-
		DARK GRAY	07]		
		RED	10			
		BLUE	49			
			FB46-68-450B	1	TURBO, CLOTH W/ PWR. WIND. & CD	-7701
	:	DARK GRAY	07			
		RED	10			
		BLUE	48			
			FB61-68-450	1	TURBO, CLOTH W/ PWR, WIND, & CD	7701-
		DARK GRAY	09		·	
7701	EC 22+	-550169				

7701 FC33* -550169

5840A-5 FRONT DOOR TRIMS & RELATED PARTS (COUPE)

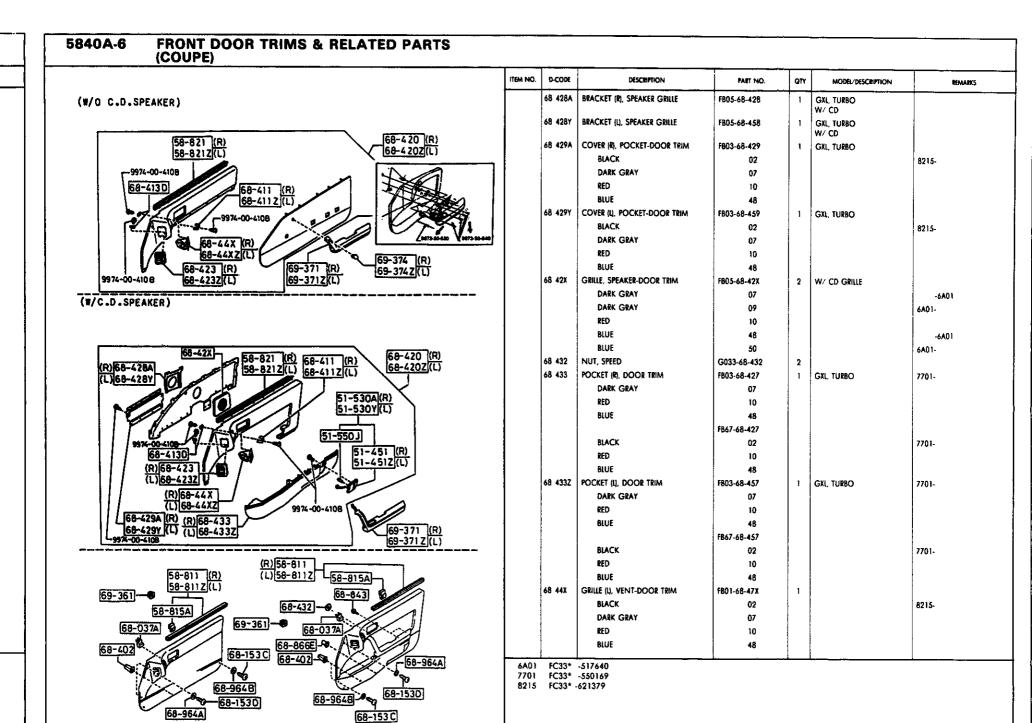
(W/O C.D.SPEAKER)





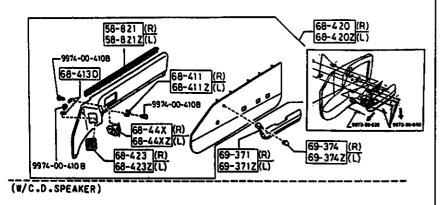
ITEM NO.	D-CODE	DESCRIPTION	PART NO.	QTY	MODEL/DESCRIPTION	REMARKS
	68 420Z (CONT'D)	RED	10			
		BLUE	50			
			FB02-68-450A	1	BASE, SE, CLOTH W/O PWR. WIND. & CD	-7701
		DARK GRAY	07		The Contract of the Contract o	
	ļ	RED	10			
		BLUE	48			
			FB41-68-450	1	BASE, SE, CLOTH W/O PWR. WIND. & CD	7701-
		DARK GRAY	07			
		RED	10			
		BLUE	48			
			FB06-68-450B	1	GXL, LEATHER W/ PWR. WIND. & CD	-7701
		DARK GRAY	09			
		RED	13			
		BLUE	48			
			FB10-68-450	1	GXL, TURBO, LEATHER W/ PWR. WIND. & CD	7701-
		DARK GRAY	09			
		RED	13			
		BLUE	50			
			FB44-68-450A	1	SPORT, GTU, CLOTH W/O PWR. WIND. & CD	
		DARK GRAY	07			
		RED	10			
		BLUE	49			
			FB79-68-450	1	10TH ANNIV. ED., LEATHER W/ PWR. WIND., W/O CD	8215-
		BLACK	02			
	68 423	COVER (R), DUST-DOOR TRIM	FB01-68-423	1		
		BLACK	02			8215-
		DARK GRAY	07			
		RED	10			-
		BLUE	48			
	68 423Z	COVER (L), DUST-DOOR TRIM	FB01-68-453	1		
	1	BLACK	02			8215-
	1	DARK GRAY	07			
		RED	10			[
7701	,	BLUE	48			

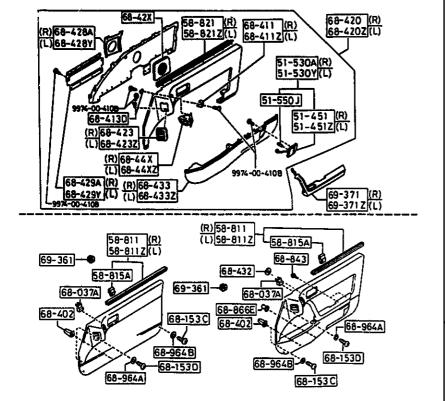
7701 FC33* -550169 8215 FC33* -621379



5840A-7 FRONT DOOR TRIMS & RELATED PARTS (COUPE)

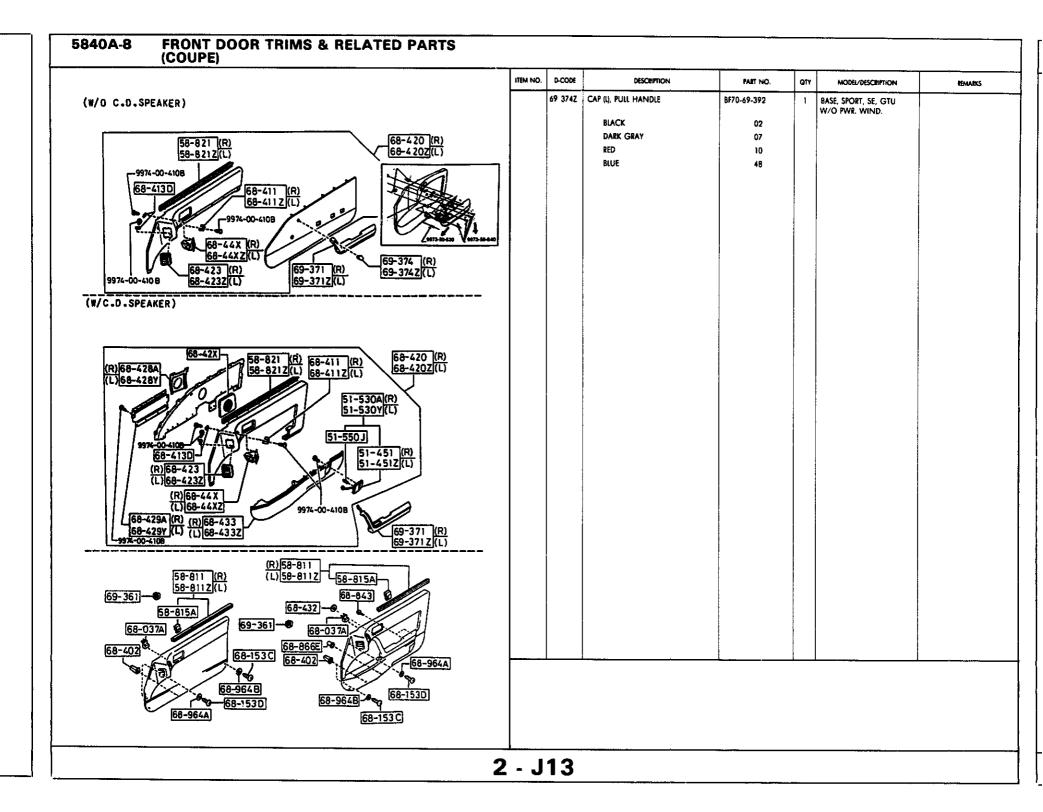
(W/O C.D.SPEAKER)



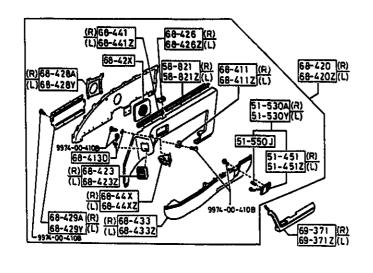


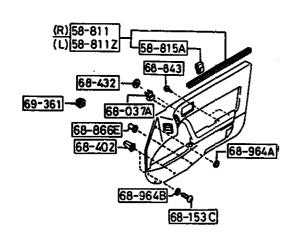
ITEM NO.	D-CODE	DESCRIPTION	PART NO.	QTY	MODEL/DESCRIPTION	REMARKS
	68 843	SCREW, TAPPING	UB39-68-805	4		
	68 866E	FASTENER, SEAL	0187-58-922	2		
	68 964A	WASHER	G030-68-964C	2		
		DARK GRAY	09			
		RED	11			
		BLUE	48			
	68 964B	WASHER	FB01-68-427	6		
		BLACK	02]
		DARK GRAY	04			
		RED	11			
		8LUE	48			
	69 361	GROMMET, SCREW	H001-69-361	12		-8801
			B316-69-361	12		8801-
	69 371	REST (R), ARM	FB01-69-370	1	GXL, TURBO W/ FWR. WIND.	
		BLACK	02			
		DARK GRAY	07			
		RED	10			
		BLUE	48			
			FB02-69-370	1	BASE, SPORT, SE, GTU W/O PWR. WIND.	1
		BLACK	02			
		DARK GRAY	07			
		RED	10			
		BLUE	48			
	69 371Z	REST (R), ARM	FB01-69-390	1	GXL, TURBO W/ PWR. WIND.	
		BLACK	02			
		DARK GRAY	07			
		RED	10			
		BLUE	48	- 1		
			F802-69-390	1	BASE, SPORT, SE, GTU W/O PWR. WIND.	7-0-0-0-0-0-0-0-0-0-0-0-0-0-0-0-0-0-0-0
		BLACK	02			
		DARK GRAY	07			
		RED	10			
		BLUE	48			
	69 374	CAP (R), PULL HANDLE	BF70-69-372	1	BASE, SPORT, SE, GTU W/O PWR. WIND.	
		BLACK	02			
		DARK GRAY	07			
		RED	10			
		BLUE	48			
9901	EC22#	(07770				

8801 FC33* -627778



5840AB-1 FRONT DOOR TRIMS & RELATED PARTS (CONVERTIBLE)

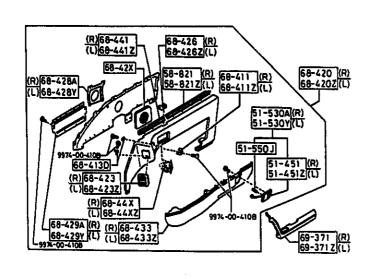


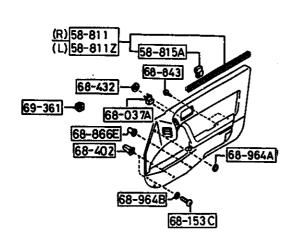


M NO.	D-CODE	DESCRIPTION	PART NO.	QTY	MODEL/DESCRIPTION	REMARKS
	51 451	LENS (R), COURTESY LAMP	FB05-51-531	1		
	51 451Z	LENS (L), COURTESY LAMP	F805-51-591	1		
	51 530A	LAMP (R), COURTESY-DOOR TRIM	f805-51-530	1		
	51 530Y	LAMP (L), COURTESY-DOOR TRIM	FB05-51-590	1		
5	51 550J	BULB	0000-11-0194	2	12V, 3.8W	1
5	58 811	WEATHERSTRIP (R), OUTER	FB67-58-810C	1		-7A14
			F867-58-810D	1		7A14-
5	58 811Z	WEATHERSTRIP (L), OUTER	FB67-59-810D	1		
5	58 815A	CLIP, WEATHERSTRIP-OUTER	FB01-58-815	12		
5	58 821	WEATHERSTRIP (R), INNER	F867-58-821	1		
5	58 821Z	WEATHERSTRIP (U), INNER	FB67-59-821	1		1
6	68 037A	GROMMET, SCREW	FB01-68-403	2		
6	68 153C	SCREW, TAPPING	FB01-68-425	6		
		BLACK	02			
i		GRAY	04			
ŀ		RED	11			
		BLUE	48			
6	68 402	GROMMET, SCREW	FA54-68-402	8		
6	68 411	BRACKET NO. 1 (R), GRILLE-TRIM	FB01-68-414	1		
6	68 411Z	BRACKET NO. 1 (L), GRILLE-TRIM	FB01-68-415	1		
	68 413D	WASHER	FB01-68-413	10		
6	68 420	TRIM (R), DOOR	FB67-68-420	1	CLOTH	
Ì		Diek Cerk	-		W/ PWR. WIND. & CD	
8		DARK GRAY	09			
		BLUE	50	1.		
			FB68-68-420	1	LEATHER W/ PWR. WIND. & CD	
		DARK GRAY	09			
		BLUE	50			
6	68 420Z	TRIM (U, DOOR	FB67-68-450	1	CLOTH	
					W/ PWR. WIND. & CD	
İ		DARK GRAY	09			
		BLUE	50			
			FB68-68-450	1	LEATHER	
1				į į	W/ PWR. WIND. & CD	
		DARK GRAY	09			
		BLUE	50			
6	68 423	COVER (R), DUST-DOOR TRIM	FB01-68-423	1		
		BLACK	02			
		DARK GRAY	07			
		RED	10			
		BLUE	48			
6	68 423Z	COVER (L), DUST-DOOR TRIM	FB01-68-453	l		

7A14 FC351 -101140

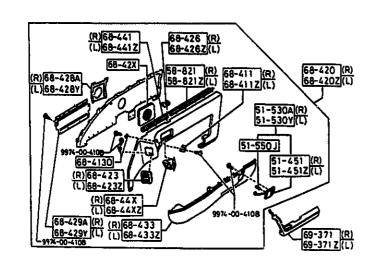
5840AB-2 FRONT DOOR TRIMS & RELATED PARTS (CONVERTIBLE)

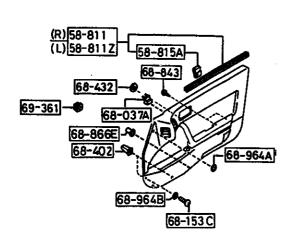




ITEM NO.	D-CODE	DESCRIPTION	PART NO.	QTY	MODEL/DESCRIPTION	REMARKS
	68 423Z	BLACK	02	+-+		
	(CONT'D)	-	"			
		DARK GRAY	07			
		RED	10			
		BLUE	48			
	68 426	VESSEL (R), CHANNEL	FB67-68-426	1		
	68 426Z	VESSEL (L), CHANNEL	FB67-68-456	1		
	68 428A	BRACKET (R), SPEAKER GRILLE	FB05-68-428	1		
	68 428Y	BRACKET (L), SPEAKER GRILLE	FB05-68-458	1		
	68 429A	COVER (R), POCKET-DOOR TRIM	FB03-68-429	1		
		BLACK	02			
		DARK GRAY	07			<u>'</u>
		RED	10			
		BLUE	48			
	68 429Y	COVER (U. POCKET-DOOR TRIM	f803-68-459	1		
		BLACK	02			
		DARK GRAY	07			
		RED	10			
		BLUE	48	1 1		
	68 42X	GRILLE, SPEAKER-DOOR TRIM	FB05-68-42X	2		
		DARK GRAY	07			
		DARK GRAY	09			
		RED	10			
		BLUE	48			İ
	68 432	BLUE	50			
	68 433	NUT, SPEED	G033-68-432	2		
	90 433	POCKET (R), DOOR TRIM	FB67-68-427	'		
		BLACK CRAY	02			
		DARK GRAY BLUE	07 48			
	68 433Z	POCKET (L), DOOR TRIM	FB67-68-457	1,1		
	00 4332	BLACK	02	1		
		DARK GRAY	07			
		BLUE	48			
	68 441	GARNISH (R), DOOR	FB67-68-422	1		
	68 4412	GARNISH (L), DOOR	FB67-68-452			
	68 44X	GRILLE (R), VENT-DOOR TRIM	FB01-68-44X			
		BLACK	02			
		DARK GRAY	07			
	[RED	10			
	j	BLUE	48			
	68 44XZ	GRILLE (L), VENT-DOOR TRIM	FB01-68-47X	1		
	l		1			

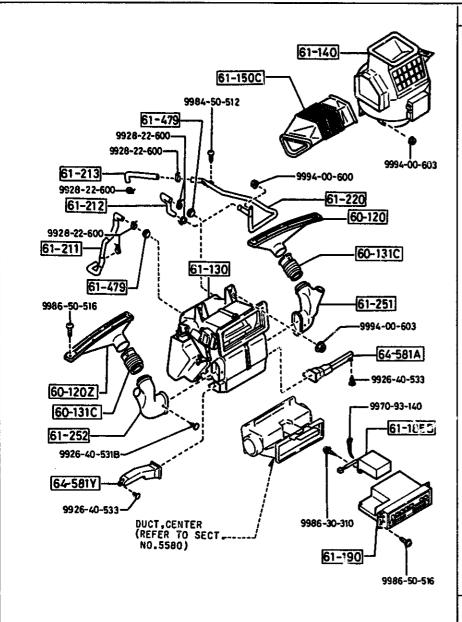
5840AB-3 FRONT DOOR TRIMS & RELATED PARTS (CONVERTIBLE)





ī	<u> </u>	1				····
ITEM NO.	D-CODE	DESCRIPTION	PART NO.	Ø14	MODEL/DESCRIPTION	REMARKS
	68 44XZ (CONT'D)	BLACK	02			
		DARK GRAY	07			
i		RED	10	1 1		
		BLUE	48	1 1		
	68 843	SCREW, TAPPING	U839-68-805	4		
	68 866E	FASTENER, SEAL	0187-58-922	2		
ľ	68 964A	WASHER	G030-68-964C	2		
1	İ	BLACK	00			
	68 964B	WASHER	FB01-68-427	6		
•	1	BLACK	02			
ŀ	ł	DARK GRAY	04			
		RED	11			
		BLUE	48			
	69 361	GROMMET, SCREW	H001-69-361	12		-8801
			8316-69-361	12		8801-
	69 371	REST (R), ARM	f801-69-370	1		
		BLACK	02	1 1		
		DARK GRAY	04			
		RED	11			
		BLUE	48			
	69 371Z	REST (L), ARM	FB01-69-390	1		
		BIACK	02			
		DARK GRAY	04			
ł		RED	11			
1		BLUE	48			
1						
						+
				1		
				1		
	!					
1						
<u> </u>	55004					<u> </u>

8801 FC33* -627778

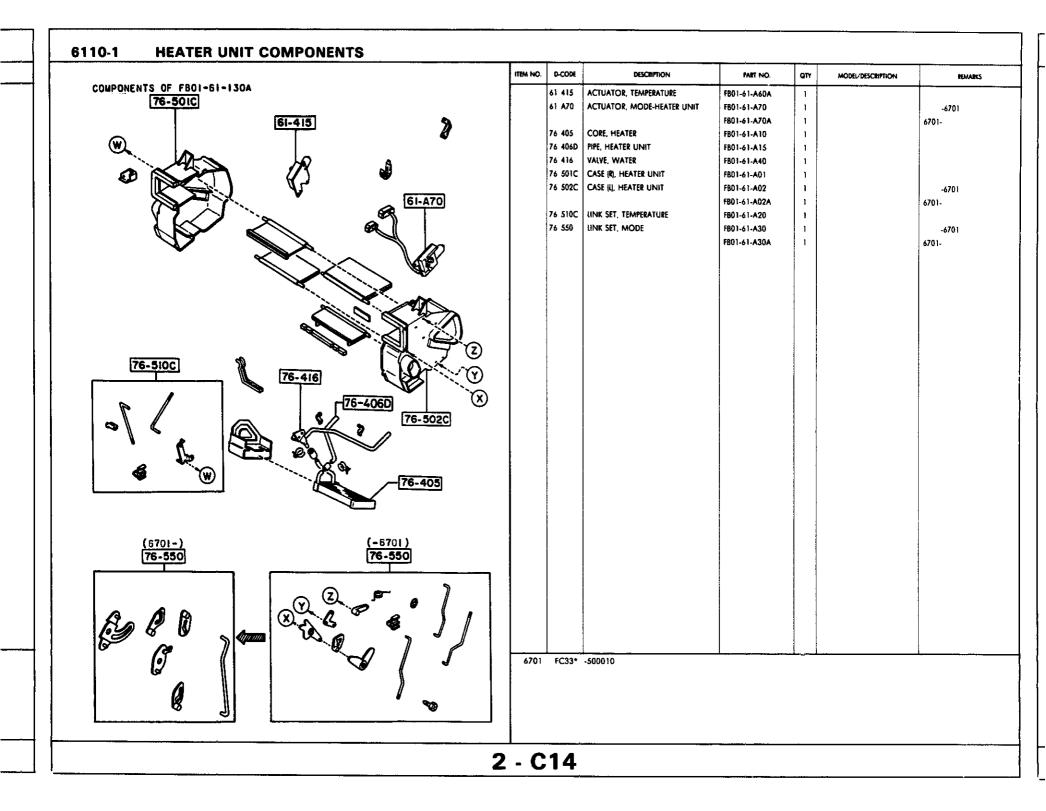


ITEM NO.	D-C00£	DESCRIPTION		PART NO.	QTY	MODEL/DESCRIPTION	REMARKS
	60 120	NOZZLE (R), DEFROSTER		FB01-60-121B	1		
	60 1202	NOZZLE (L), DEFROSTER		FB01-60-141B	1		
	60 131C	DUCT, DEFROSTER		FB01-61-256	2		
	61 130	HEATER UNIT		FB01-61-130A	1		
	61 140	BLOWER UNIT		F805-61-140	1	W/O IGN. RELAY	
				FB01-61-140F	1	W/ IGN. RELAY	
	61 150C	DUCT, AIR		FB01-61-150A	1		
	61 1858	80X, AMP-HEATER CONTROL		FB01-61-185A	1		
		REFER TO SERV. BULL. NO. 037/86, CAT. 15, FOR MORE INFO.				<u> </u>	
			<a>	FB01-61-185B	1	1	
	61 190	CONTROL, HEATER		FB03-61-190C	1		
	61 211	HOSE NO. 1, WATER		FB03-61-211	1	TURBO, M. F	-6220
					1	M/T, W/O TURBO	5912-
		į		FB01-61-211C	1	M/T, W/O TURBO	-5912
					1	M/T, TURBO	6220-6401
	61 212	HOSE NO. 2, WATER		FB01-61-212B	- 1		
	61 213	HOSE NO. 3, WATER		FB01-61-213	1		
	61 220	PIPE, HEATER		FB44-61-220A	1	TURBO	
				FB01-61-220C	1	W/O TURBO	
	61 251	HOSE, DEFROSTER		FB01-61-251A	1		
	61 252	HOSE, DEFROSTER		F801-61-252	1		
	61 479	GROMMET		5871-61-219A	2		
	64 581A	DUCT (R), SHOWER		FB02-61-155C	ו		
		DARK GRAY		07			
		RED		10			
		BLUE		48			
	64 58 1Y	DUCT (L), SHOWER		fB02-61-156B	1		
					İ		
					ì		
6010	CC00+	101110		•			

5912 FC33* -104162 6220 FC33* -132891 6401 FC33* -140158

SECTION INDEX -- BODY

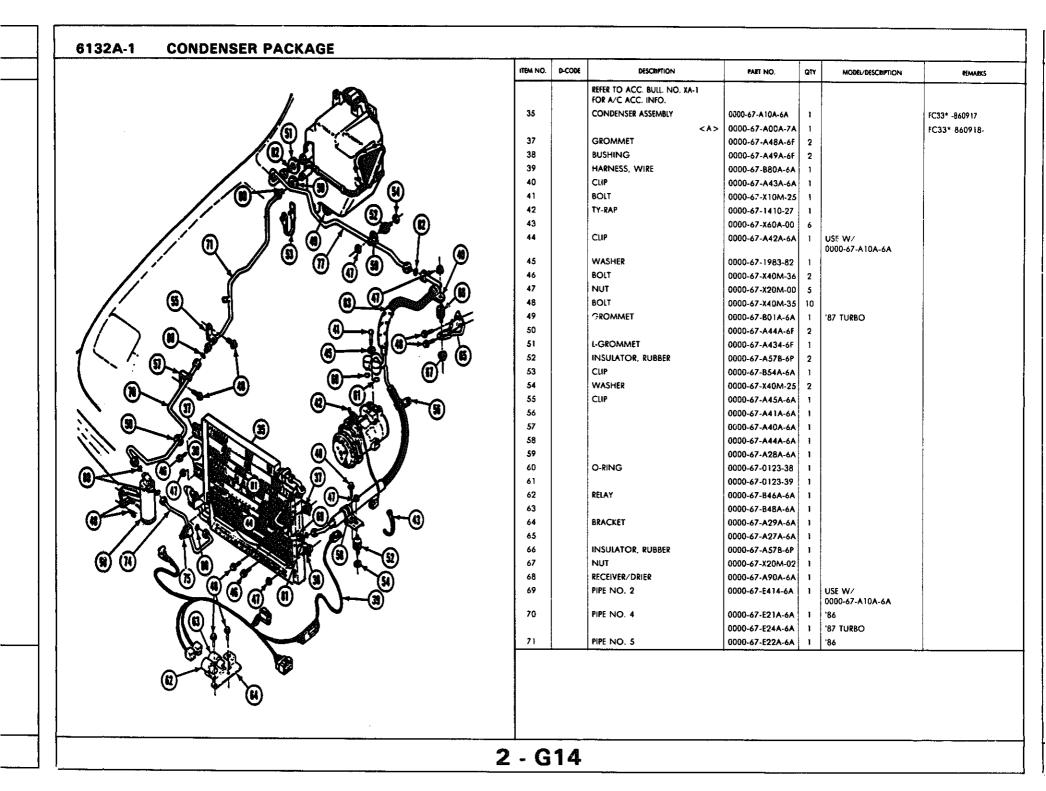
					TON INDEX - DOD!			
TOCHNON STREETS	957. NO.	SICROM NAME	STATING LOCATION	SECT. HO.	SECTION NAME	STAIRING LOCATION	SECT. NO.	SECTION NAME
2 - C 3	0900A	KEY SETS	2 - L 6	5530	SPEEDOMETER CABLE	2 - N14	6300A	WINDOW GLASSES
2 · E 3	5000	FRONT BUMPER	2 - M 6	5540	METER COMPONENTS (COUPE) (W/O ANTI-LOCK BRAKE SYSTEM)	2-,,,,,	0300A	Wildow Glasses
2 · F3 2 · G3	5005 5010A	RADIATOR GRILLE REAR BUMPER	2 - C 7	5540A	METER COMPONENTS (COUPE) (ANTI-LOCK BRAKE SYSTEM)	2 - C15	6330	SUNROOF (COUPE)
2-H3	5030A	WINDOW MOULDINGS	2 - E 7	5540B	METER COMPONENTS (CONVERTIBLE)	2 - E15	6330A	SOFT TOP
2 - 13	5040A	BODY MOULDINGS	2 - F 7	5560	DASHBOARD & RELATED PARTS	2 - G15	6600B	(CONVERTIBLE) SWITCHES & RELAYS (ENGINE)
2 - 13	5060A	SIDE PROTECTORS	2 - 1 7	5570	CONSOLE			(W/O TURBO)
2 · K 3	5100	HEAD LAMPS	2 - K 7	5580	VENTILATOR	2 - J15	6600BA	SWITCHES & RELAYS (ENGINE) {TURBO}
2-13	5103	HEAD LAMP RETRACTORS	2 - C 8	5700A	FRONT SEATS	2 - M15	6610	DASHBOARD SWITCHES (MANUAL OPERATING)
2 - M 3	5105	FRONT COMBINATION LAMPS			(COUPE)	2 - N15	6611	COMBINATION SWITCH
2 - C 4	5110A	REAR COMBINATION LAMPS	2 - C 9	5700AA	FRONT SEATS (COUPE) (LEATHER)	2 - C16	6612	CLUSTER SWITCH
2 - E 4	5120	LICENSE LAMPS	2 - C10	5700AB		2 - D16	6615	POWER WINDOW SWITCHES
2-64	5125	INTERIOR LAMPS			(CONVERTIBLE) (CLOTH)	2 - E16	6620	DOOR SWITCH
2 · G 4	5130	OVERHEAD CONSOLE (COUPE)	2 - F10	5700AC	FRONT SEATS	2 - F16	6630	RELAYS & CPU (BODY)
2 - H 4	5170	ORNAMENTS	2 - 110	5750A	(CONVERTIBLE) (LEATHER) REAR SEATS	2 - G16	6635	HORNS
2 - 14	5180	COWL & EXTRACTOR GILLES	2 - 310	3/300	(CLOTH)	2 - H16	6640	AUTO CRUISE CONTROL SYSTEM
2 - K 4	5230	HOOD	2 - C11	5750AA		2 - 116	6680	
2-14	5260	TRUNK LID (CONVERTIBLE)	2 - H11	5790A	(LEATHER)	2 * 110	8860	AUDIO SYSTEMS (RADIO & TAPE DECK)
2 - M 4	5310	BODY PANELS (FRONT) (COUPE)			SEAT BELTS			
2 - N 4	5310A	BODY PANELS (FRONT) (CONVERTIBLE)	2 - 111	5800A	FRONT DOORS (COUPE)			
2 - C 5	5320	BODY PANELS (FENDER & WHEEL APRON) (COUPE)	2 - K11	5800AA	FRONT DOORS (CONVERTIBLE)			
2 · D 5	5320B	BODY PANELS (FENDER & WHEEL APRON) (CONVERTIBLE)	2 - C12	5830A	FRONT DOOR MECHANISMS (COUPE)			
2 - E 5	5330	BODY PANELS (DASH & COWL PANEL)	2 - H12	5830AA	FRONT DOOR MECHANISMS (CONVERTIBLE)			
2 · F 5	5340A	BODY PANELS (SIDE) (COUPE)	2 - C13	5840A	FRONT DOOR TRIMS & RELATED PARTS (COUPE)			
2 - H 5	5340AA	BODY PANELS (SIDE) (CONVERTIBLE)	2 - K13	5840AB	FRONT DOOR TRIMS & RELATED PARTS (CONVERTIBLE)			
2 - K 5	5360A	BODY PANELS (ROOF) (COUPE)	2 - N13	6100	HEATER			
2-15	5370	BODY PANELS (FLOOR) (COUPE)	2 - C14	6110	HEATER UNIT COMPONENTS			
2 · M 5	5370A	BODY PANELS (FLOOR) (CONVERTIBLE)	2 - D14	6115	HEATER CONTROLS COMPONENTS			
2-C6	5390	FLOOR ATTACHMENTS (COUPE)	2 - E14 2 - F14	6120 6130	HEATER BLOWER COMPONENTS AIR CONDITIONER			
2 - E 6	5390A	FLOOR ATTACHMENTS [CONVERTIBLE]	2 - G14		(W/O AIR CONDITIONER) CONDENSER PACKAGE			
2 - G 6	5500	DASHBOARD EQUIPMENTS [COUPE] (W/O ANTI-LOCK BRAKE SYSTEM)	2 - 114		COMPRESSOR MOUNTING KIT, COMPRESSOR/CLUTCH ASSEMBLY & REPAIR PARTS			
2-16	5500A	DASHBOARD EQUIPMENTS (COUPE) (ANTI-LOCK BRAKE SYSTEM)	2 - J14	6152A	EVAPORATOR PACKAGE			
2-16	5500B	DASHBOARD EQUIPMENTS	2 - K14	6200	LIFT GATE			
2 · K 6	5520	(CONVERTIBLE) METER HOOD	2 - L14	6230	LIFT GATE MECHANISMS (COUPE)			
1 · · · ·	5520	MEJEK NOOU		l				
l								

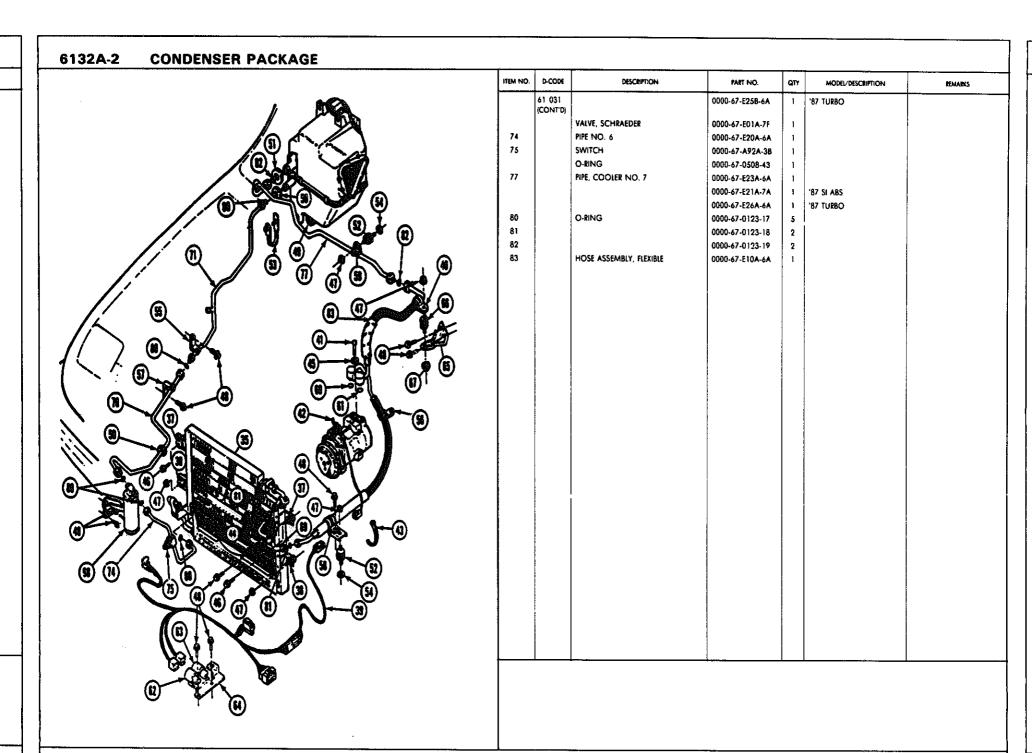


6115-1 HEATER CONTROLS COMPONENTS		· · · · · · · · · · · · · · · · · · ·					_
COMPONENTS OF F803-61-1908 F803-61-190C	ITEM NO.	D-CODE 61 191A 61 C05 76 196	DESCRIPTION KNOB NO. 1 FILM, PANEL-NO. 1 BULB	FB03-61-191 FB03-61-C05 FA55-76-196	2 1 2	MODEL/DESCRIPTION	PEMARKS
61-cos							
76-196 76-196							
2	2 - D	14					

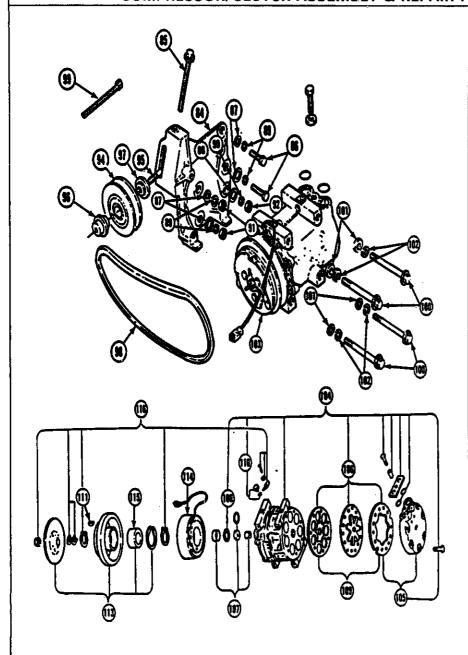
6120-1 **HEATER BLOWER COMPONENTS** ITEM NO. D-CODE DESCRIPTION PART NO. QTY MODEL/DESCRIPTION REMARKS 61 690 RELAY COMPONENTS OF FB01-61-140F FB03-61-691 W/ IGN. RELAY BLOWER F '05-61-140 61 691 RELAY FB02-61-691 1 61 755 TRANSISTOR, POWER FB01-61-769 -9083-32-308 61 816 HARNESS, BLOWER UNIT F801-61-B16A W/ IGN. RELAY BLOWER FB05-61-B16 W/O IGN, RELAY 61- B60 BLOWER 61 B19 CLIP, MOTOR-BLOWER UNIT FB01-61-B19 1 61 B60 ACTUATOR, RECYCLE & FRESH FB01-61-B60 1 76 421C COVER, MOTOR UB39-61-B40 1 8871-76-456 76 424D FAN, MOTOR 1 76-45IC 76-761 76 433 RESISTOR, BLOWER UNIT FB01-61-B15 1 61-691 76 451C CASE (R), BLOWER FB01-61-801 1 61-690 76 452C CASE (L), BLOWER FB01-61-802A 1 76-761 61-755 76 453C MOTOR, BLOWER UB94-61-B10 76 474A WASHER, PLAIN FA55-76-474 1 76 761 SCREW FA55-76-455 5 61-BI6 61-819 76-433 76-4520 r9990-40-502-76-424D 76-474A 76-453C 76-4210 76-761 2 - E14

 AIR CONDITIONER (W/O AIR CONDITIONER)					- · · ·		
(W/O AIR CONDITIONER)	il	56 241	DESCRIPTION RUBBER, DUST SEAL PLUG, DRAIN PLUG, HOLE	PART NO. 0187-53-134 0118-56-241 1708-61-031	GTY 1 1 1 1 1 1 1 1 1	MODEL/DESCRIPTION	PEMARKS
53-134B							
		S					
	2 - F	4 4					******

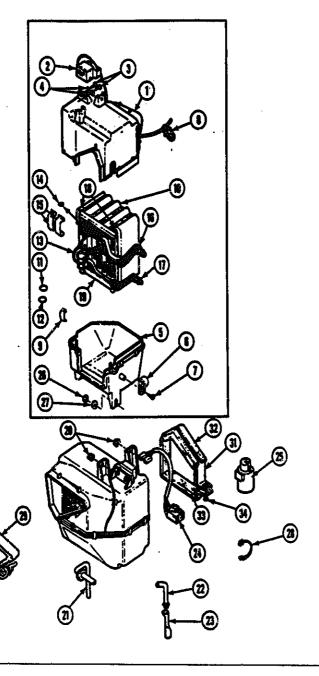




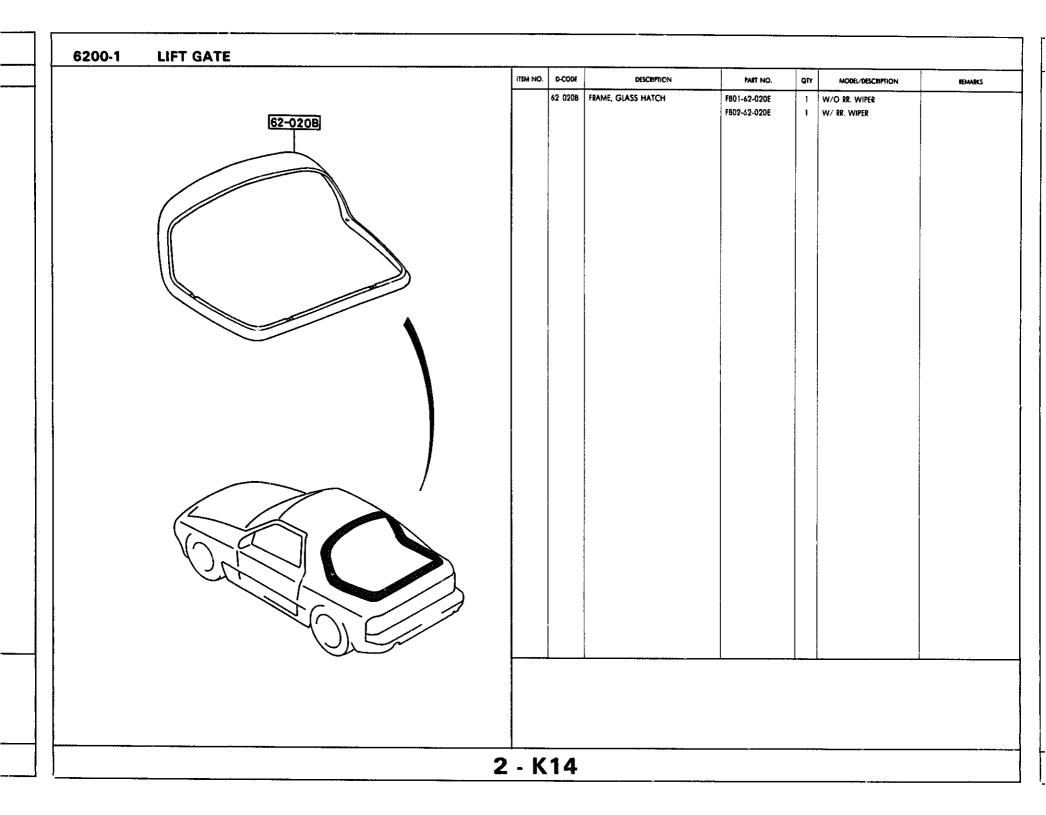
6142A-1 COMPRESSOR MOUNTING KIT,
COMPRESSOR/CLUTCH ASSEMBLY & REPAIR PARTS

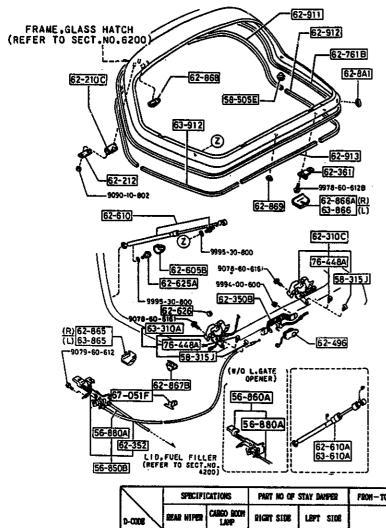


84 85 86 87 88 89 90 91 92 84	REFER TO ACC. BUIL. NO. XA-1 FOR A/C ACC. INFO. BRACKET, COMPRESSOR BOLT, ADJUSTING BOLT WASHER	0000-67-C10A-6A 0000-67-X10M-30 0000-67-5715-75 0000-67-1983-82 0000-67-X40A-02 9997-11-0000 0000-67-X40A-01	1 1 2 4 1		
85 86 87 88 89 90 91 92 84	BRACKET, COMPRESSOR BOLT, ADJUSTING BOLT WASHER	0000-67-X10M-30 0000-67-5715-75 0000-67-1983-82 0000-67-X40A-02 9997-11-0000	1 2 4 1		
85 86 87 88 89 90 91 92 84	BOLT, ADJUSTING BOLT WASHER	0000-67-X10M-30 0000-67-5715-75 0000-67-1983-82 0000-67-X40A-02 9997-11-0000	1 2 4 1		
86 87 88 89 90 91 92 84	BOLT WASHER	0000-67-5715-75 0000-67-1983-82 0000-67-X40A-02 9997-11-0000	2 4		
87 88 89 90 91 92 84	WASHER	0000-67-1983-82 0000-67-X40A-02 9997-11-0000	4		
88 89 90 91 92 84		0000-67-X40A-02 9997-11-0000	1		
89 90 91 92 84	NUT	9997-11-0000	1		
90 91 92 84	NUT			1	
91 92 84	NUT		4		
92 84	1.40	0000-67-1983-77	'2		
84		0000-67-1983-76	1		
_	BRACKET, COMPRESSOR	0000-67-C10A-6A	i		
	PULLEY, IDLER	0000-67-C10A-6A	;		
95	SHAFT, IDLER PULLEY	0000-67-C41A-6A	;		
96	NUT	0000-67-C44A-3F	;		
97	SPACER	0000-67-C43A-3F	;		
98	BEIT	9900-67-C31A-6A	1		
99	BOIT	0000-67-X10M-34	;		
100		0000-67-X10M-48	1		
101	WASHER	0000-67-X40M-09	4		
102		0000-67-X40M-15	1		
103	COMPRESSOR/CLUTCH ASSEMBLY	C000-67-D10A-6A	1		
104	COMPRESSOR	0000-67-D00A-6A	1		
105	HEAD, CYLINDER	0000-67-D56A-6A	1	W/ GASKET	
106	VALVE PLATE ASSEMBLY	0000-67-D51A-6A	1		
107	SEAL KIT & FELT RING	0000-67-D12A-6A	1		
108	RING, SNAP	0000-67-D60A-6A	ı		
109	GASKET KIT	0000-67-D13A-6A	1		
110	PLUG	0000-67-D61A-6A	1	W/O RING	
111	KEY, SHAFT	0000-67-D11A-6A	1		
	CLUTCH ASSEMBLY	0000-67-D20A-6A	1		
113	PLATE & ROTOR, FRONT	0000-67-D22A-6A	1		
114	COIL, FIELD	0000-67-D24A-6A	1		
115	BEARING	0000-67-D23A-6A	1		
116	ACCESSORY KIT	0000-67-D21A-6A	1		



TEM NO. D	-CODE	DESCRIPTION	PART NO.	QTY	MODEL/DESCRIPTION	REMARK
		REFER TO ACC. BULL. NO. XA-1 FOR A/C ACC. INFO.				
1		CASE, TOP	0000-67-811A-6A	1	W/ INSULATOR	
2		THERMOSTAT	0000-67-B93A-6F	1		
3		BOLT	0000-67-X10M-36	2		
4		WASHER	0000-67-X40M-30	2		
5		CABINET, BOTTOM	0000-67-B21A-6A	1	W/ INSULATION	
6		CLIP	0000-67-B51A-6A	1		
7		SCREW	0000-67-X308-03	1		
8		RETAINER, T-STAT	0000-67-B56A-6F	1		
9		CLIP	0000-67-846A-38	1		
10		COIL, EVAPORATOR	0000-67-830A-6A	1		
11		O-RING	0000-67-0123-18	1		
12			0000-67-0123-19	1		
13		VALVE, EXPANSION	0000-67-840B-6A	1		
14		O-RING	0000-67-0123-21	1		
15		CLAMP	0000-67-B44A-3B	2	İ	
16		TAPE, PRESTITE	0000-67-B16A-8F	1		
17		TUBE, EXTENSION	0000-67-B38A-6A	1		
18		TAPE, INSULATION	0000-67-B28A-6F	2		
19			0000-67-B52A-6A	2		
20		NUT	0000-67-X20M-00	2		
21		HOSE, DRAIN	0000-67-B39A-6A	1		
22			0000-67-803A-6A	1		
23		PIPE, COOLER	0000-67-804A-6A	1		
24		HARNESS, WIRE	0000-67-881A-6A	1		
25		RELAY	0000-67-846A-6A	1		
26		NUT	0000-67-0411-12	1		
27		WASHER	0000-67-X40M-02	1		
28		TY-RAP	0000-67-X60A-00	1		
29		PLATE NO. 2, SEAL	0000-67-B13A-6A	1		
30		TAPE, FOAM	0000-67-B41A-6A	1		
31		PLATE NO. 1, SEAL	0000-67-B14A-6A	1		
32		TAPE, FOAM	0000-67-841A-6A	1		
33			0000-67-X40A-32	1		
34		SCREW	9983-00-525	1		
			1			
				1		
				1		
			I	1		

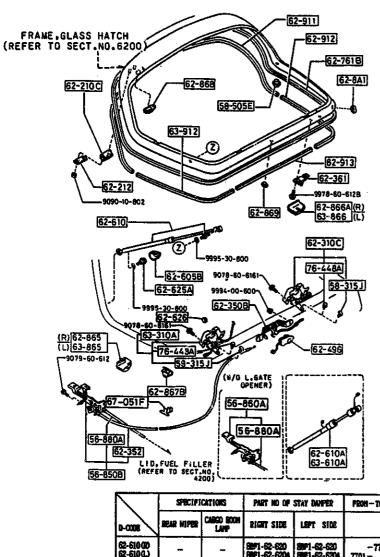




	SPECIFI	CATIONS	PART NO OF	FROM - TO	
D-0008	DEAR HIPER	CARGO BOOM	PICET SIDE	LEFT SIDE	
65-61007 65-61000	-	-	88F1-62-620 88F1-62-620A	88F1-62-620 88F1-62-6204	-7701 7701 -
62-610(D) 62-610(D)	_	×	88F2-62-620 88F2-62-620A	88F1-62-620 88F1-62-620A	-7701 7701-
e3-e10m (T) es-e10m (es)	×	-	88F4-62-620 88F4-62-620A	88F2-63-620 88F2-63-620A	-7701 7701 -
62-6104 07) 63-6104 02)	×	×	88F3-62-620 88F3-62-620A	88F2-63-620 88F2-63-6204	-7707 7707-

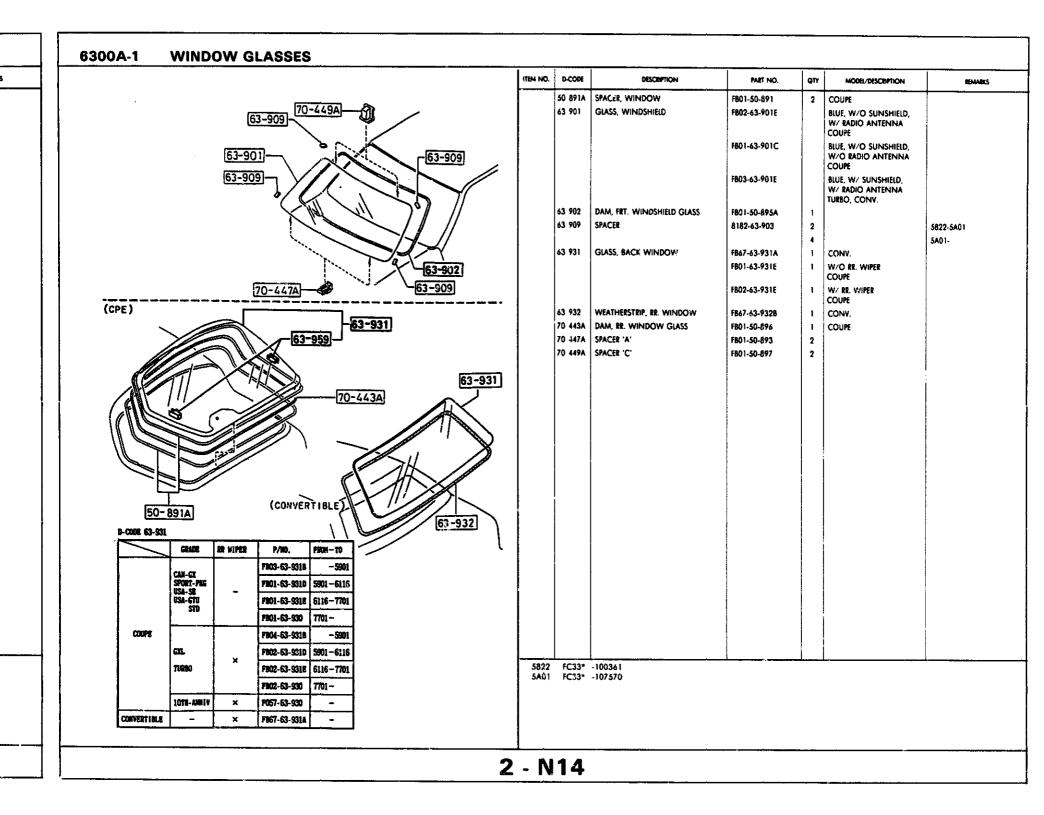
BM NQ.	D-COD€	DESCRIPTION	PART NO.	Q1Y	MODEL/DESCRIPTION	REMARKS
	56 850B	OPENER, L/GATE & F/LID	FB01-56-850B	1		-5901
			FB02-56-850E	1		5901-
	56 860A	LEVER, OPENER	G031-56-860A	1	W/O L/GATE OPENER	
	56 880A	CABLE, F/LID OPENER	F801-56-870B	1		
	58 315J	CUP	H001-58-315	2	COUPE	
	58 505E	CAP	8092-58-355	1		-5801
				2	COUPE	5801-
	62 210C	HINGE, GLASS HATCH	FB01-62-210A	2	COUPE	
	62 212	GASKET, HINGE-LIFT GATE	FB01-62-212	2	COUPE	
	62 310C	LOCK (R), GLASS HATCH	FB01-62-310D	1		
	62 350B	UNIT, OPENER-GLASS HATCH	FB01-62-350D	1		
	62 352	CABLE, OPENER	F867-56-930D	1	CONV.	
			FB01-56-880B	1		
	62 361	STRIKER, LOCK	F801-62-3618	2		
	62 496	SWITCH, LOCK CYLINDER	FB02-62-496A	1	W/ BURGLAR ALARM	
	62 605B	COVER, DAMPER STAY	FB01-62-615	2		
	62 610	STAY, DAMPER	88F1-62-620	2	W/O RR. WIPER	-7701
			8BF1-62-620B	2	W/O RR. WIPER	7701-
	62 610A	STAY (R), DAMPER	58F2-62-620	t	W/O RR. WIPER W/ 3RD BRAKE LIGHT	7701-
			88F2-62-620A	1	W/O RR. WIPER W/ 3RD BRAKE LIGHT	7701-
			8BF3-62-620	1	W/ RR. WIPER W/ 3rd brake light	-7701
			8BF3-62-620A	1	W/ RR. WIPER W/ 3rd Brake Light	7701-
			8BF4-62-620	1	W/ RR. WIPER W/O 3RD BRAKE LIGHT	-7701
			8BF4-62-620A	1	W/ RR. WIPER W/O 3RD BRAKE LIGHT	7701-
	62 625A	BOLT, BRACKET-STAY DAMPER	f801-62-625	2		
	62 626	PLUG, HOLE-LAMP & WIPER HARNESS	FB01-62-626	2		
	62 761B	WEATHERSTRIP, GLASS HATCH	FB01-62-761B	1		-7601
	1	<an></an>	fB01-62-761C	1		7601-
	62 865	COVER 'A' (R), FRAME-GLASS HATCH	FB01-62-865A	ין		
	62 866A	COVER 'B' (R), FRAME-GLASS HATCH	FB01-62-866B	1		
	62 867B	COVER, BRACKET-DAMPER STAY	FB01-62-867A	2		
	62 868	PLUG, HOLE-HATCH FRAME-UPPER	FB01-62-868	2		
	62 869	PLUG, HOLE-HATCH FRAME-LOWER	FB01-62-869	ון		

5901 FC33* -102044 5801 FC33* -113629 7601 FC33* -550168 7701 FC33* -550169



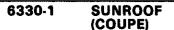
	SPECIFI	CATIONS	PART NO OF	PART NO OF STAY DAMPER						
D-0008	BEAR HIPER	CARGO BOOK	RIGHT SIDE	LEFT SIDE						
65-210(T) 65-210(B)	-	-	88F1-62-620 88F1-62-620A	88F1-62-620 88F1-62-6204	-7701 7701 -					
&-610(T) &-610(B)	-	×	8872-62-620 8872-62-620A	82F1-62-620 88F1-62-620A	-7701 7701 -					
63-610M (T) 63-610M (S)	×	-	88F4-62-620 88F4-62-620A	88F2-63-620 88F2-63-620A	-7701 7701 -					
62-6104 (D) 63-6104 (L)	×	×	88F3-62-620 88F3-62-620A	88F2-63-620 88F2-63-620A	-7707 7707-					

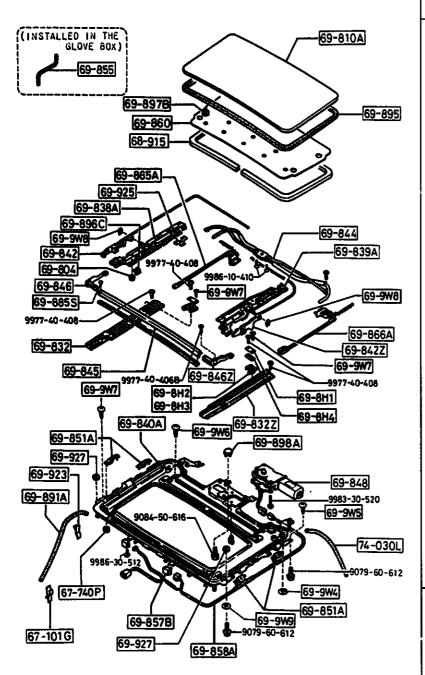
EM NO.	D-CODE	DESCRIPTION	FART NO.	QTY	MODEL/DESCRIPTION	REMARKS
	62 8A1	PLUG. HOLE-HATCH		-		REMARKS
	02 BAI	FRAME-LOWER	FB01-62-8A1A	2		
	62 911	WELT, SEAMING-GLASS HATCH-UPPER	FB01-62-911C	1		
	62 912	WELT (R), SEAMING-GLASS HATCH	FB01-62-912B	1		
	62 913	WELT, SEAMING-GLASS HATCH-LWR.	FB01-62-913C	1	W/O RR. WIPER	
			FB02-62-913B	1	W/ RR. WIPER	
	63 310A	LOCK (L), GLASS HATCH	FB01-63-310E	1		
	63 610A	STAY (L), DAMPER	6BF2-63-620	1	W/ WIPER HARNESS	-7701
			8BF2-63-620B	1	W/ WIPER HARNESS	7701-
	63 865	COVER 'A' (L), FRAME-GLASS HATCH	F801-63-865A	1		
	63 866	COVER 'B' (L), FRAME-GLASS HATCH	FB01-63-866B	1		
	63 912	WELT (I), SEAMING-GLASS HATCH	f801-63-912C	1	W/O RR. WIPER	
			FB02-63-9128	1	W/ RR. WIPER	
	67 051F	CLIP	FB01-67-051	1		
	76 448A	CUP	G030-76-448	2		
7701		-550169				



SECTION INDEX -- BODY

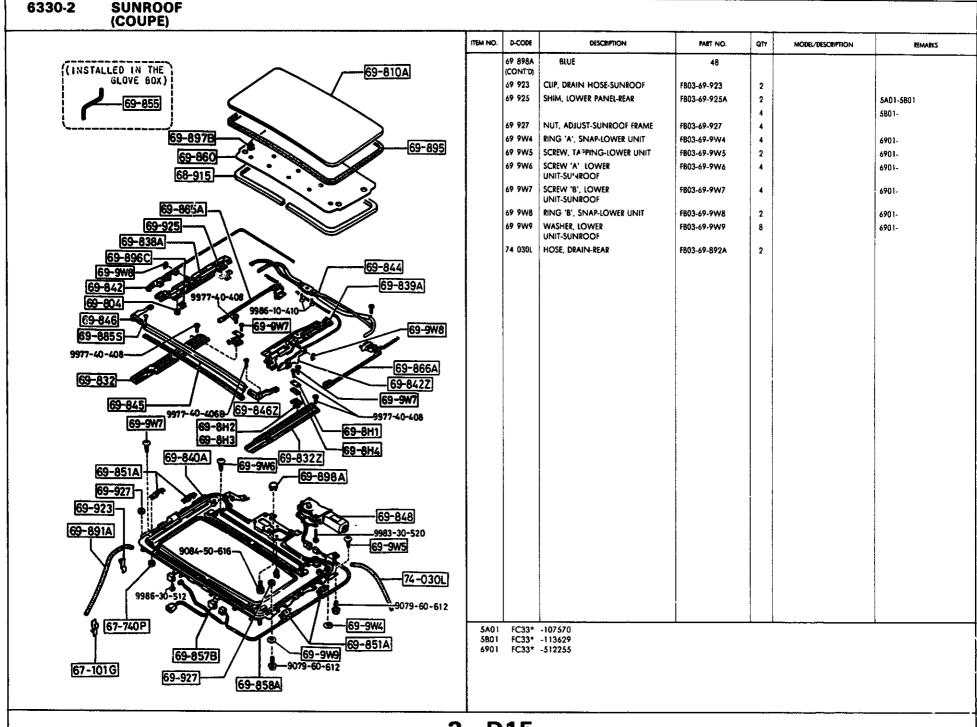
TOCKNOM STIMBAG	90 (7, MQ.	SECTION NAME	STAIRING IDCARON	99CT, NO.	SECTION NAME	STARTING LOCATION	SECT. NO.	SECTION NAME
2 - C 3	0900A	KEY SETS	2 - 1 6	5530	SPEEDOMETER CABLE	2 - C15	6330	SUNROOF
2 · £ 3	5000	FRONT BUMPER	2 - M 6	5540	METER COMPONENTS	2 - C13	0330	(COUPE)
2 - f 3	5005	RADIATOR GRILLE	2 - C 7	5540A	(COUPE) (W/O ANTI-LOCK BRAKE SYSTEM) METER COMPONENTS	2 - E15	6330A	SOFT TOP (CONVERTIBLE)
2 · G 3	1	REAR BUMPER			(COUPE) (ANTI-LOCK BRAKE SYSTEM)	2 - G15	6600B	SWITCHES & RELAYS (ENGINE)
2 · H 3	1 1	WINDOW MOULDINGS	2 - E 7	5540B	METER COMPONENTS (CONVERTIBLE)			(W/O TURBO)
2 · 13	5040A	BODY MOULDINGS	2 - F 7	5560	DASHBOARD & RELATED PARTS	2 - 115	6600BA	SWITCHES & RELAYS (ENGINE) (TURBO)
2 - J 3 2 - K 3	5060A 5100	SIDE PROTECTORS HEAD LAMPS	2 - 17	5570	CONSOLE	2 - M15	6610	DASHBOARD SWITCHES (MANUAL OPERATING)
2-13	5103	HEAD LAMP RETRACTORS	2 - K 7	5580	VENTILATOR	2 - N15	6611	COMBINATION SWITCH
1	5105	FRONT COMBINATION LAMPS	2 - C 8	5700A	FRONT SEATS			
2 - C 4	ł	REAR COMBINATION LAMPS	2 - C 9	5700AA	(COUPE) FRONT SEATS	2 - C16	6612	CLUSTER SWITCH
2 - E 4	5120	LICENSE LAMPS			(COUPE) (LEATHER)	2 - D16	6515	POWER WINDOW SWITCHES
2 - F 4	5125	INTERIOR LAMPS	2 - C10	5700AB	FRONT SEATS (CONVERTIBLE) (CLOTH)	2 - E16	6620	DOOR SWITCH
2 - G 4	5130	OVERHEAD CONSOLE (COUPE)	2 - F10	5700AC	FRONT SEATS	2 - F16	6630	RELAYS & CPU (BODY)
2 - H 4	5170	ORNAMENTS			(CONVERTIBLE) (LEATHER)	2 - G14	6635	HORNS
2-14	5180	COWL & EXTRACTOR GILLES	2 - J10	5750A	REAR SEATS {CLOTH}	2 - H16 :	6640	AUTO CRUISE CONTROL SYSTEM
2 - K 4	5230	HOOD	2 - C11	5750AA		2 - 110	6680	AUDIO SYSTEMS (RADIO & TAPE DECK)
2-14	5260	TRUNK LID (CONVERTIBLE)	2 - H11	5790A	(LEATHER) SEAT BELTS			
2 - M 4	5310	BODY PANELS (FRONT) (COUPE)	2 - J11	5800A	FRONT DOORS			
2 - N 4	5310A	BODY PANELS (FRONT) (CONVERTIBLE)			(COUFE)			
2 · C 5	5320	BODY PANELS (FENDER & WHEEL APRON) (COUPE)	2 - K11	5800AA	FRONT DOORS (CONVERTIBLE)			
2 - 0 5	5320B	BODY PANELS (FENDER & WHEEL APRON) (CONVERTIBLE)	2 - C12	5830A	FRONT DOOR MECHANISMS (COUPE)			
2 - E 5	5330	BODY PANELS (DASH & COWL PANEL)	2 - H12	5830AA	FRONT DOOR MECHANISMS (CONVERTIBLE)			
2 - F 5	5340A	BODY PANELS (SIDE) (COUPE)	2 - C13	5840A	FRONT DOOR TRIMS & RELATED PARTS (COUPE)			
2 - H 5	5340AA	BODY PANELS (SIDE) (CONVERTIBLE)	2 - K13	5840AB	FRONT DOOR TRIMS & RELATED PARTS (CONVERTIBLE)			
2 - K 5	5360A	BODY PANELS (ROOF)	2 - N13	6100	HEATER			
2 - 1.5	5370	(COUPE) BODY PANELS (FLOOR)	2 - C14	6110	HEATER UNIT COMPONENTS			
""	30,0	(COUPE)	2 - D14	6115	HEATER CONTROLS COMPONENTS			
2 · M 5	5370A	BODY PANELS (FLOOR) (CONVERTIBLE)	2 - E14	6120	HEATER BLOWER COMPONENTS			
2 - C 6	5390	FLOOR ATTACHMENTS	2 - F14	6130	AIR CONDITIONER (W/O AIR CONDITIONER)			
2 - E 6	5390A	FLOOR ATTACHMENTS	2 - G14	6132A	CONDENSER PACKAGE			
2 · G 6	5500	(CONVERTIBLE) DASHBOARD EQUIPMENTS	2 - 114	6142A	COMPRESSOR MOUNTING KIT, COMPRESSOR/CLUTCH ASSEMBLY & REPAIR PARTS			
1		(COUPE) (W/O ANTI-LOCK BRAKE SYSTEM)	2 - J14		EVAPORATOR PACKAGE			
2-16	5500A	DASHBOARD EQUIPMENTS (COUPE) (ANTI-LOCK BRAKE SYSTEM)	2 - K14	620ū	LIFT GATE			
2-16	5500B	DASHBOARD EQUIPMENTS	2 - L14	6230	LIFT GATE MECHANISMS (COUPE)			
2 · K 6	5520	(CONVERTIBLE)	2 - N14	6300A	WINDOW GLASSES			
2 · K 6	3520	METER HOOD						



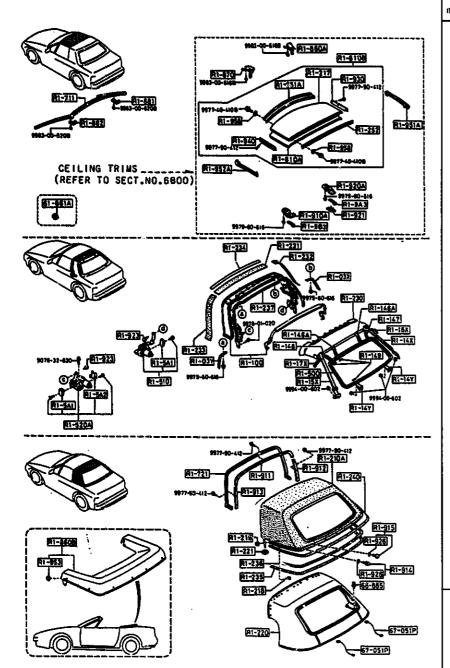


TEM NO.	D-CODE	DESCRIPTION	PART NO.	OU.	MODEL/DESCRIPTION	PEMARKS
	67 101G	CLIP, DRAIN HOSE-FRONT	FB01-67-101	4		-5903
			FB03-69-928	4		5903-
	67 740P	RELAY, SUNROOF	FB03-69-873	1		6901-
	68 915	WELT, SEAMING	FB03-69-915A	1		
		DARK GRAY	07			
		RED	10	İ		ļ
		BLUE	48			
	69 804	NUT, PANEL-SUNROOF	FB03-69-804	6		-6601
	69 810A	PANEL, SUNROOF	F803-69-810H	1 1		
	69 832	RAIL (R), GUIDE	FB03-69-832A	1 1		
	69 832Z	RAIL (L), GUIDE	FB03-69-833A	1		
	69 838A	PANEL (R), LOWER	F803-69-838C	1 1		
	69 839A	PANEL (L), LOWER	FB03-69-839C	1		
	69 840A	FRAME, SLIDING SUNROOF ROOF	FB03-69-831J	1		
	69 842	GUIDE (R), REAR	FB03-69-842A	1		
	69 842Z	GUIDE (L), REAR	FB03-69-843A	1		
	69 844	BRACKET, DRIVE UNIT	FB03-69-844A	i		
	69 845	DEFLECTOR	FB03-69-845	1		
	69 846	LINK (R), DEFLECTOR	FB03-69-846B	1		
	69 846Z	LINK (L), DEFLECTOR	FB03-69-847B	1		
	69 848	MOTOR, SUNROOF	FB03-69-848A	1		
	69 851A	BRACKET, SET-SUNROOF FRAME	FB03-69-849	4		
	69 855	HANDLE, SUNROOF	FB03-69-982	1		
	69 8578	RELAY, SUNROOF	FB03-69-857	1		-6901
			FB03-69-857A	1		6901-
	69 858A	HARNESS, SUNROOF	FB03-69-858	1		
	69 860	TRIM, SUNROOF	FB03-69-860C	1		
		DARK GRAY	07			
		RED	10			
		BLUE	48			
	69 865A	SHUTTING (R), SUNROOF	FB03-69-865	1		
	69 866A	SHUTTING (L), SLIDING ROOF	FB03-69-866	1		
	69 8855	CUP, DEFLECTOR LINK	FB03-69-885	2		
	69 891A	HOSE, DRAIN-SUNROOF FRONT	FB03-69-891A	2		
	69 895	WEATHERSTRIP, SUNROOF	FB03-69-895B	1		
	69 896C	SHIM, LOWER PANEL FRONT	FB03-69-896A	2		-5801
] ,			6		5801-
	69 897B	FASTENER, TRIM-SUNROOF	FB03-69-897	8		
	69 898A	COVER, MOTOR-SUNROOF	FB03-69-898	1		
		DARK GRAY	07			
	1	RED	10			1

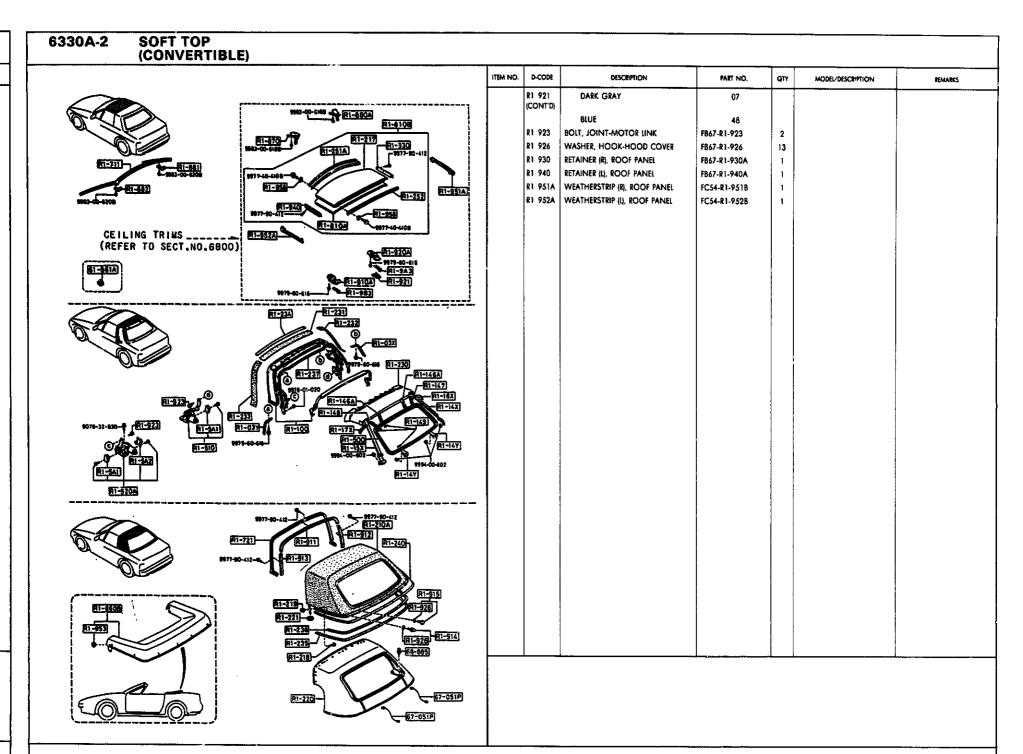
5903 FC33* -102271 5801 FC33* -113629 6601 FC33* -152302 6901 FC33* -512255







EM NO.	D-CODE	DESCRIPTION	PART NO.	QTY	MODEL/DESCRIPTION	REMARKS
	61 861A	GROMMET	SA94-61-861	2		
	68 885	FASTENER	UB54-68-885	17		
	Ì	BLACK	00			
		DARK GRAY	07			
		BLUE	48			
	RI OIY	BAR (FRT.), FORMING-SOFT TOP	F867-R1-01YC	1 1		
	RI 110A	BAR (RR.), FORMING-SOFT TOP	FB67-R1-110A	1		
	R1 210A	HOOD, OUTER SOFT TOP	FC23-R1-210	1		
	R1 217	CLOTH, ROOF PANEL	FB67-R1-217B	1		
	R1 218	BOLT, HOOD OUTER	FB67-R1-218	2		
	R1 219	NUT, HOOD OUTER	FB67-R1-219	2		
	Ri 220	CEILING, TOP-HOOD	FB67-R1-212A	1		
		DARK GRAY	07			
		BLUE	48			
	R1 230	INSULATOR, TOP CEILING	FB67-R1-213	1		
	R1 240	PLATE, SET-HOOD REAR	FB67-R1-214A	11		
	R1 500	FRAME, BACK WINDOW	FB67-R1-421A	11		
	R1 510	MOTOR (R), TOP	FB67-R1-510D	1		
	R1 520A	MOTOR (I), TOP	FB67-R1-520B	1		
	R1 711	WEATHERSTRIP, FRONT HEADER	FB67-R1-711A	1		
	R1 721	WEATHERSTRIP, HOMING BAR-FRONT	FB67-R1-721E	1		
	R1 810A	PANEL, ROOF-SOFT TOP	FB67-R1-810H	3		
	R1 860A	LOCK (R), TOP	FB67-R1-860D	3		
	R1 860B	BOOT, TOP	FB67-R1-960C	1		
	ļ	GRAY-RED	07			
		BLUE	48			
	R1 870	LOCK (L), TOP	F867-R1-870D	1		
	R1 981	STRIKER (R), LOCK-TOP	FB67-R1-881C	1		
	R1 882	STRIKER (L), LOCK-TOP	F867-R1-882C	1		
	R1 910A	LOCK (R), HINGE-TOP	FB67-R1-910C	1		
	1	DARK GRAY	07			
	l	BLUE	48			
	R1 911	RETAINER (C), FORMING BAR	F867-R1-911A	1		
	R1 912	RETAINER (R), FORMING BAR	F867-R1-912A	1		
	R1 913	RETAINER (L), FORMING BAR	F867-R1-913A	1		
	R1 914	HOOK 'A', HOOD	F867-R1-91YC	8		
	R1 915	HOOK 'B', HOOD	F867-R1-91ZC	5		
	R1 →20A	LOCK (L), HINGE-TOP	F867-R1-920C	1		
		DARK GRAY	07			
		BLUE	48	į į		
	R1 921	COVER, KNOB-HINGE	FB67-R1-921A	1		



FOR KICK DOWN SOLENOID

FB11-67-740

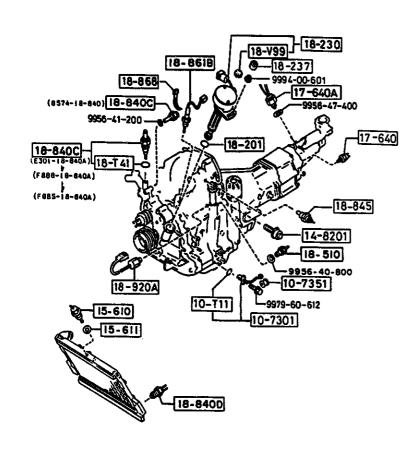
9994-00-600

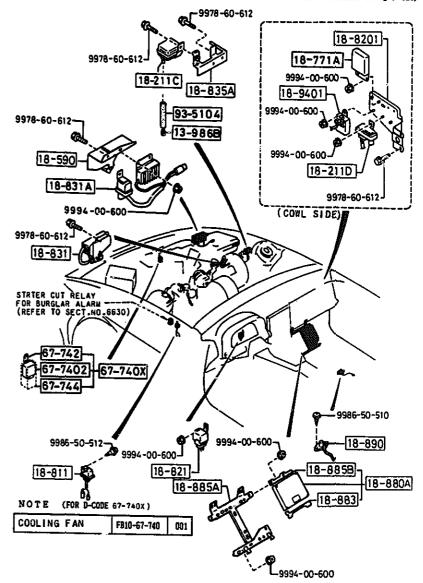
(W/O TURBO)	ITEM NO.	D-CODE	DESCRIPTION	PART NO.	QTY	MODEL/DESCRIPTION	#EMARKS
		10 7301	SENSOR, OIL LEVEL	N326-10-470	1		EMARKS
	:	10 7351	PROTECTOR	N231-10-735	'		
		10 T11	O-RING-OIL LEVEL SENSOR	N326-10-T11			
		13 945B	CONNECTOR	1700-13-945A		A/T	
		13 986B	ORIFICE	8931-13-986	;	D=0.5 BLACK	
		14 8201	GAUGE UNIT, OIL PRESSURE	N201-14-820	;	D-0.5 BLACK	
		15 610	SENSOR, WATER LEVEL	8553-15-610B	;		4400
		100.0	SENSOR, WATER LEVEL	N326-15-610	;		-6620 6620-
		15 611	GASKET	8553-15-611	;		8620-
		17 630	SWITCH	8130-17-640C	;	M/T	
		i	SWITCH, NEUTRAL	M502-17-640A	1	M/T	
		t I	SENSOR, BOOST	N327-18-211		NO 1	
		+ 1	SENSOR, BOOST	N326-18-211	1		
		1	SWITCH, BOOST	N320-18-211	i	A/T	
		18 230	SENSOR, CRANK ANGLE	N326-18-230	'	FV 1	
		18 237	CAP, CRANK ANGLE SENSOR	N326-18-237	;		
	ŀ	18 510	UNIT, HEAT GAUGE	8569-18-510A	'		
		18 590	BRACKET, RESISTOR	N320-18-835	'		
		18 630	SWITCH, WATER THERMO	E301-18-840A	;	A/T	
			UNIT, CONTROL	N327-18-780A	;	A/T	
		18 811	RELAY, MAIN	N326-18-811B	;	~'	
	j	18 8201	BRACKET, CONTROL UNIT	N326-18-945C	;		
		18 821	RELAY, CIRCUIT OPEN	N326-18-821A	;		
		18 831	RESISTOR	HE21-18-831	;		-7601
		18 83 1A	RESISTOR, SOLENOID-FUEL PUMP	N319-18-831	l i		-7601
SEE ILLUSTRATION/S AT FRAME 2 - G15			BRACKET	N319-18-835A	;	A/T	
		10 0337	BROCKET	N322-18-835A	;	M/T	
		18 8400	SENSOR, WATER TEMPERATURE	8574-18-840	l i	1417 1	
		1	SWITCH, WATER THERMO	FE85-18-840	1;		
		18 845	SENSOR, AIR TEMPERATURE	N326-18-845	;		
			SENSOR, OXYGEN	N326-18-861	l i		
			CONTROL UNIT, E.G.I.	N338-18-880R	'	CONV.	
			REFER TO SERV. BULL. NO.	, 1000-10-000K	'		
			049/88, CAT. 4 FOR MORE INFO.				
				N3Y6-18-881R	1	COUPE	-7601
				N327-18-881R	1	COUPE	7601-
		18 883	BRACKET, CONTROL UNIT	N326-18-883	1		
		18 885A	BRACKET, CONTROL UNIT	N326-18-885	1		-7204
				N326-18-885A	1		7204-
		1	BRACKET, CONTROL UNIT	HE21-18-885A	1		
		18 890	SWITCH, THERMO	N326-18-890A	1		
	6620	FC33* FC33*	-156850 -22082		<u> </u>		
	7601	FC33*	-550168				
	ş						

6600B-3	SWITCHES & RELAYS (ENGINE) (W/O TURBO)							
		ITEM NO.	D-CODE	DESCRIPTION	PART NO.	QTY	MODEL/DESCRIPTION	REMARKS
		•	18 9401	CONTROL UNIT	N326-18-94!	1	A/T	
			18 T41	O-RING-WATER THERMO SWITCH	E301-18-T41	1	A/T	
			18 V99	CAP, BLIND-CRANK ANGLE SENSOR	N326-18-V99	1		5C05-
			19 444	SWITCH, INHIBITOR	BU17-19-444A	1	A/T	
			19 446	O-RING	0338-19-446	1	A/T	
			19 821	SOLENOID, DOWN SHIFT	BU17-19-821	1	A/T	
			21 291	SWITCH, OIL PRESSURE	BU17-21-291A	1		
			21 292	O-RING	BU01-21-292	1	A/T	
				SOLENOID, OVER DRIVE	BU01-21-293A	1	A/T	
			21 294	O-RING	BU01-21-294	2	A/T	
			21 295	O-RING	BU01-21-295	2	A/T	
			,	SOLENOID, LOCK-UP CONTROL	BU17-21-296A	1	A/T	
			1	RELAY, N.C.	FB25-67-740	2	10A, A/T	
			İ	RELAY & COVER, NORMAL CLOSE	FB10-67-740	2	10A, A/T	
				RELAY & COVER, NORMAL OPEN	FB11-67-740	1	30A, A/T	
			t .	BRACKET, RELAY	FB10-67-742	3	A/T	
			i	BOOT, RELAY-WATER PROOF	F810-67-744	3	A/T	
			93 5104	HOSE	9935-10-4999	1		
			99 560	GASKET	9956-41-200	1		
	SEE ILLUSTRATION/S AT FRAME 2 - G15	SC0S	FC33* -	119333				
								· · · · · · · · · · · · · · · · · · ·
<u> </u>		2 - I	15					

(THIS ILLUSTRATION CONSISTS OF 2 PAGES)

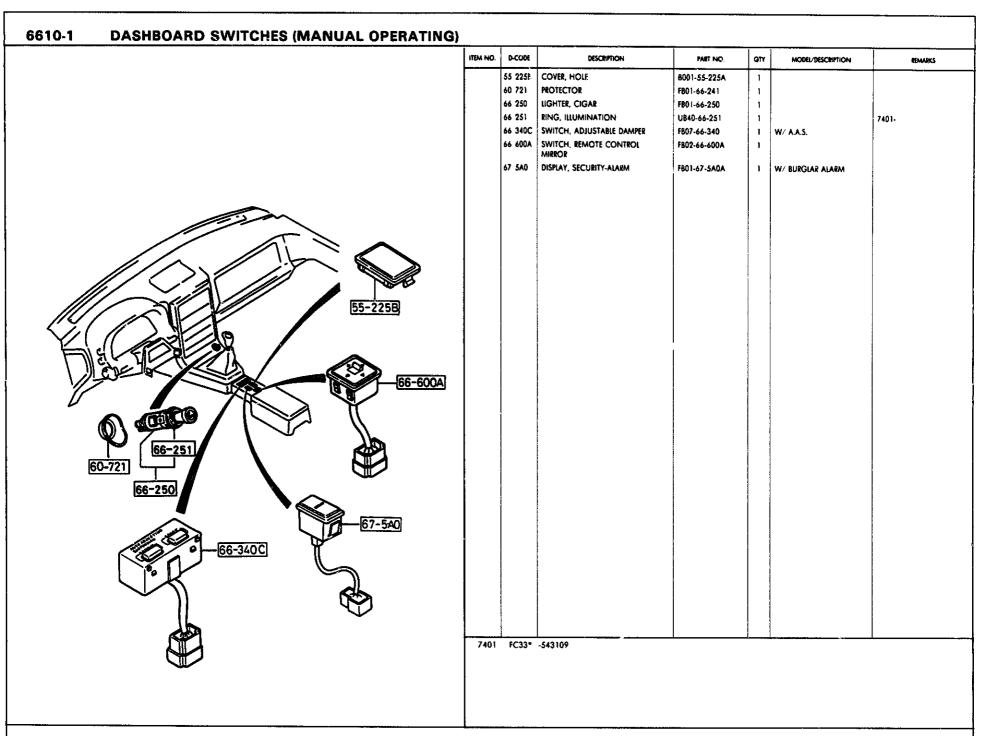






SWITCHES & RELAYS (ENGINE) (TURBO)							
	ITEM NO.	D-CODE	DESCRIPTION	PART NO.	QTY	MODEL/DESCRIPTION	REMARKS
		10 7301	SENSOR, OIL LEVEL	N326-10-470	1		
		10 7351	PROTECTOR	N231-10-735	1		
		10 T11	O-RING-OIL LEVEL SENSOR	N326-10-T11	l 1		
		13 986B	ORIFICE	8931-13-986	1	D=0.5 BLACK	
		14 8201	GAUGE UNIT, OIL PRESSURE	N201-14-820	1		
		15 610	SENSOR, WATER LEVEL	8553-15-610B	1		-6620
			•	N326-15-610	1		6620-
		15 611	GASKET	8553-15-611	١,		
		17 640	SWITCH, BACK-UP LAMP	1281-17-640			
		1	SWITCH, NEUTRAL	M502-17-640C	;		
			SENSOR, BOOST	N318-18-211	;		
			SENSOR, BOOST	N326-18-211	l i		
			SENSOR, CRANK ANGLE	N326-18-230	1		
		18 237	CAP, CRANK ANGLE SENSOR	N326-18-237			
		18 510	UNIT, HEAT GAUGE	8569-18-510A	;		
			BRACKET, RESISTOR	N320-18-835	'		
	1		SWITCH, WATER THERMO	F888-18-840A	;		
				N318-18-771A	;		}
		18 811	RELAY, MAIN	N326-18-811B			
			BRACKET, CONTROL UNIT	N326-18-945C			
		18 821	RELAY, CIRCUIT OPEN		1		
		18 831	RESISTOR	N326-18-821A	!		7.00
				HE21-18-831	1		-7601
		18 831A 18 835A	RESISTOR, SOLENOID-FUEL PUMP	N319-18-831	1		
			BRACKET	N322-18-835A	1		
SEE ILLUSTRATION/S AT FRAME 2 - J15			SENSOR, WATER TEMPERATURE	8574-18-840	1		
			SWITCH, WATER THERMO	FE85-18-840	1		
			SENSOR, AIR TEMPERATURE	N326-18-845	1		
		18 8618	SENSOR, OXYGEN	N326-18-861	1		4501
		18 868	BAND, CORD-OXYGEN SENSOR	N318-18-868	2		-6501
					1		6501-
		18 880A		N332-18-881R	1	REBUILT	-7601
			REFER TO SERV. BULL. NO. 049/88, CAT. 4 FOR MORE INFO.				
				N333-18-881R	1	REBUILT	7601-
		18 883	BRACKET, CONTROL UNIT	N326-18-883	1		
	j	18 885A	BRACKET, CONTROL UNIT	N326-18-885	1		-7204
				N326-18-885A	1		7204-
		18 885B	BRACKET, CONTROL UNIT	HE21-18-885A	1		
		18 890	SWITCH, THERMO	N326-18-890A	1		
			SENSOR, KNOCK	N318-18-921	1		
		į.	CONTROL UNIT	N326-18-941	1	P. Control of the Con	
	6620 7204	FC33* FC33* FC33* FC33*	-156850 -533083			Jan ann	
 	2 - K						

6600BA-3 SWITCHES & RELAYS (ENGINE) (TURBO)							7
	ITEM NO.	D-CODE	DESCRIPTION	PART NO.	QTY	MODEL/DESCRIPTION	REMARKS
		18 T41	O-RING-WATER THERMO SWITCH	E301-18-T41	1		
		18 V99	CAP, BUND-CRANK ANGLE SENSOR	N326-18-V99	1		
			RELAY, N.C.	FB25-67-740	ı	10A	
		67 740X	RELAY & COVER, NORMAL CLOSE	FB10-67-740	1	10A	
			<c></c>	FB25-67-740	1	10A, REQUIRES BRACKET - FB10-67-742 & BOOT - FB10-67-744	
		67 742	BRACKET, RELAY	FB10-67-742	1		
			BOOT, RELAY-WATER PROOF	FB10-67-744	1		
		93 5104 99 560		9935-10-4999	!		
		77 560	GASKEI	9956-41-200	1		
SEE ILLUSTRATION/S AT FRAME 2 · J15						İ	
				ļ			
		:					
		:					
						<u></u>	
	2 - L	15					



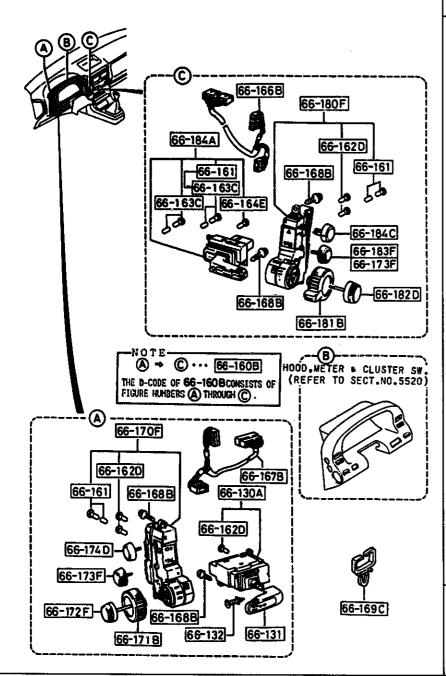
6611.1 COMBINATION SWITCH	···········				-	, - 41. .	
66-120 66-120 60-253 60-252	ITEM NO.	D-CODE 60 252 60 253 60 267 66 119 66 120	SPRING CAM, CANCEL CONTACT, HORN WASHER, COMTACT SPRING SENSOR, TURN CANCEL	FART NO. F801-66-117 F801-66-126 F801-66-119 F801-66-120 F807-66-120	QTY 1	W/O P/S W/O A.A.S. W/ P/S	REMARKS
	2 - N	115					

SECTION INDEX -- BODY

SMING	98CT. NO.	SCHON HANG	STATIONS	SECT. NO.	SECTION NAME	STAITING	98CT. N/O.	SECTION NAME
2 - C 3	0900A	KEY SETS	2-L6	5530	SPEEDOMETER CABLE	ECCATION 2 - C15	6330	SUNROOF
1	5000	FRONT BUMPER	2 - M 6	5540	METER COMPONENTS	2.013	3330	(COUPE)
2 - F 3	5005	RADIATOR GRILLE		·	(COUPE) (W/O ANTI-LOCK BRAKE SYSTEM)	2 - E15	6330A	SOFT TOP (CONVERTIBLE)
2-G3	5010A	REAR BUMPER	2 - C 7	5540A	METER COMPONENTS (COUPE) (ANTI-LOCK BRAKE SYSTEM)	2 - G15	6600B	SWITCHES & RELAYS (ENGINE)
2 - H 3	5030A	WINDOW MOULDINGS	2 - E 7	5540B	METER COMPONENTS			(W/O TURBO)
2-13	5040A	BODY MOULDINGS			(CONVERTIBLE)	2 - J15	6600BA	SWITCHES & RELAYS (ENGINE) (TURBO)
2-13	5060A	SIDE PROTECTORS	2 - F 7 2 - I 7	5560 5570	DASHBOARD & RELATED PARTS CONSOLE	2 - M15	6610	DASHBOARD SWITCHES [MANUAL OPERATING]
2 - K 3	5100	HEAD LAMPS	2-K7	5580	VENTILATOR	2 - N15	6611	COMBINATION SWITCH
2-13	5103	HEAD LAMP RETRACTORS	2 · C 8	5700A	FRONT SEATS			
2 - M 3	5105	FRONT COMBINATION LAMPS		37 GON	(COUPE)	2 - C16	6612	CLUSTER SWITCH
2 - C 4	5110A	REAR COMBINATION LAMPS	2 - C 9	5700AA	FRONT SEATS (COUPE) (LEATHER)	2 - D16	6615	POWER WINDOW SWITCHES
2 · E 4	5120	LICENSE LAMPS	2 - C10	5700AB	FRONT SEATS	2 - E16	6620	DOOR SWITCH
2-F4	5125	INTERIOR LAMPS		0.00	(CONVERTIBLE) (CLOTH)	2 - F16	6630	RELAYS & CPU (BODY)
2 - G 4	5130	OVERHEAD CONSOLE (COUPE)	2 - F10	5700AC	FRONT SEATS (CONVERTIBLE) (LEATHER)	2 - G16	6635	HORNS
2-H4		ORNAMENTS	2 - J10	5750A	REAR SEATS	2 - H16	6640	AUTO CRUISE CONTROL SYSTEM
2-14	5180	COWL & EXTRACTOR GILLES			{CLOTH}	2 - 116	6680	AUDIO SYSTEMS (RADIO & TAPE DECK)
2 - K 4	5230	HOOD	2 - C11	5750AA	REAR SEATS (LEATHER)			-
2-14	5260	TRUNK LID (CONVERTIBLE)	2 - H11	5790A	SEAT BELTS			
	5310	BODY PANELS (FRONT) (COUPE)	2 - J)1	5800A	FRONT DOORS			
2 - N 4	5310A	BODY PANELS (FRONT) (CONVERTIBLE)			(COUPE)			
2 - C 5	5320	BODY PANELS (FENDER & WHEEL APRON)	2 - K11	5800AA	(CONVERTIBLE)			
2 - D 5	5320B	BODY PANELS (FENDER & WHEEL APRON)	2 - C12	5830A	FRONT DOOR MECHANISMS (COUPE)			
2 - E 5	5330	BODY PANELS (DASH & COWL PANEL)	2 - H12	5830AA	FRONT DOOR MECHANISMS (CONVERTIBLE)			
2 - F 5	5340A	BODY PANELS (SIDE) (COUPE)	2 - C13	5840A	FRONT DOOR TRIMS & RELATED PARTS (COUPE)			
2-H5	5340AA	BODY PANELS (SIDE) (CONVERTIBLE)	2 - K13	5840AB	FRONT DOOR TRIMS & RELATED PARTS (CONVERTIBLE)			
2 - K 5	5360A	BODY PANELS (ROOF)	2 - N13	6100	HEATER			
2-15	5370	(COUPE) BODY PANELS (FLOCR)	2 - C14	6110	HEATER UNIT COMPONENTS			
		(COUPE)	2 - D14	6115	HEATER CONTROLS COMPONENTS			
2 - M 5	5370A	BODY PANELS (FLOOR) (CONVERTIBLE)	2 - E14	6120	HEATER BLOWER COMPONENTS			
2 - C 6	5390	FLOOR ATTACHMENTS	2 - F14	6130	AIR CONDITIONER (W/O AIR CONDITIONER)			
2 - E 6	5390A	FLOOR ATTACHMENTS	2 - G14	6132A	CONDENSER PACKAGE			
2 - G 6		(CONVERTIBLE) DASHBOARD EQUIPMENTS	2 - 114	6142A	COMPRESSOR MOUNTING KIT, COMPRESSOR/CLUTCH ASSEMBLY & REPAIR PARTS			
		(COUPE) (W/O ANTI-LOCK BRAKE SYSTEM)	2 - J14		EVAPORATOR PACKAGE		,	
2-16	5500A	DASHBOARD EQUIPMENTS (COUPE) (ANTI-LOCK BRAKE SYSTEM)	2 - K14	6200	LIFT GATE		i	
2-16	5500B	DASHBOARD EQUIPMENTS	2 - 114	6230	LIFT GATE MECHANISMS (COUPE)			
		(CONVERTIBLE)	2 - N14	6300A	WINDOW GLASSES			
2 - K 6	5520	METER HOOD						

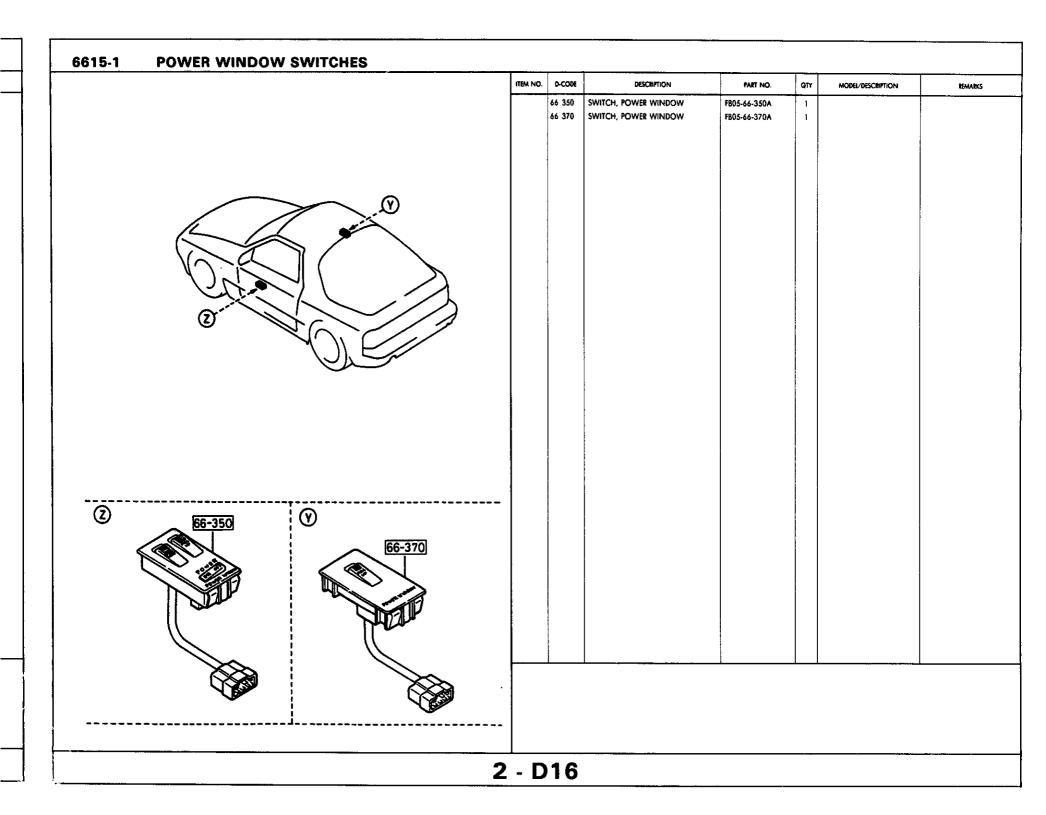
2 - B16

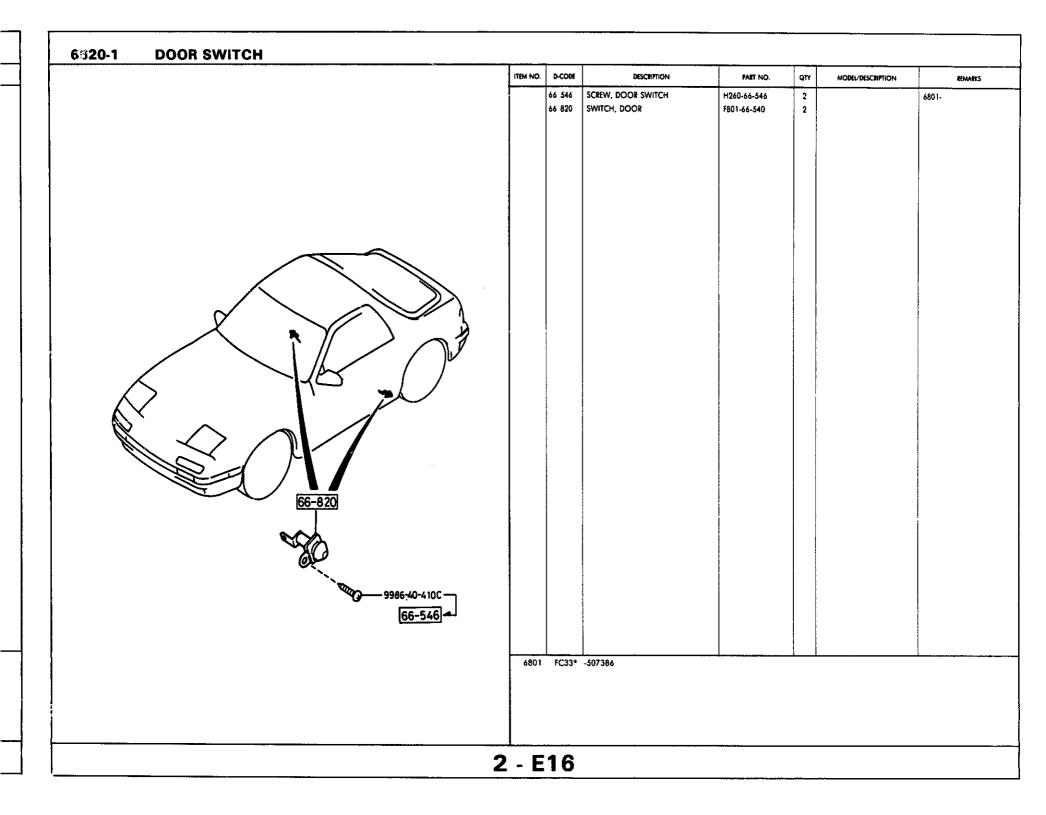


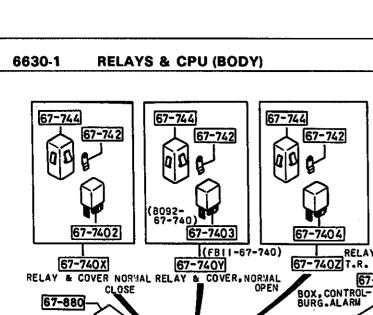


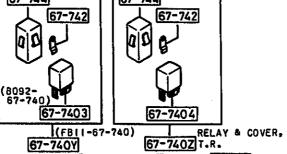
ITEM NO.	D-CODE	DESCRIPTION	FAET NO.	QTY	MODEL/DESCRIPTION	REMARKS
	66 130A	SWITCH, TURN-CLUSTER	FB01-66-130	1		
	66 131	KNOB, TURN-CLUSTER SWITCH	FB01-66-131	1		
,	66 132	SCREW & WASHER, TURN KNOB	FBO1-66-132	1		
	66 160B	SWITCH, CLUSTER	FB67-66-160B	1	CONV.	
			FB01-66-160F	1	SPORT PKG., SE	
			FB07-66-160F	1	GXL, TURBO	
	66 161	BULB 'A', CLUSTER SWITCH	FB01-66-161	3		-5B01
				2		5B01-
	66 162D	BULB 'B', CLUSTER SWITCH	FB01-66-162	4	CONV.	
				5	COUPE	
	66 163C	BULB 'C', CLUSTER SWITCH	FB01-66-163	1	W/ RR. WIPER & A.C.C.	-5BO1
				2	W/ RR. WIPER & A.C.C.	5801-
	66 164E	BULB 'D', CLUSTER SWITCH	FB01-66-164	1	W/ RR. WIPER & A.C.C.	
	66 166B	HARNESS, WIPER-CLUSTER SWITCH	FB01-66-166	1		
	66 167B	HARNESS, LIGHT-CLUSTER SWITCH	FB01-66-167	1		
	66 16BB	SCREW, CLUSTER SWITCH	FB01-66-168	8		
	66 169C	CLIP, CORD-CLUSTER SWITCH	FB01-66-169	1		5C01-
	66 170F	SWITCH, LIGHT-CLUSTER SWITCH	F801-66-170	1		
Ì	66 1718	KNOB, LIGHT-CLUSTER SWITCH	FB01-66-171	1		i
	66 172F	KNOB, PANEL LIGHT-CLUSTER	FB01-66-172	1		
	66 173F	KNOB, SMALL-CLUSTER SWITCH	FB01-66-173	2		
	66 174D	KNOB, REAR DEFFOGER-CLUSTER	FB01-66-174	1		Ì
	66 180F	SWITCH, WIPER-CLUSTER SWITCH	FB01-66-180	1	W/O RR. WIPER	
			İ		W/O A.C.C.	
			FBO7-66-180	1	W/ RR, WIPER W/ A.C.C.	
			F867-66-180	1	CONV.	
	66 1818	KNOB, WIPER-CLUSTER SWITCH	F801-66-181	1		
	66 182D	KNOB, WASHER-CLUSTER SWITCH	FB01-66-182	1		
	66 183F	KNOB, DUMMY-CLUSTER SWITCH	FB01-66-183	1	W/O RR. WIPER	
					W/O A.C.C.	
	66 184A	SWITCH, CRUISE-CLUSTER	F807-66-34X	1	W/ RR. WIPER W/ A.C.C.	
	66 184C	KNOB, HAZARD-CLUSTER SWITCH	F801-66-184	1		

5B01 FC33* -113629 5C01 FC33* -118628



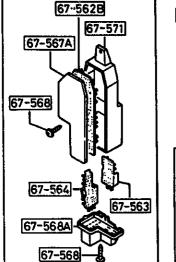








CONNECTOR, SHORT



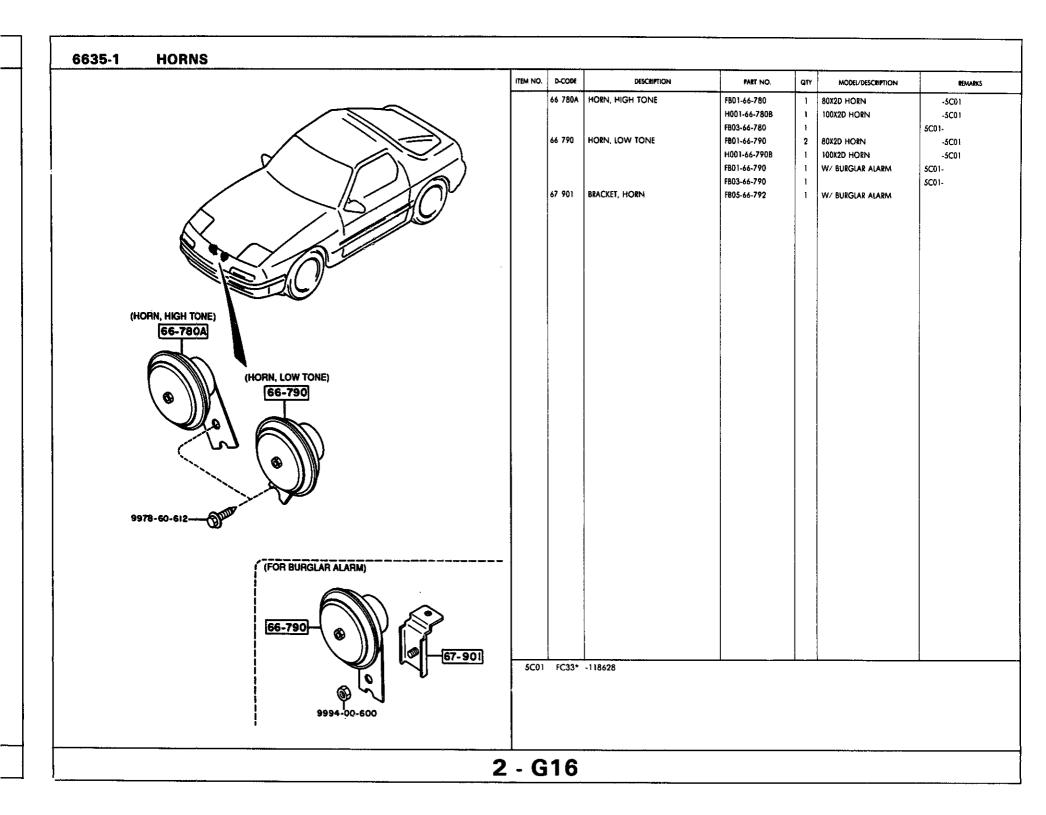
67-830		
RELAY &	COVER, NORMAL	DPEN
67-7	740Y (FB05-67-740)	67-770 CONT.BOX.ADJ. DUMPER
(GE 7	0-67-740) 67-7403	DUMPER
67-742	_66	

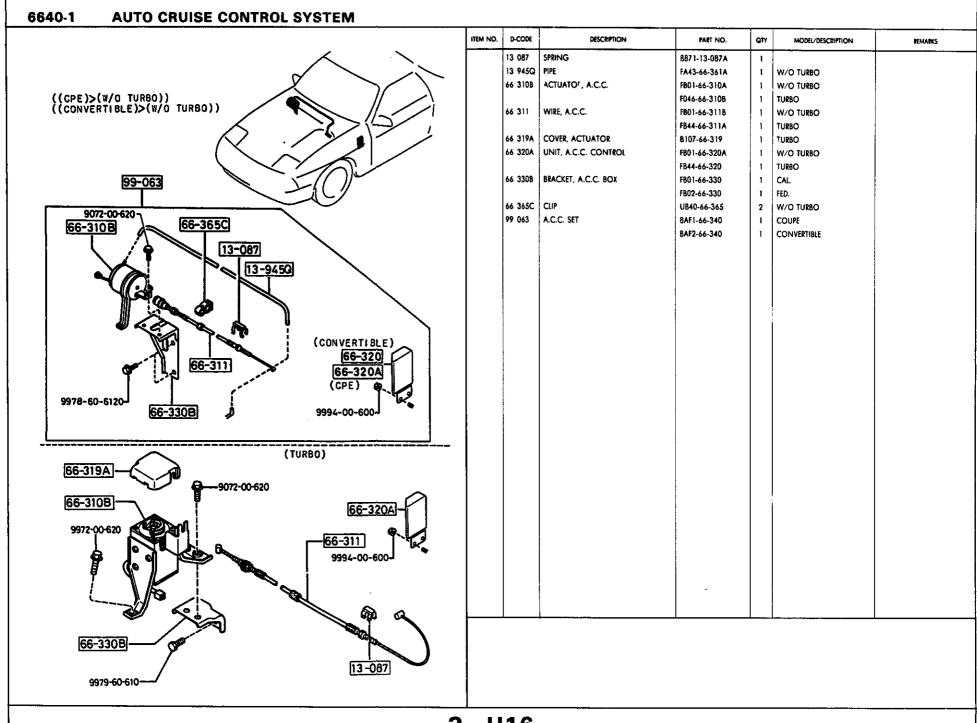
67-744A

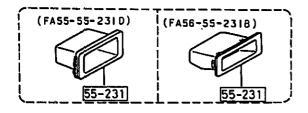
67-790

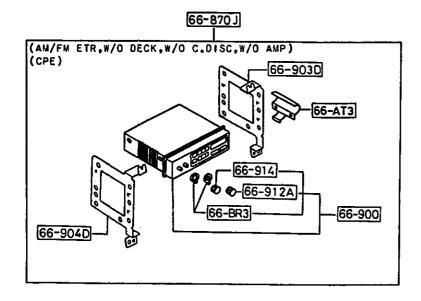
			,		,	
ITEM NO.	D-CODE	DESCRIPTION	PART NO.	QTY	MODEL/DESCRIPTION	PEMARKS
	67 560B	UNIT, CPU	FB01-67-560	1	W/O KEY ILLUM.	
			F805-67-560	1	W/ KEY ILLUM.	
	67 5628	PLATE, MAIN-CPU	FB01-67-562	1	W/O KEY ILLUM.	
			F805-67-562	1	W/ KEY ILLUM.	
	67 563	PLATE, LAMP CHECK-CPU	F801-67-563	1		
	67 564	PLATE, FLASHER-CPU	FB01-67-564	1		
		REFER TO SERV. BULL. NO. 021/86, CAT. 15, FOR MORE INFO.				
	67 567A	COVER, MAIN-CPU	FB01-67-567	1		
	67 568	SCREW, TAPPING	FB01-67-569	2		
	67 568A	COVER, SUB-CPU	/ER, SUB-CPU F801-67-568 1			
	67 571	CASE, CONTROL UNIT	FB01-67-566	1		
	67 7402	RELAY, N.C.	FB25-67-740	1	10A	
			•		W/ BURGLAR ALARM	
	67 7403	RELAY, N.O.	BO92-67-740	1		
			GE70-67-740	1	30A	
	67 7404	RELAY, TRANSFER	FB02-67-740	1	20A	
	67 740X	RELAY & COVER, NORMALLY CLOSE	FB10-67-740	1	W/ BURGLAR ALARM	
	67 740Y	RELAY & COVER, NORMALLY OPEN	FB05-67-740	1	30A	
			FB11-67-740	1	30A	1
	67 740Z	RELAY & COVER	FB12-67-740	1	20A	
	67 741	CONNECTOR, SHORT	WB22-67-741	1	W/O BURGLAR ALARM	
	67 742	BRACKET, RELAY	FB10-67-742	3	W/ BURGLAR ALARM	
	67 742A	BRACKET, RELAY	FB05-67-742	1		
	67 744	BOOT, RELAY-WATER PROOF	FB10-67-744	3	W/ BURGLAR ALARM	
	67 744A	BAND, RELAY-SOUND PREVENT	FB05-67-744	1		
	67 770	BOX, CONTROL	FB07-67-770A	1	W/ A.A.S.	
	67 790	BOX, CONTROL-BURGLAR ALARM	FB01-67-790C	1		-7701
			FB67-67-790A	1		7701-
	67 830	UNIT, DOOR LOCK & TIMER	FB01-67-830	1		7701-
			1			
		1	1			
			1			
				-		
			1			
	İ			1		
7701	5633+	650140	1	ļ	L.	

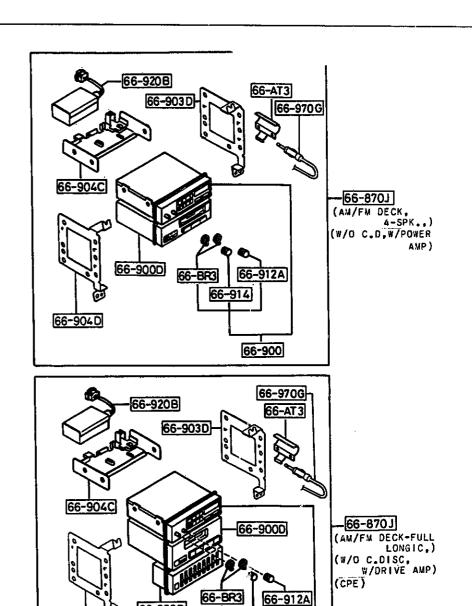
7701 FC33* -550169





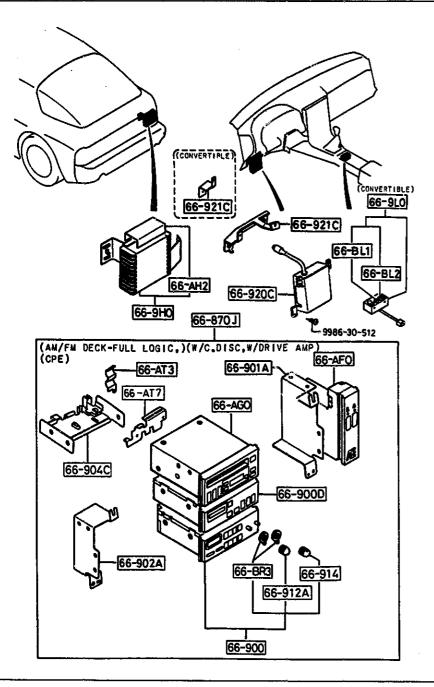


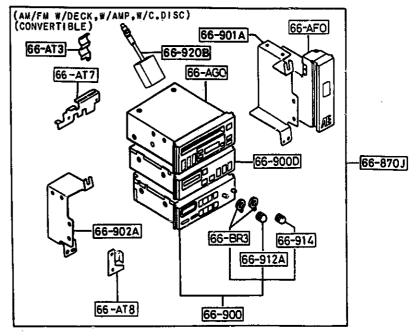


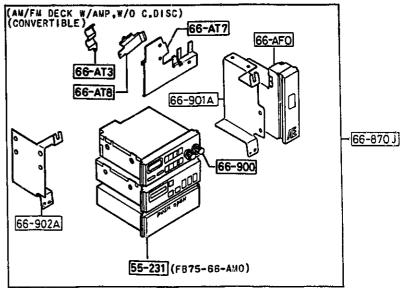


66-900

66-904D







			55 231 55 991 66 8701 66 878 66 900	ORNAMENT, STEREO BLACK BLACK ORNAMENT, TUNER BLACK AUDIO SET	FA56-55-231B 00 FB75-56-AM0 FA55-55-231D 00 FA60-55-231A 00 0000-81-9105	1	W/ CASS. W/O C.D. COUPE W/O C.D. CONV. W/O CASS. COUPE	
			66 870) 66 878	BLACK ORNAMENT, TUNER BLACK AUDIO SET	FB75-56-AM0 FA55-55-231D U0 FA60-55-231A 00	1	W/O C.D. CONV. W/O CASS.	
			66 870) 66 878	BLACK ORNAMENT, TUNER BLACK AUDIO SET	FB75-56-AM0 FA55-55-231D U0 FA60-55-231A 00	1	CONV. W/O CASS.	
			66 870) 66 878	ORNAMENT, TUNER BIACK AUDIO SET	00 FA60-55-231A 00	1		
			66 870) 66 878	ORNAMENT, TUNER BIACK AUDIO SET	FA60-55-231A 00	1		
			66 870) 66 878	BLACK AUDIO SET	00	1		
			66 878	AUDIO SET	l		1	
			66 878		10000 91 9100			
			I			1		
			ו שעל סם	BRACKET, AUDIO	FB05-66-870	1		
				TUNER	0000-81-9036	1	W/O CASS.	
					0000-81-9105	,	W/ CASS. W/O C.D. W/ C.D.	
		(66 900D	DECK, TAPE-CASSETTE	0000-81-805B	1	W/O C.D. STD, SPT, SE, UX	
					0000-81-8052	1	W/O C.D. GXL TURBO	
					0000-81-6110		W/ C.D. GXL, TURBO, CONV.	
				BRACKET (R), TUNER	0000-81-5101-KT	1		
		l i	i	BRACKET (L), TUNER	0000-81-5101-KT	1		
			66 903D	BRACKET (R), REAR-AUDIO	FB03-66-902	1	W/O C.D.	
sée illi	USTRATION/S AT FRAME 2 - I16				0000-81-9035-KT	1		
		i 1		BRACKET, LOW	0000-81-9035-KT	1		
				BRACKET (L), REAR-AUDIO	0000-81-9035-KT	1	W/O C.D.	
			DO 712A	KNOB, TONE-TUNER	0000-81-9035-KB 0000-81-5101-KB	1	W/O C.D.	
			66 914	KNOB, VOLUME-TUNER	0000-81-9035-KB	i	W/ C.D. W/O C.D.	
			007.14	KINOD, VOLUMENTONEK	0000-81-5101-KB	1	W/ C.D.	
			66 920B	AMPLIFIER, POWER-AUDIO	0000-81-580T	,	117 C.D.	
			AMP, AE SYSTEM-AUDIO	0000-81-4103	i	W/ C.D.		
			EQUALIZER, GRAPHIC	0000-81-5792	1	W/ C.D.		
			REFER TO ACC. BULL. NO. XS-3 FOR EXTENSION DIN CORD INFO.					
		 ,	66 921C	BRACKET, AMP-AE SYSTEM	FB76-66-921	1	CONV.	
					FB11-66-921A	i	W/ C.D. COUPE	
			!	CORD, SHORT	FB03-66-A40	1	W/ CASS. W/O C.D.	
		ļ <u>'</u>	66 9H0	HIDEAWAY, C.D.	0000-81-8102	1		

	ITEM NO.	D-CODE	DESCRIPTION	PART NO.	QTY	MODEL/DESCRIPTION	REMAR
		66 9 L0	CONTROL, REMOTE-AUDIO	F055-66-9L0A	1	CONV.	
		66 AFO	CONTROLLER, AE SYSTEM-DISC	0000-81-2101	1	W/ C.D.	
		66 AG0	PLAYER, COMPACT DISC	0000-81-6102	;		
		66 AH2	COVER, HIDEAWAY-C.D.	F811-66-AH2	1;		-6801
		66 AT3	BRACKET (R), ANTENNA	FB03-66-AT3		W/O C.D.	
				FB11-66-AT3	1	W/ C.D.	
		66 AT7	SHACKET (RR.), AUDIO	0000-81-5101-KT	1		
	ŀ	66 AT8	BRACKET NO. 2, LWRAUDIO	FB11-66-AT8	1	CONV. W/ C.D.	
		66 BL1	KNOB, VOL-REMOTE CONTROL	F055-66-9L)	1	CONV. W/ C.D.	
		66 BL2	SPRING, REMOTE CONTAUDIO	F055-66-BL2	1		
		66 BR3	KNOB, BALANCE-TUNER	0000-81-9035-KB	2		
			REFER TO ACC. BUIL. NO. XS-1 FOR MORE AUDIO SYSTEM INFO.				
SEE ILLUSTRATION/S AT FRAME 2 - 116	ŀ						
		-					
						-	
	1001	EC224	507294				
	6801	FC33*	-20/ 308				